

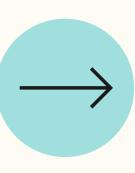
SaaS Tool For Real-Time Website Speed Monitoring and Optimisation



Confidential and Proprietary. © Auditzy™ Technologies Pvt Ltd. All Rights Reserved

What is Auditzy?

Auditzy is a Mumbai based SaaS startup that helps brands monitor and optimise their website speed, and performance in real-time for all website visitors as per their devices, network speed, location, RAM, OS, Browser etc.





500 Mn+

Page Views data Processed with Auditzy RUM

50k+

Speed Test Processed With Auditzy Synthetic

1500 +

Professionals Trust Auditzy

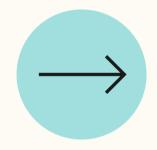
600+

Brands are using Auditzy for web-perf needs



We have collaborated with over 100 global brands, including some of the largest and most complex websites. Through these collaborations, we have identified six major challenges these websites face:

- Delayed Google Core Web Vitals Data
- Performance Tracking Limitations
- Manual Process for extracting CWV data in Bulk from PSI
- Identifying Performance Bottlenecks (As per real-users data)
- Website Performance Budgeting & Alerting
- Effective optimisation of Website Speed & Performance





Challenge 1: Delayed Google Core Web Vitals Data

The 28-day delay in Google Core Web Vitals data means that the real-world impact of any code changes will not be immediately visible. This delay hampers the ability to quickly understand and respond to the effects of updates on load time, visual stability, and interactivity, especially for newly created URLs.

Solution: Auditzy RUM

Auditzy RUM delivers instant insights into Core Web Vitals data for all website pages and visitors, tailored by users' devices, network speeds, locations, RAM, operating systems, and browsers.



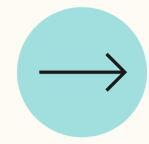
Challenge 2: Performance Tracking Limitations

With the delayed availability of Core Web Vitals data, tracking the performance of newly created URLs becomes challenging. This delay restricts the ability to promptly address issues and optimize performance based on actual user experience.

Solution: Auditzy RUM + Auditzy Synthetic

With Auditzy, you can monitor the performance of your newly created URLs through:

- Auditzy RUM: Provides instant real-world insights with real user monitoring.
- Auditzy Synthetic: Offers lab-based performance monitoring across test profiles that simulate real-world user personas.





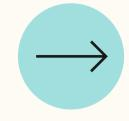
Challenge 3: Manual Process!

Monitoring Core Web Vitals across thousands of pages using PageSpeed Insights (PSI) or its APIs can be a resource-intensive and time-consuming process. The extensive engineering efforts required for such large-scale tracking are often unnecessary and inefficient, diverting resources from other critical tasks.

Solution: Auditzy RUM + Auditzy Bulk CWV Test

With Auditzy, you can automate the entire data-collection process:

- Auditzy RUM: Simply add a small script to your GTM/Head, and watch the data flow into the dashboard.
- Auditzy Bulk CWV Test: Automatically extract Core Web Vitals data from CrUX (Chrome User Experience) datasets, including 6 months of CWV history across thousands of URLs, and visualize it all in our dashboard.



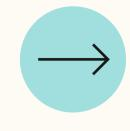


Challenge 4: Identifying Performance Bottlenecks

Pinpointing the exact performance bottlenecks that affect real users while they are browsing the website is challenging. These bottlenecks may vary based on different user interactions and environments, making it difficult to isolate and address specific issues promptly.

Solution: Auditzy RUM + Auditzy Synthetic

- Auditzy RUM: Provides in-depth analysis of user interactions and performance metrics, accurately identifying elements that impact LCP, INP, CLS, and other key metrics.
- Auditzy Synthetic: Simulates near-real-world user experiences by testing URLs against lab test profiles that can be created from over 40 devices, 10 networks, and 10 global server locations.



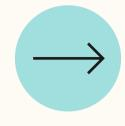


Challenge 5: Performance Budgeting & Alerting

Defining and maintaining performance budgets across numerous URLs is complex and timeconsuming. Setting appropriate performance thresholds and ensuring they are met across all pages can be a cumbersome process, often requiring continuous monitoring and adjustments.

Solution: Auditzy Synthetic Performance Budgeting

• Auditzy Synthetic: You can define your rule-engine to get instant notifications when website performance goes below your defined threshold across all the URLs of your Domain.





Challenge 6: Effective optimisation of Performance

Many brands struggles to optimise the performance of the website because most of the reports that their team members are looking into is a "Lab Data", which give a URL scores like 90/100 or A/A+ etc.

Lab data is a very small subset of real-user experience data, and hence even if you are able to reach 90, it does not guarantee that Core Web Vitals will be passed!

Solution: Auditzy Web Perf Consultancy

We will assist your developers/PMs in creating a scalable web-performance plan, and also provide our experts insights as per your website RUM and Synthetic data. If needs, we can also engage in direct coding!



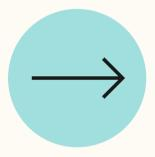
Overview: Auditzy RUM Dashboard

See data on multiple Parameters like Browser, Network Speed etc

		Speed GPT! 🚀 Try Now →
응 Overview		
🔟 Real User Monitoring 🔷	Select Domain For Performance Analysis :	
RUM Setup	Domain Level Page Level Browser Level In-App Browser Level Network Speed Level	Location Based OS Based RAM
RUM Dashboard	CWV Analysis Element Analysis Session Analysis	
ulla Synthetic Speed Test → (b) Core Web Vitals → (c) Tech Lookup	Mobile Performance Overview (Domain Level) LCP CLS INP FCP TTFB P75 V	Desktop Performance Overvie
 № Manage Team ⊘ Integrations ~ № White Labelling ~ ⊗ Settings ~ ● Pricing Plans ♀ Support ~ 	7725 6300 5400 5400 4500 6300 6400 4500 6400 6400 6400 6400 7700 8enchmark for Good Value: 4000 ms 10500000 1050000000 1050000000 105000000	4941 3850 2750 2750 Benchmo 2200 1650 1650 0 Jan 22 Feb 01 Mar 01
	LCP Mobile Total Page Views Count	LCP Des
Plan - Ultimate	LCP Value (p75): 4.90 s Date Range: January 22, 2024 - July 21, 2024 Total page views: 23,601,559 Total sessions: 7,165,817	LCP Value (p75) : <mark>3.39 s</mark> Total page views: 2,531,660 Total sessions: 421,863

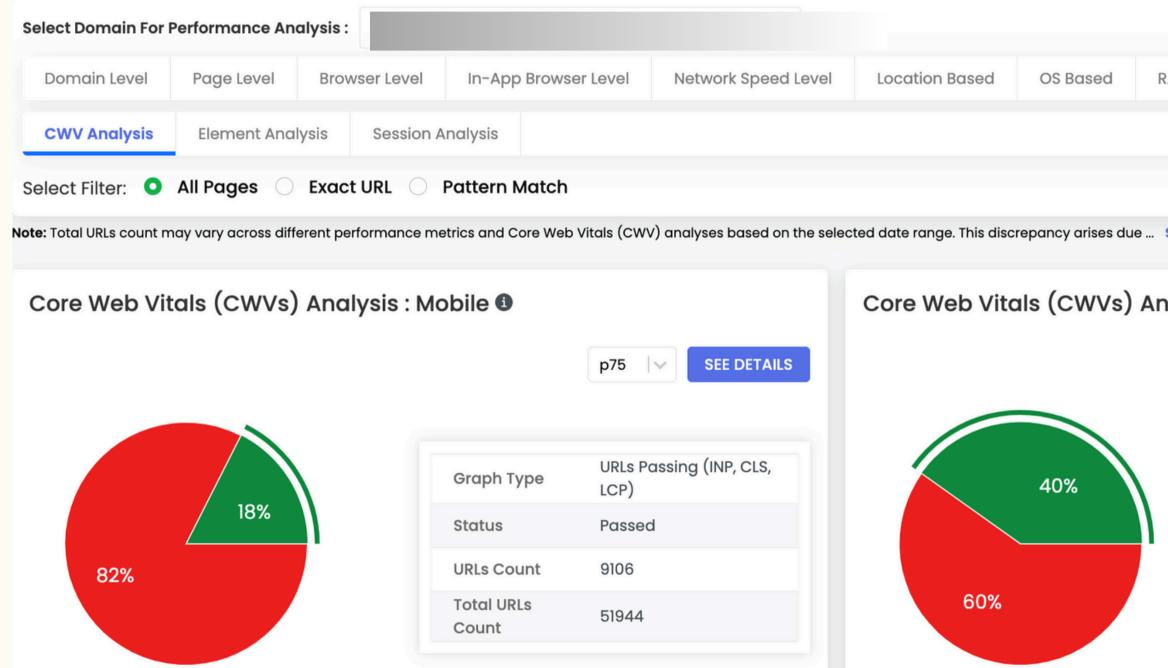
Adjustable date-picker to see data-patterns





Track Core Web Vitals in Real-time

Auditzy Features: CWV Analysis

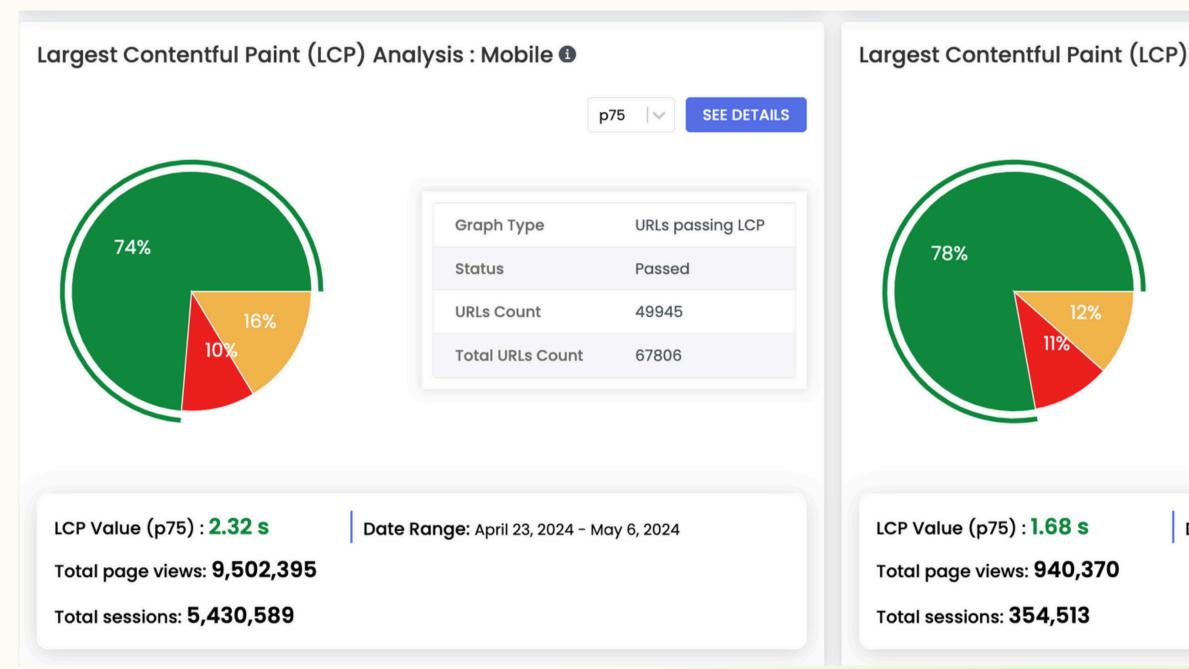


Auditzy tracks Core Web Vitals (CWV), which include LCP, INP, and CLS in real-time.



		Apr 23, 2024 - May 6, 2024 🗸	
AM Based	Bot Analysis		
Show More			
alveis : I	Deskton A		
1019515.1	Desktop		
		p75 V SEE DETAILS	
	Graph Type	URLs Passing (INP, CLS, LCP)	
	Status	Passed	
	URLs Count	10057	
	Total URLs Count	25036	

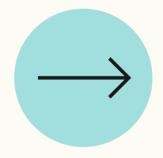
Auditzy Features: Metric Specific CWV Analysis



We provide metrics-level insights for all pages of the website, covering desktop and mobile visitors, with detailed data on LCP, INP, CLS, FCP, and TTFB.

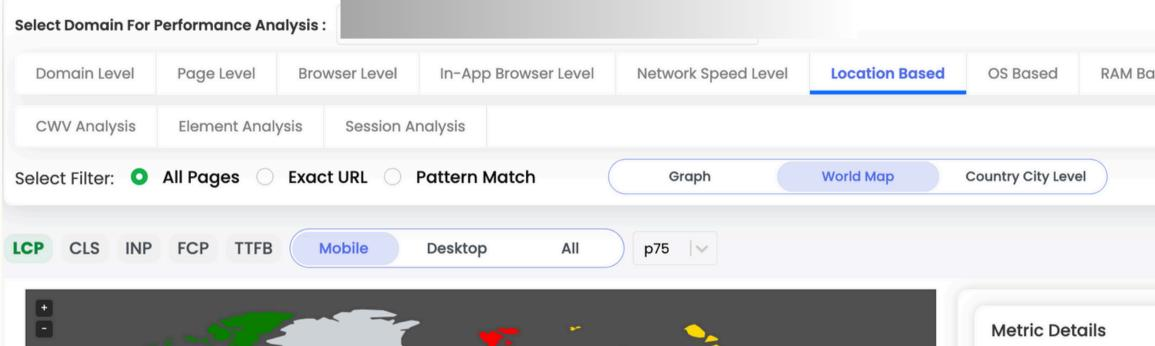


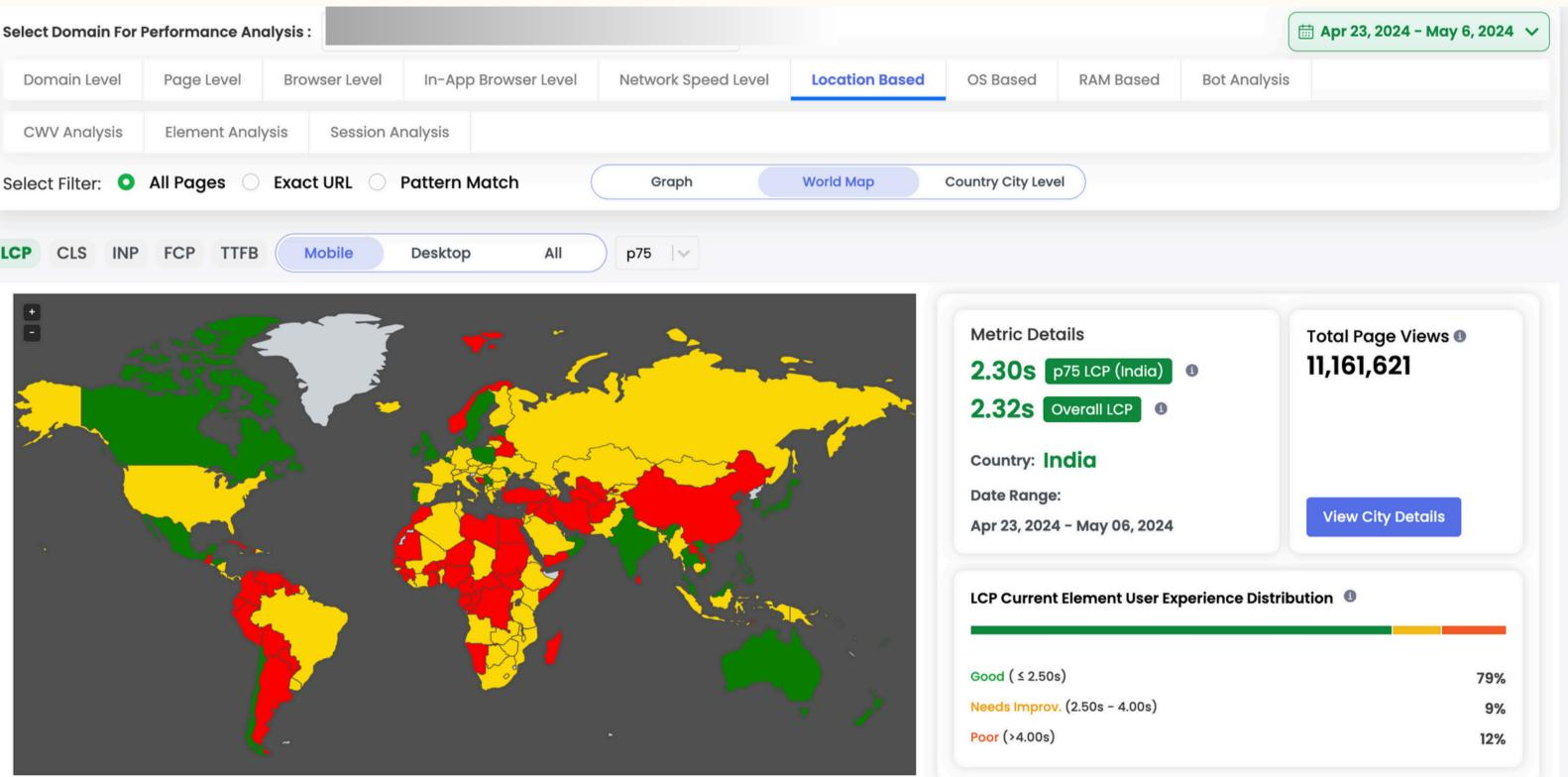
	p75 ~	SEE DETAILS
Graph Type	URLs	s passing LCP
Status	Pass	sed
URLs Count	265	62
Total URLs Count	34112	2
	Status URLs Count	Status Pass URLs Count 2656



Date Range: April 23, 2024 - May 6, 2024

Auditzy Features: Country Performance Insights

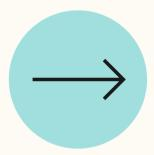




This data represents how is the website experience for the visitors across the world







Auditzy Features: City Performance Insights

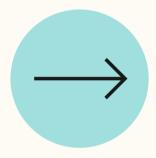
Domain Level	Page Level Browser Level	In-App Browser Level	Network Speed Level	Location Based	OS Based RAM Bas	sed Bot Analysis
CWV Analysis	Element Analysis Session	Analysis				
ect Filter: 🗿 Al	ll Pages 🔵 Exact URL 🔵	Pattern Match	Graph	World Map	Country City Level	
Mobile Desk	top All p75	V United States				
CITY	PV ⓓ î↓	TPV 🚯	% SPLIT 🚯	LCP () îl	CLS (9 ↑↓	INP 🚯 ᡝ
Forest City	470	34,201	1.374	19.33 s	0.119	
Ashburn	443	34,201	1.295	12.45 s	0.069	240 ms
New York	239	34,201	0.699	3.91 s	0.158	218 ms
Los Angeles	239	34,201	0.699	4.50 s	0.091	360 ms
Altoona	235	34,201	0.687	14.82 s	0.070	
Seattle	219	34,201	0.64	6.37 s	0.052	274 ms
Prineville	217	34,201	0.635	21.20 s	0.101	
Phoenix	213	34,201	0.623	3.76 s	0.032	259 ms
Houston	204	34,201	0.597	5.45 s	0.430	208 ms
Showing 1						

This data represents how is the website performance across different cities



🛗 Jan 22, 2024 – Jul 21, 2024 🗸 🗸

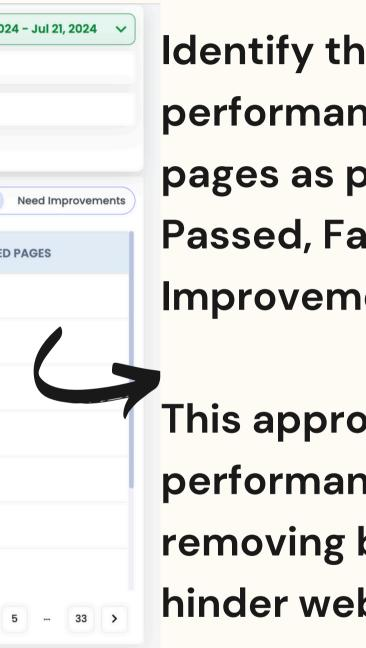
FCP 🖲 î	TTFB (€ ↑↓
16.66 s	1.11 s
2.48 s	1.21 s
2.78 s	2.76 s
2.88 s	2.67 s
16.45 s	1.20 s
3.40 s	2.49 s
17.46 s	1.12 s
3.73 s	2.73 s
2.22 s	1.55 s
< 1 2 3	4 5 45 >



Auditzy Features: Element Analysis

Select D	Domain For Performance Analysis :	🛗 Jul 15, 2024 - Jul 2
Dom	ain Level Page Level Browser Level In-App Browser Level Network Speed Level Location Based OS Based RAM Based	Bot Analysis
CWV	Analysis Element Analysis Session Analysis	
Select	Filter: O All Pages 🔘 Exact URL 🔘 Pattern Match	
LCP	CLS INP TTFB FCP + Add More Filters &	Failed Need Ir
	ELEMENT	IMPACTED PAGES
٥	html	90
٥	div.mt-12.lg:mt-20.px-4.md:px-4.2xl:px-0>div.content_mainWrapperd0ulB.overflow-x-hidden>p	54
٥	div.absolute.inset-0>div.absolute.w-full.z-10.h-[calc(100%-10px)]	39
٥	h1.font-montefiore.font-normal.md:font-semibold.md:text-7xl.text-4xl.leading-[34px].md:leading-[68px].text-white	38
٥	div.absolute.top-0.z-10.w-full.h-full.rounded-lg.bg-gradient-black	31
٥	#root>main	31
٥	div.absolute.inset-0>img.object-contain.bg-black	30
53	Showing 1-10 of 329 results 10 V	1 2 3 4 5





Identify the impact of web performance elements across pages as per filters like Passed, Failed and Needs Improvement.

This approach maximizes performance gains by removing bottlenecks that hinder website performance.

Auditzy Case Study: DaMensch

- 2X Faster Website in 6 months.
- 18% increase in add to cart
- 26% reduction in bounce rate for mobile users on PDP pages
- **30%** reduction in bounce rate for mobile users on PLP pages
- Improved search engine rankings
- Real-time website performance monitoring with alerts and insights

Auditzy team expertise has led to significant improvements in all key metrics, which, in turn, has positively impacted our business outcomes – something we consider crucial! Their accountability & execution skills are exceptions — it felt as if they're part of my own team

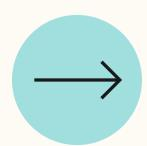




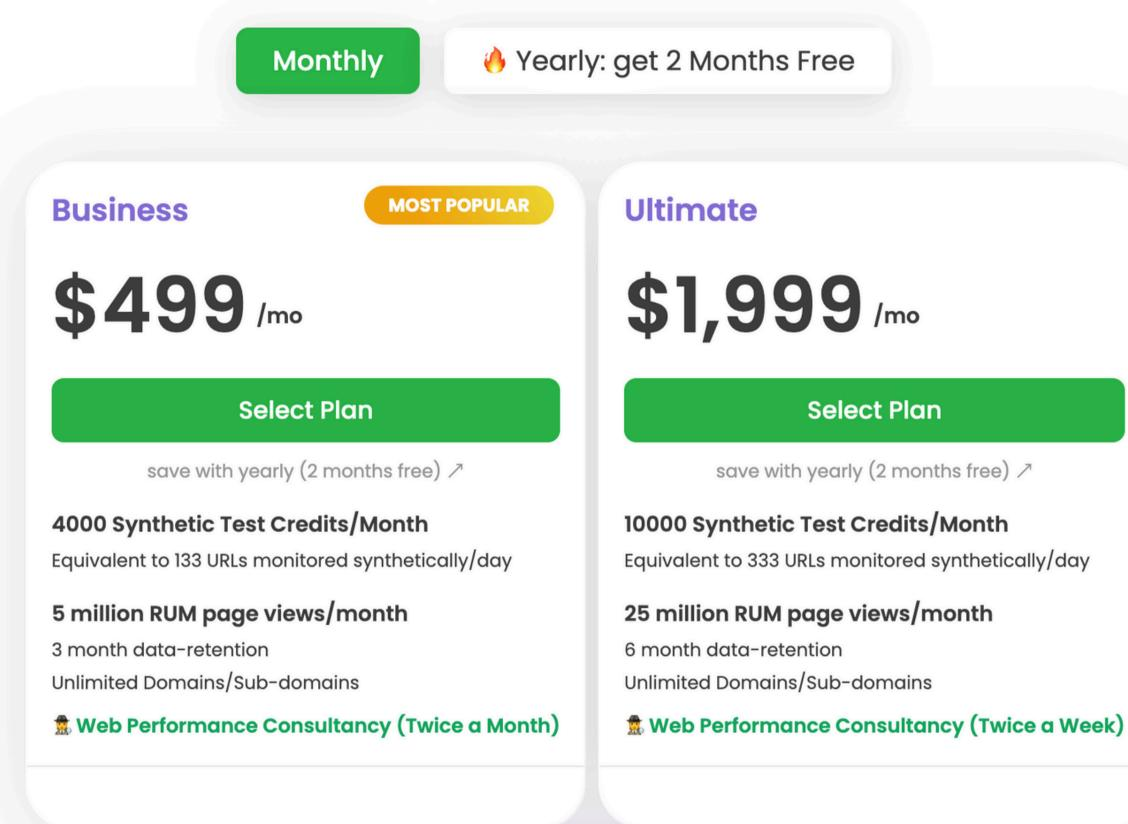


Niraj Patel SVP Product & Tech @ DaMensch

Read DaMensch Case Study 7







Auditzy App 7

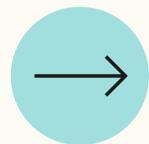
Auditzy Website 7

PageSpeed GPT 7



DaMensch Case Study ↗

Confidential and Proprietary. © Auditzy™ Technologies Pvt Ltd. All Rights



You will be part of a trusted community of users.

Auditzy is trusted by 1500+ professionals globally from brands like







The Adoration Customers Have for Auditzy

I consider Auditzy to be an asset for dedicated technology business owners when it comes to understand website speed and performance, and I cannot thank them enough for their remarkable support.



Ashish Acharya Founder & CEO @ Propsoch

With Auditzy, we're able to consistently deliver toptier services to our clients and achieve measurable improvements in user experience and Google search result rankings. Auditzy is not just a tool, it's a transformative element in our digital strategy toolkit.



Vaibhav Singh Founder & CEO @ Mavonic Auditzy has become an indispensable tool for Schbang, serving as our go-to solution for all website performance and speed monitoring needs. It has streamlined the way we manage and maintain our clients' website performance under one convenient umbrella.



Auditzy team expertise has led to significant improvements in all key metrics, which, in turn, has positively impacted our business outcomes something we consider crucial! Their accountability & execution skills are exceptions — it felt as if they're part of my own team





Sohil Karia Co-founder & CTO @ Schbang

Niraj Patel SVP Product & Tech @ DaMensch

Contact Us

Mailing Address

Auditzy Technologies Pvt Ltd, Plot C-20, G Block, We Work, BKC, Bandra, Mumbai, Near MCA, Mumbai, Maharashtra 400051, IN





www.auditzy.com



shubham@auditzy.com

+91-9934293017

#startupindia

Microsoft

Microsoft for Startups







Auditzy empowers you to observe your website through your customer's lens in real-time!

Shubham Saurabh in

Co-Founder & CEO

Book a Demo

Confidential and Proprietary. © Auditzy™ Technologies Pvt Ltd. All Rights Reserved