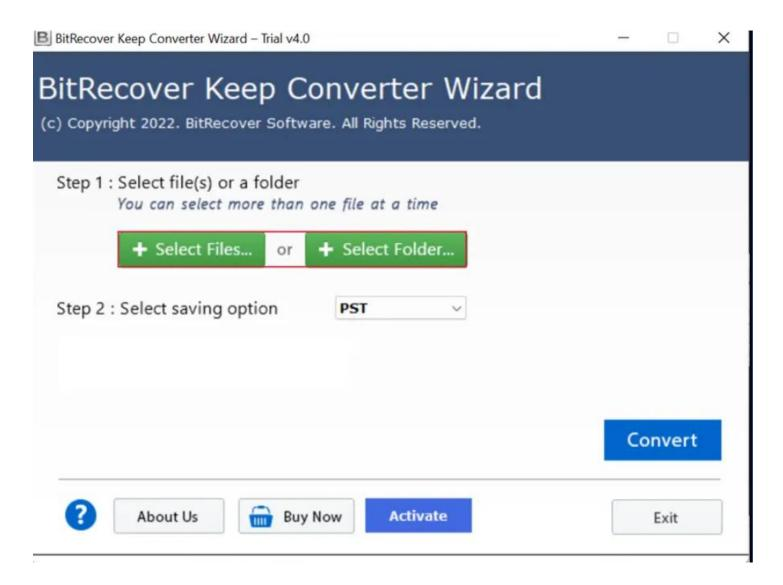
BitRecover Keep Converter Tool

Expert recommended software to convert Google Keep Notes into 8 generic file extensions

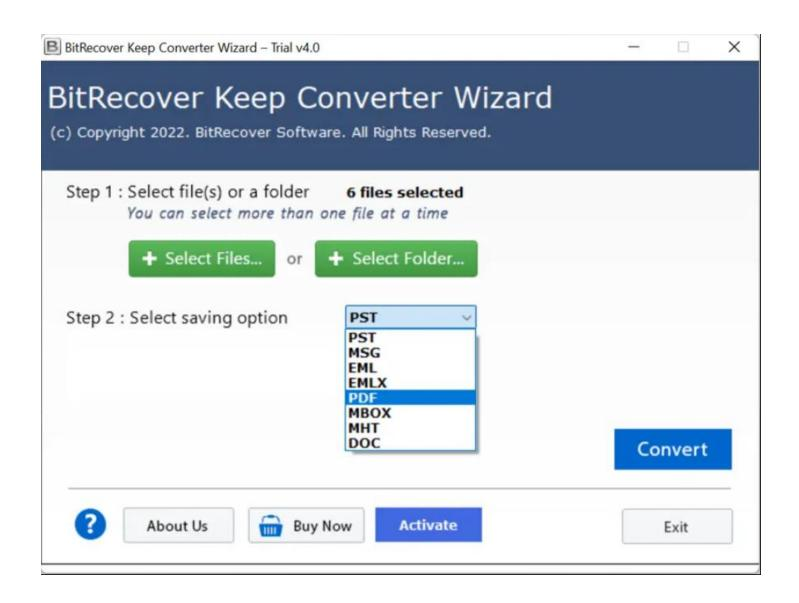
Google Keep notes often hold vital information, but managing and converting these notes into other formats can be a challenge for daily tasks. This is where the Keep Converter Tool comes into play which is a powerful tool designed to convert Google Keep Notes into various formats like PDF, DOC and TXT, ensuring accessibility across multiple platforms. Its user-friendly interface makes it suitable for both technical and non-technical users, allowing for seamless conversion with just few clicks.

Visit the official page: <u>BitRecover Keep Converter Wizard</u>

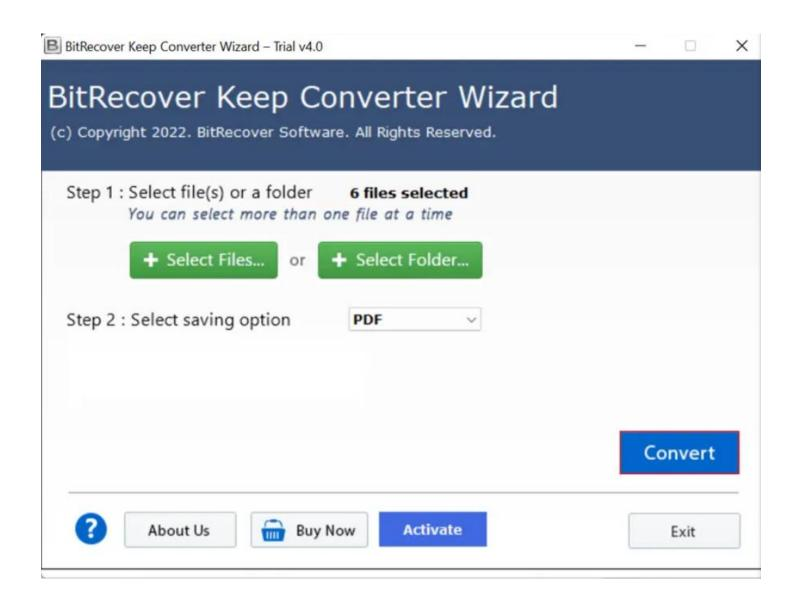
Step 1: Download the Keep Converter Tool and open it. If you wish to upload individual files, click on the **Select Files** option or if you wish to upload folders, click on the **Select Folders** option.



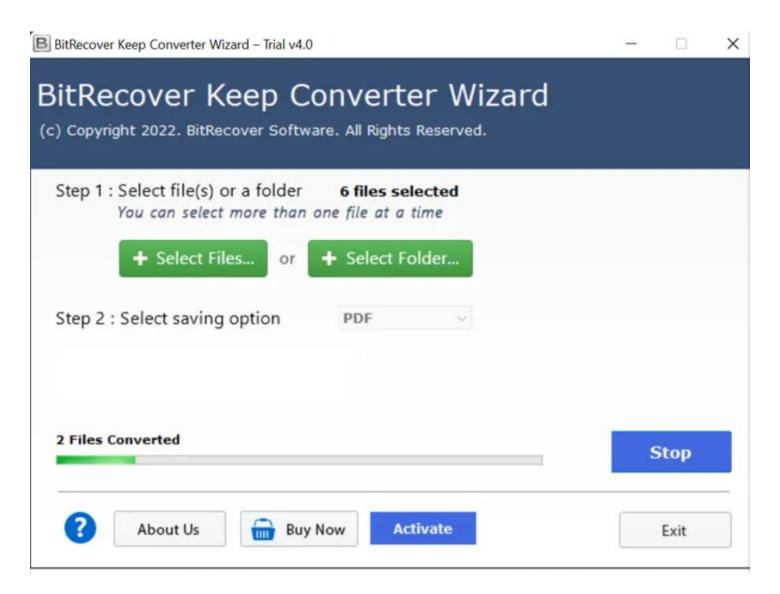
Step 2: Select a file saving option for the converted files.



Step 3: Select a destination path and click on the Convert button to start the conversion process.



Step 4: Let the software complete the conversion process. You can also see the live conversion progress report in the software panel itself.



By following the above 4 steps, you can efficiently convert your Google Keep notes into the desired format using this Keep Converter Tool. The software's intuitive design and compatibility with multiple output formats make it a go-to solution for effective note management.

Conclusion

Thus, whether for personal use or professional documentation, this tool offers a reliable and user-friendly solution. One of the tool's standout features is its ability to preserve the original formatting of your notes, ensuring no data is lost during the process. It also supports batch conversion, saving your time when dealing with multiple notes.