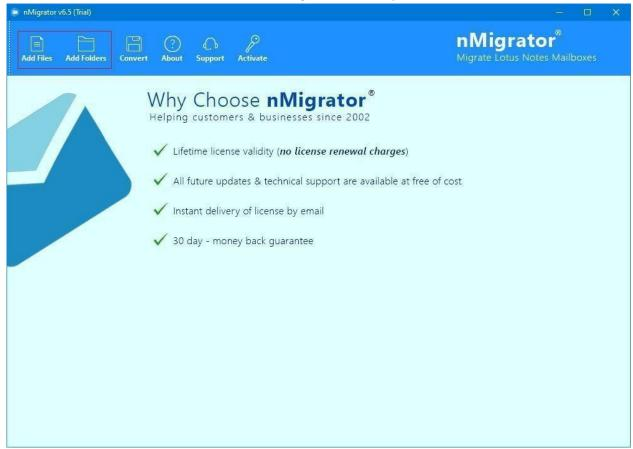
Lotus Notes to Dataverse Migration Tool

Best software to migrate Lotus Notes to Dataverse

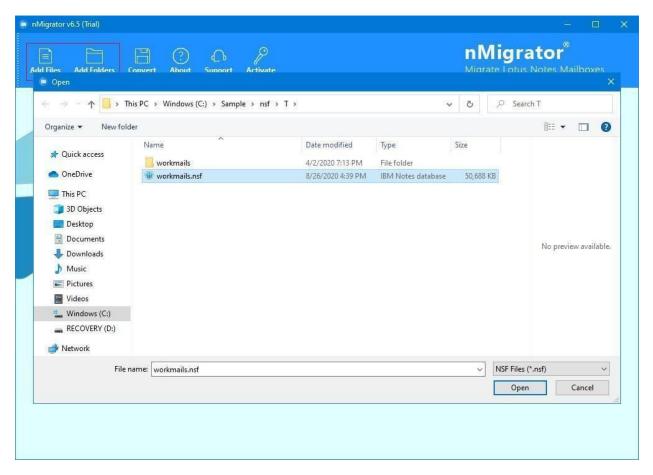
Many people have large volumes of Lotus Notes NSF files saved with them which they look to convert to another format to access them on another platform or for sharing purposes. We have an ideal solution for users who need to migrate Lotus Notes to Dataverse. Lotus Notes to Dataverse migration tool batch converts Lotus Notes NSF files at once into 30+ saving formats including MSG, EML, PST, MBOX, CSV, Gmail, Thunderbird, Outlook.com and more. The tool is capable to export data from all folders such as Inbox, Drafts, Sent, Junk, Trash etc.

Visit the official page: Lotus Notes to Dataverse Migration Tool

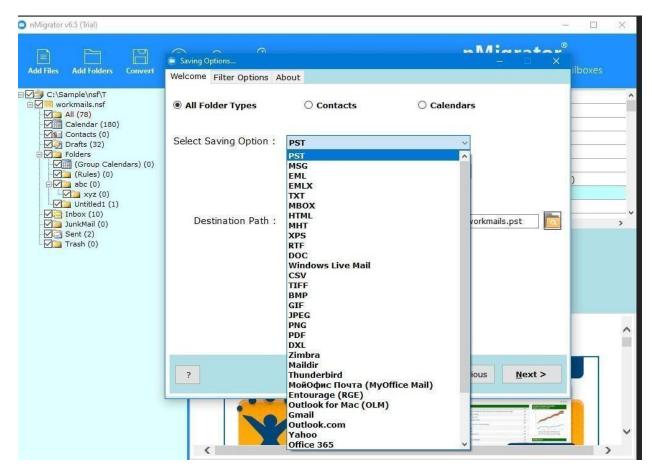
Step 1: Download and **run** Lotus Notes to Dataverse migration tool on your P.C.



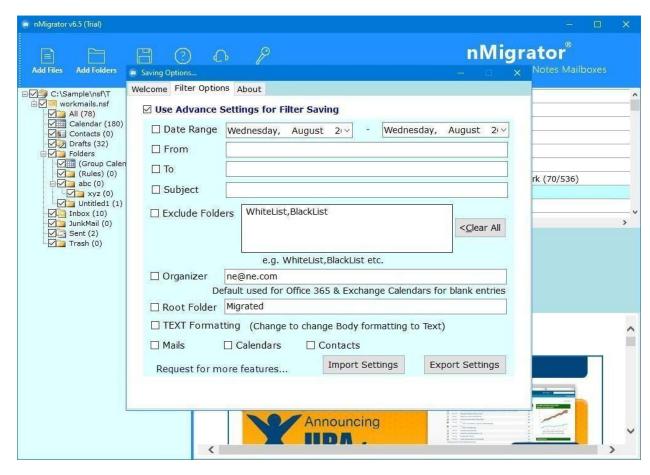
Step 2: Click on Add Files or Add Folders option and browse the Lotus Notes NSF Files/folders.



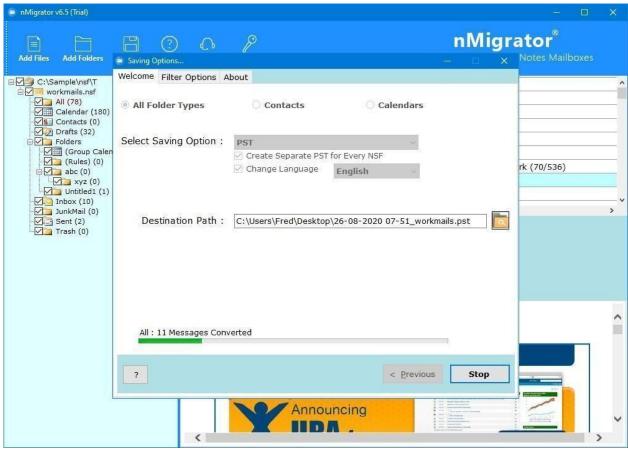
Step 3: Choose the **desired saving option** from the list.



Step 4: Apply Advanced Filter setting for selective conversion.



Step 5: Choose the **location** and click **Next** to import Lotus Notes NSF files to Dataverse.



Following the above steps, you can easily migrate Lotus Notes to Dataverse along with the attachments to your desired format seamlessly. You can also check and uncheck the needed data boxes as per your requirement.

Conclusion

The Lotus Notes to Dataverse migration tool is the top-rated software as per experts to batch migrate Lotus Notes to Dataverse with high speed and accuracy. The safe and secured tool migrates data keeping user's privacy in mind and process it on the local server. The tool guarantees to maintain the folder structure and hierarchy without changing it during the migration process.