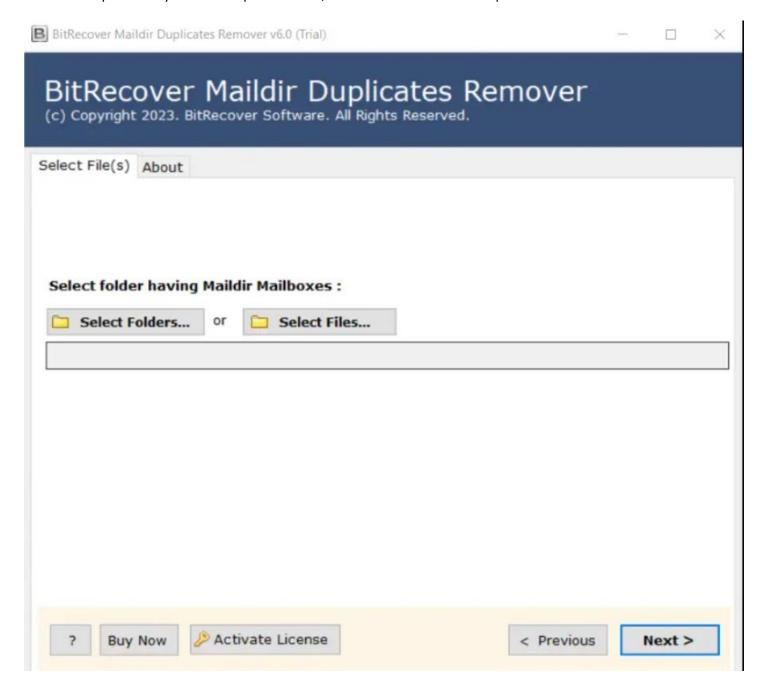
BitRecover Maildir Duplicate Remover Tool

Delete Maildir Duplicate Emails and Keep your Emails Clutter Free

Managing extensive Maildir directories can become challenging when duplicate emails accumulate, leading to increased storage consumption and potential confusion. This is where the Maildir Duplicate Remover Tool comes into play which basically offers a comprehensive solution by enabling users to efficiently eliminate duplicate emails from Maildir and Maildir++ directories. This ensures streamlined email management and optimized storage utilization.

Visit the official page: BitRecover Maildir Duplicate Remover Wizard

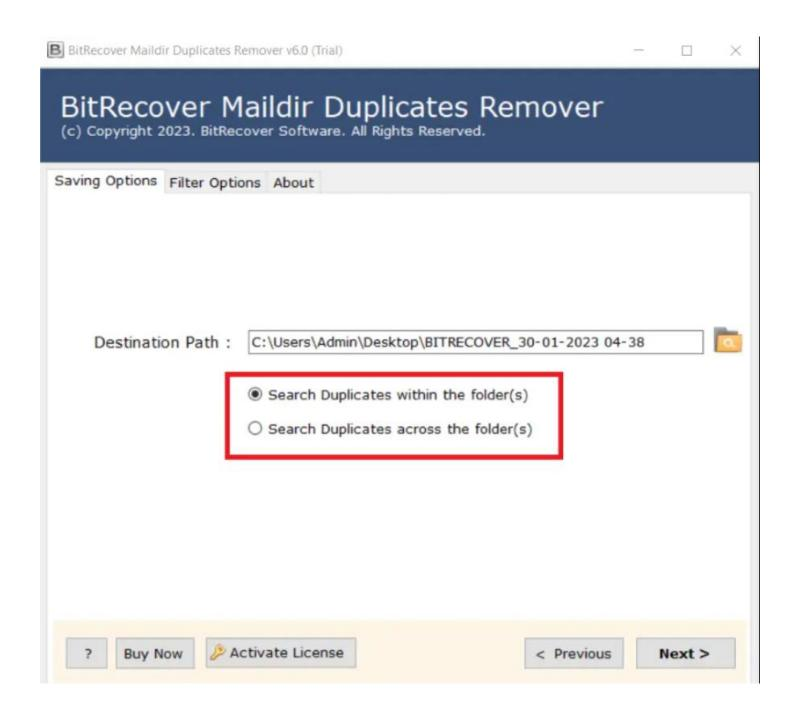
Step 1: Download the Maildir Duplicate Remover Tool and open it. If you wish to upload individual files, click on the **Select Files** option or if you wish to upload folders, click on the **Select Folders** option.



Step 2: Tick the required files/folders and click on the **Next** button.



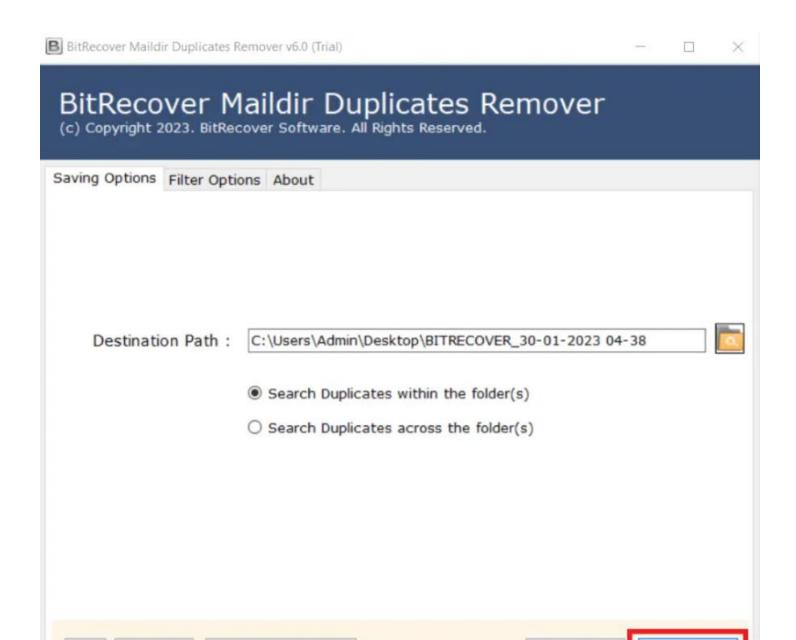
Step 3: If you wish to search Duplicates within a folder or outside the folder, you can simply use the options provided in the software panel.



Step 4: If you wish to apply some specific filters to the files, the software panel has the **Filter Options** in which you can use advance settings such as **Date Range, From, To, Subject, Exclude Folders** and so on.

B BitRecover Maildir Duplicates Remover v6.0 (Trial) − □ ×
BitRecover Maildir Duplicates Remover (c) Copyright 2023. BitRecover Software. All Rights Reserved.
Saving Options Filter Options About
☑ Use Advance Settings for Filter Saving
Check to change fields to be consider while Duplication ☐ Use Selective Export Settings for Duplication ☐ From ☐ To ☐ CC ☐ Subject ☐ Body ☐ Attachments ☐ Time Check to change filter wise selective export
□ Date Range 01 January 2023 □▼ - 30 January 2023 □▼
□ From
□то
□ Subject
☑ Saving Folder Naming BITRECOVER
Check to export only selected folder's. Otherwise it will export all Folder's ☑ Export only selected Items
☐ Mails ☐ Calendars ☐ Contacts

Step 5: Choose a destination path by clicking on the **Folder** icon for saving the resultant data and then click on the **Extract** button.



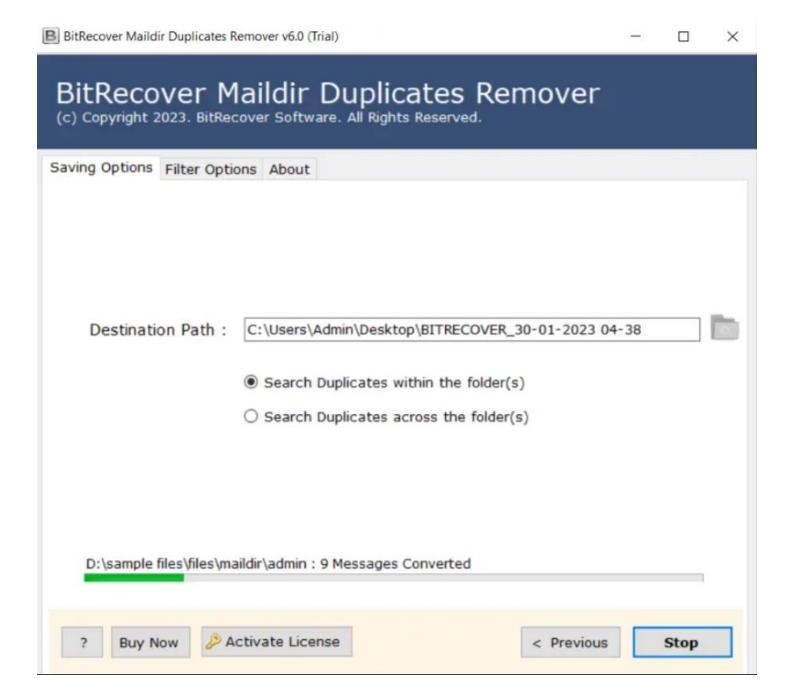
Step 6: Let the software complete the removal process. You can also see the live progress report in the software panel itself.

< Previous

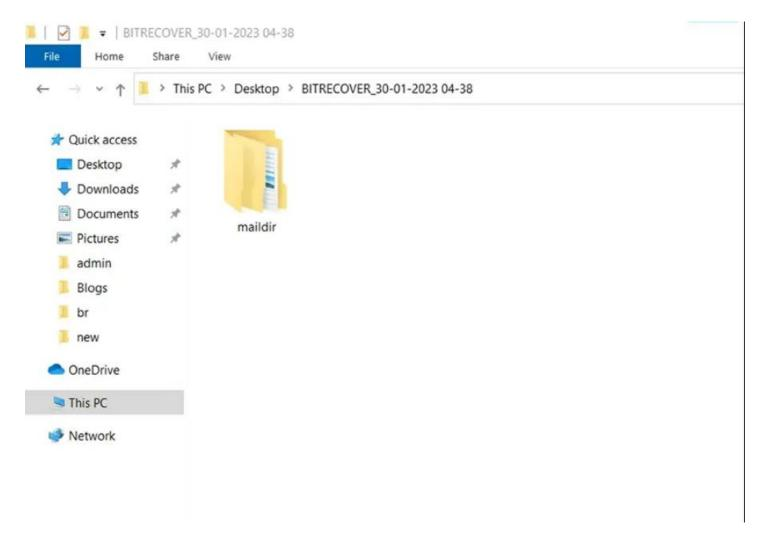
Extract

Activate License

Buy Now



Step 7: You can access the resultant data by simply navigating to the destination path.



By following the above 7 steps, users can effectively remove duplicate emails using this Maildir Duplicate Remover Tool. The software provides two modes for deduplication: "Search Duplicates within the Folder" and "Search Duplicates across the Folder." Additionally, it offers advanced filters to remove duplicates based on criteria such as date range, sender and receive email addresses and specific folders to include or exclude. Its batch processing capability ensures that even users with extensive collections of Maildir files can manage the deduplication process seamlessly.

Conclusion

Thus, this Maildir Duplicate Remover provides a reliable and efficient solution for removing duplicate emails from Maildir directories. Its user-friendly design, combined with features like advanced filtering options and batch processing, ensures that users can perform the deduplication process with ease and precision. By maintaining the integrity of your email data and optimizing storage space, this tool is ideal for both individual and organizational use.