BitRecover MBOX to Outlook Converter Tool

Convert MBOX Files into Outlook and 30+ Other Formats

In our daily digital communications, we often encounter various email formats that may not be compatible with our preferred email clients or applications. This is where MBOX to Outlook Converter Tool comes into play which is basically a versatile tool designed to seamlessly convert MBOX files to Outlook and multiple formats, including PST, EMLX, RTF, HTML, MSG, MBX, CSV and EML. This functionality ensures that the users can access their emails across different platforms without compatibility issues, enhancing productivity and flexibility in email management.

Visit the official page: BitRecover MBOX to Outlook Converter Wizard

Step 1: Download the MBOX to Outlook Converter Tool and after opening it, go through the instructions displayed in the software panel and once you are done with the instructions, click on **Next** button.

B BitRecover MBOX Converter Wizard v9.3 (Trial)

BitRecover MBOX Converter Wizard

(c) Copyright 2023. BitRecover Software. All Rights Reserved.

Welcome About

Convert MBOX Files to Various File Types

1. Click on "Select..." button located on next screen and select the folder which contains your MBOX files and then click "Next".

2. If the selected folder contains sub-folders (or folders deeper in folder hierarchy) with *.mbox files then whole folder hierarchy will be displayed.

3. Select required folders to convert.

4. Select Saving option and Choose desired saving location to proceed for conversion.

?

Buy Now

Activate License

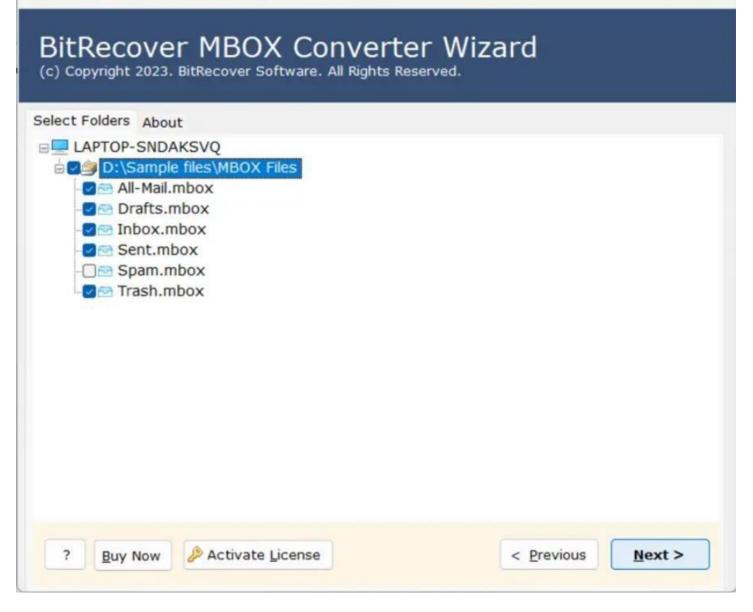
Next >

×

Step 2: The software provides you with two options i.e. Select Files to select individual files or Select Folders to select a whole folder.

B BitRecover MBOX Converter Wizard v9.3 (Trial)		-		×
BitRecover MBOX Converter Wizar (c) Copyright 2023. BitRecover Software. All Rights Reserved.	d			
Select File(s) About				
Select *.mbox files or folder having (*.mbox) files				
Select Files or Select Folders				
Ignore Gmail Label				-
? Buy Now Activate License <	Previous	N	ext >	

Step 3: Upon selecting a folder, the software will display you all the content present inside it. **Tick** the required ones which you wish to convert and untick the rest. Once you are done with this, click on **Next** button.



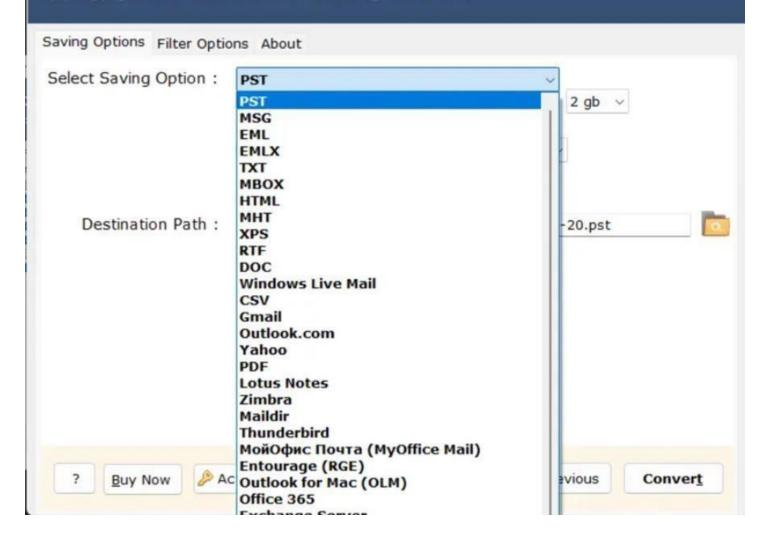
_

X

Step 4: Select a saving option from the given list of 30+ saving formats.

BitRecover MBOX Converter Wizard

(c) Copyright 2023. BitRecover Software. All Rights Reserved.



Step 5: You can also use the Filter Options to apply specific filters for conversion of the files as per your requirements.

×

B	BitRecover MBOX Conve	erter Wizard v9.3 (Trial)		- 0	×				
BitRecover MBOX Converter Wizard (c) Copyright 2023. BitRecover Software. All Rights Reserved.									
Saving Options Filter Options About Image: Saving Options Filter Options About Image: Saving Options Optis Options Options									
	🗌 Date Range	26 September 2023	- 26 September 2	023 🔍					
	Erom								
	🗆 То	-							
	Subject								
	🗆 Exclude Folde	ers WhiteList,BlackList		< <u>C</u> lear All					
	e.g. WhiteList,BlackList etc.								
	🗌 Root Folder	Migrated							
	🗌 Use Client Su	bmit Time							
			Import Settings	Export Settings					

Step 6: Choose a destination path for saving the converted files by clicking on the **Folder** icon and then click on the **Convert** button.

B BitRecover MBOX Converter Wizard v9.3 (Trial)					-		×
Copyright 2023. BitRed	over Software. All Righ:						
Saving Options Filter Option							
Select Saving Option :	PST Separate PST per N	1BOX	Split PST	2 ab v			
			<u> </u>	- 5-			
	Change Language	English	Ŷ				
Destination Path :	C:\Users\HP\Desktop\	Migrated_2	6-09-2023 06-	23.pst			0
					_		_
? Buy Now A	ctivate <u>L</u> icense		< <u>P</u> re	vious	Co	nver <u>t</u>	

Step 7: Let the software complete the conversion process. You also get the feature to see the live conversion progress in the software panel.

B BitRecover MBOX Converter Wiz	zard v9.3 (Trial)		-	
	BOX Converter	and the second se		
Saving Options Filter Option	ons About			
Select Saving Option :	PST Separate PST per MBOX Change Language English		2 gb 🗸	
Destination Path :	C:\Users\HP\Desktop\Migrated_	_26-09-2023 06	-23.pst	

×

0

Stop

< Previous

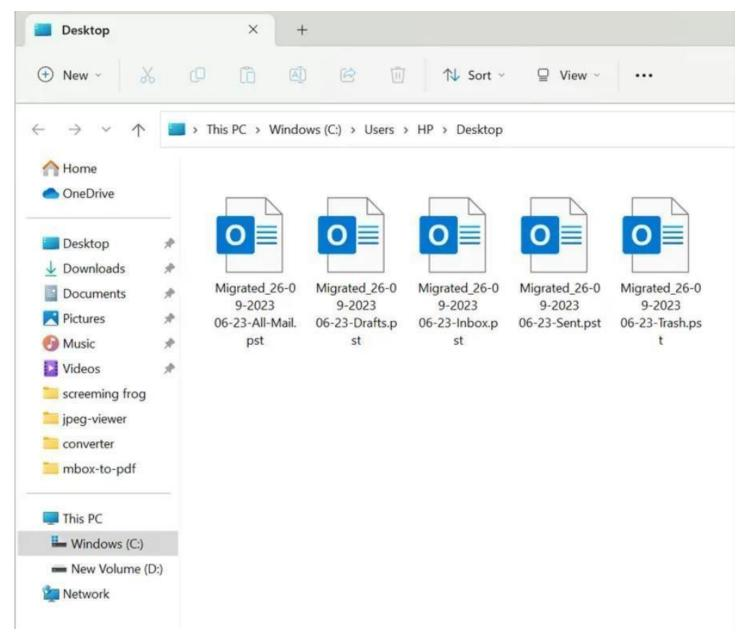
Step 8: Access the resultant data by navigating to the destination path which you chose easier.

Activate License

All-Mail.mbox : 16 Messages Converted

?

Buy Now



By following the above 8 steps, you can efficiently convert your MBOX files to Outlook and other various formats using the MBOX to Outlook Converter Wizard. A notable feature of this software is its advanced search option, which basically allows you to locate specific emails within your MBOX files before conversion ensuring precise and targeted processing.

Conclusion

Thus, whether you are migrating to a new email client or need to access your emails in a different format, this tool offers a reliable and user-friendly solution making it an essential tool for anyone dealing with MBOX files across different platforms. Additionally, the tool supports both single and batch conversion modes, allowing you to process multiple files simultaneously, saving time and effort as well as enhancing productivity and flexibility in email management.