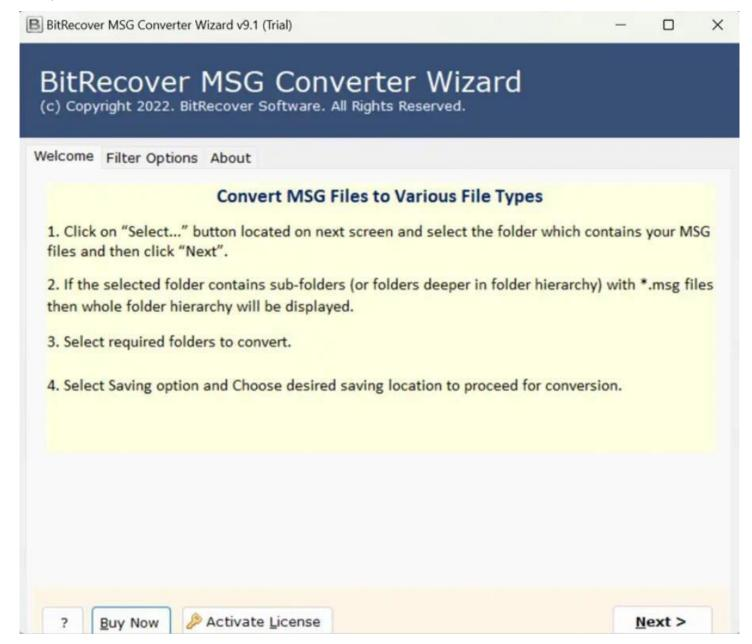
## BitRecover for MSG to MHT Converter Tool

Reliable and proficient software which comes with 38 saving options

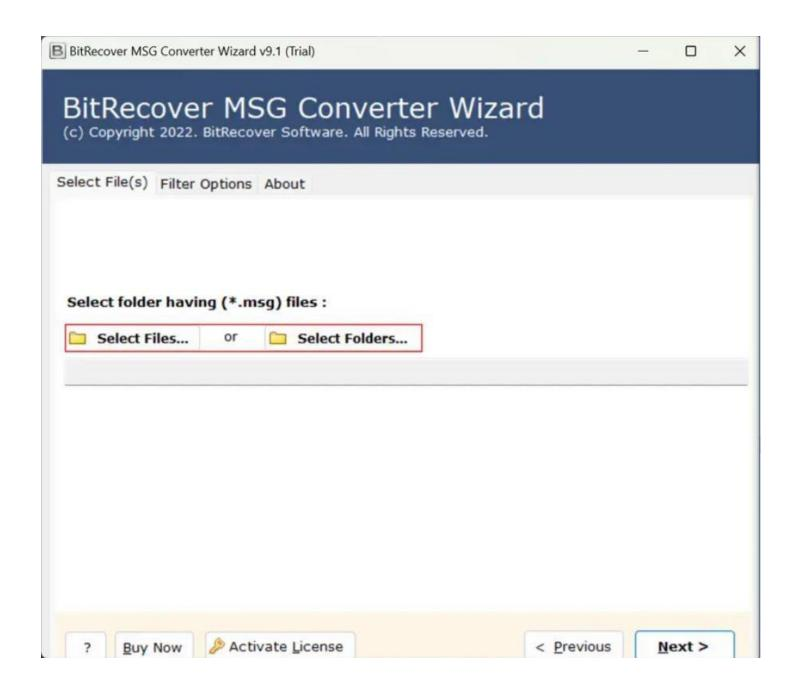
Managing and converting MSG files is essential for users who need to access their email data across various platforms and applications. This is where the MSG to MHT Converter Tool comes into play which basically simplifies this process by enabling users to convert MSG files to MHT and wide range of formats, including PST, EML, MBOX, PDF, DOC and more. This ensures that your email data is accessible and manageable across different environments.

Visit the official page: BitRecover for MSG to MHT Converter Wizard

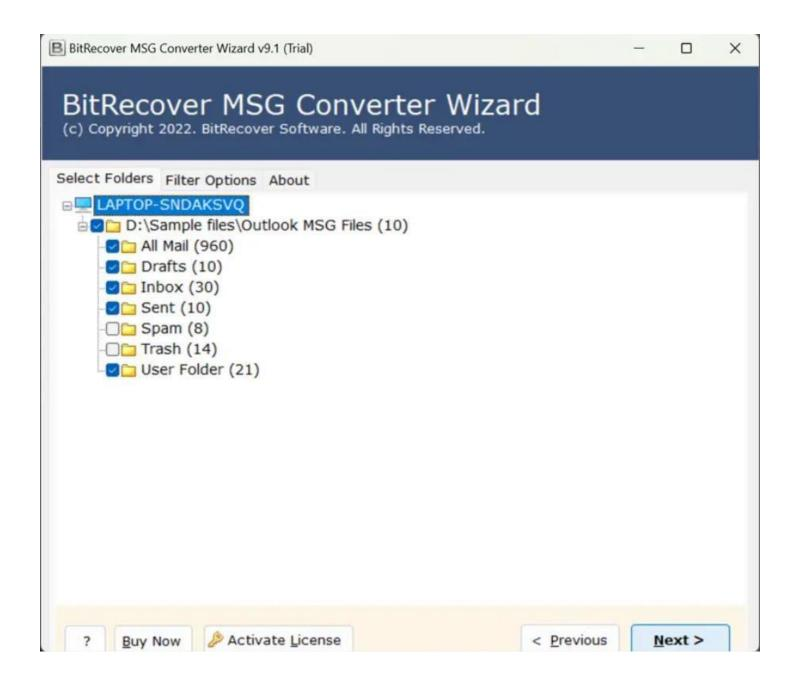
**Step 1: Download** the XPS to PDF Tool and after opening it, go through the instructions displayed in the software panel. Once you are done with the instructions, click on the **Next** button.



**Step 2:** If you wish to upload individual files, click on the **Select Files** option or if you wish to upload folders, click on the **Select Folders** option.



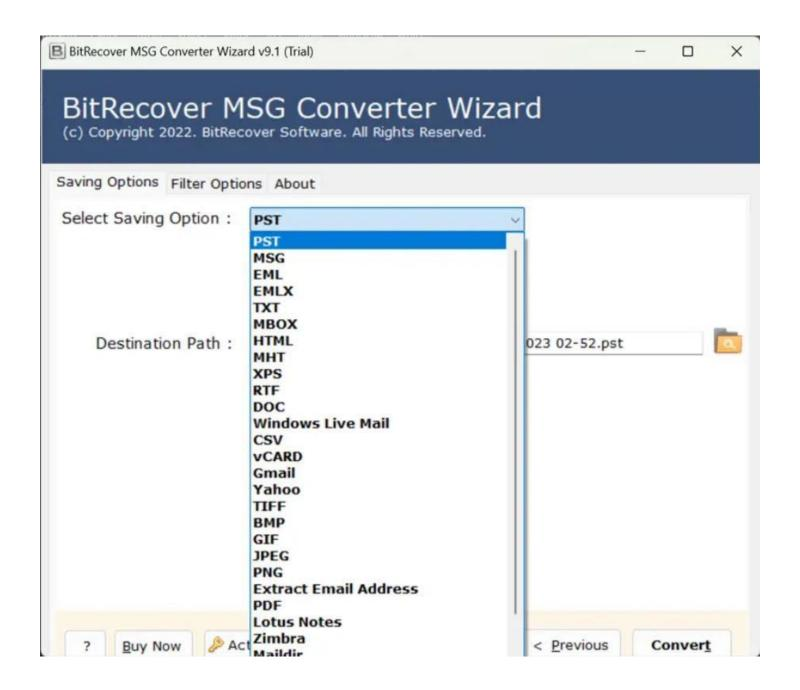
**Step 3:** Tick the required files and click on the **Next** button.



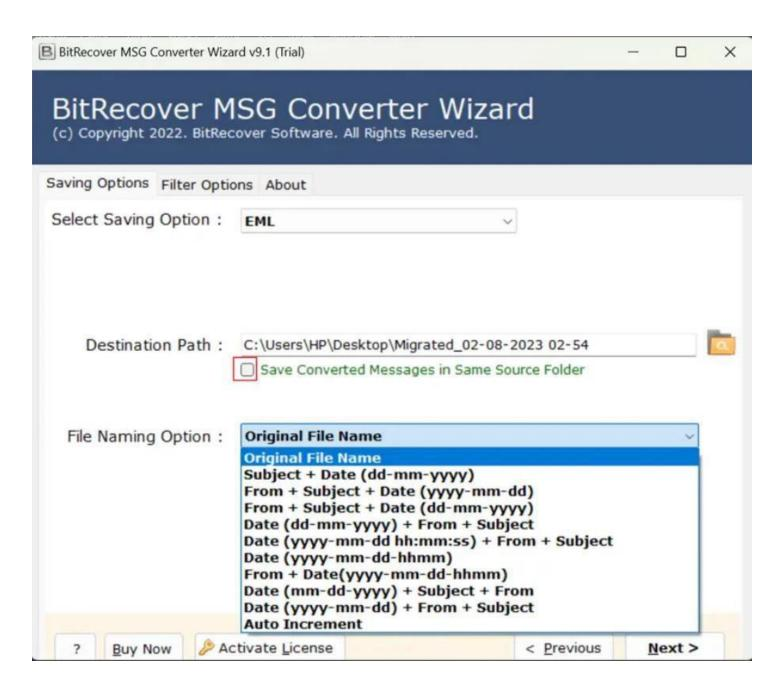
**Step 4:** If you wish to use filters, click on the **Filter Options** and tick **Use advance settings for filter saving**. You can apply filters such as date range, from, to, subject and so on.

SG Co over Software as About a for Filter	e. All Rights					
for Filter	Saving					
	Saving					
ugust 202	3 🖫 🔻	- 02	2 August	2023	-	
niteList,Black	kList					
					< <u>C</u>	lear All
e.g. White	List,BlackLi	st etc.			_	
.com						
ed for Office	365 & Ex	change (	Calendars fo	r blank en	itries	
d						
	e.g. Whitel .com ed for Office	com ed for Office 365 & Exc	e.g. WhiteList,BlackList etc. .com ed for Office 365 & Exchange C	e.g. WhiteList,BlackList etc. .com ed for Office 365 & Exchange Calendars fo	e.g. WhiteList,BlackList etc. .com ed for Office 365 & Exchange Calendars for blank en	e.g. WhiteList,BlackList etccom ed for Office 365 & Exchange Calendars for blank entries

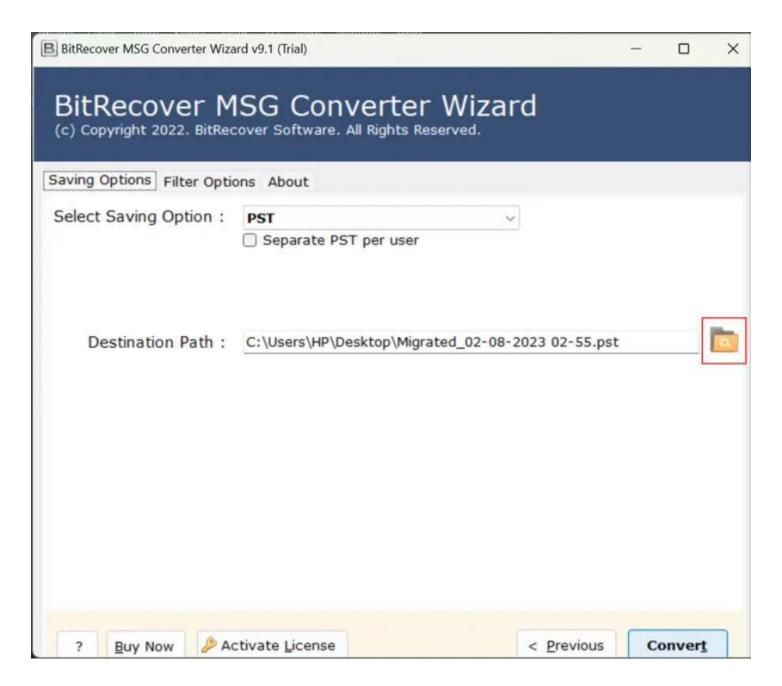
**Step 5:** Select a file saving option from the list of all the displayed options.



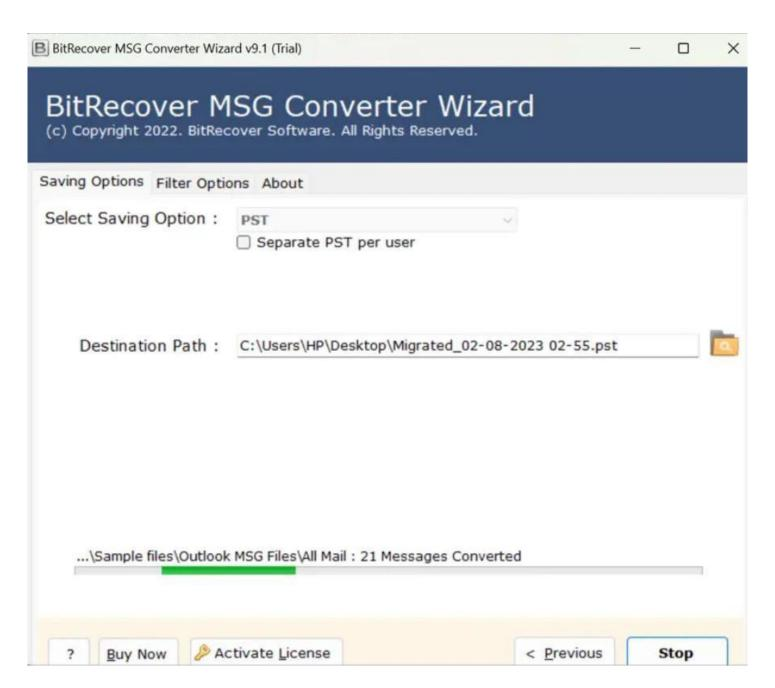
**Step 6:** Select a file naming option for the converted files as per your requirement.



**Step 7:** Select a destination path where you wish to store the converted files and then click on the **Convert** button to start the conversion process.



**Step 8:** Let the software complete the conversion process, you can also see the live conversion progress report in the software panel itself.



By following the above 8 steps, you can efficiently convert your MSG files into the desired format using this MSG to MHT Converter Wizard. The software's intuitive interface ensures that even users with limited technical expertise can navigate the conversion process with ease. Its compatibility with various formats make it a versatile choice for users seeking to manage their email messages across different platforms.

## Conclusion

Thus, whether you are migrating to a new email client, consolidating your email data, or archiving information, this tool offers a reliable and user-friendly solution. A notable feature of this software is its ability to maintain the original folder structure and email components during the conversion process, ensuring that your data remains organized and intact. Additionally, the tool offers advanced filtering options, such as date range, sender, recipient and subject filters, allowing you to perform targeted conversions based on specific criteria.