

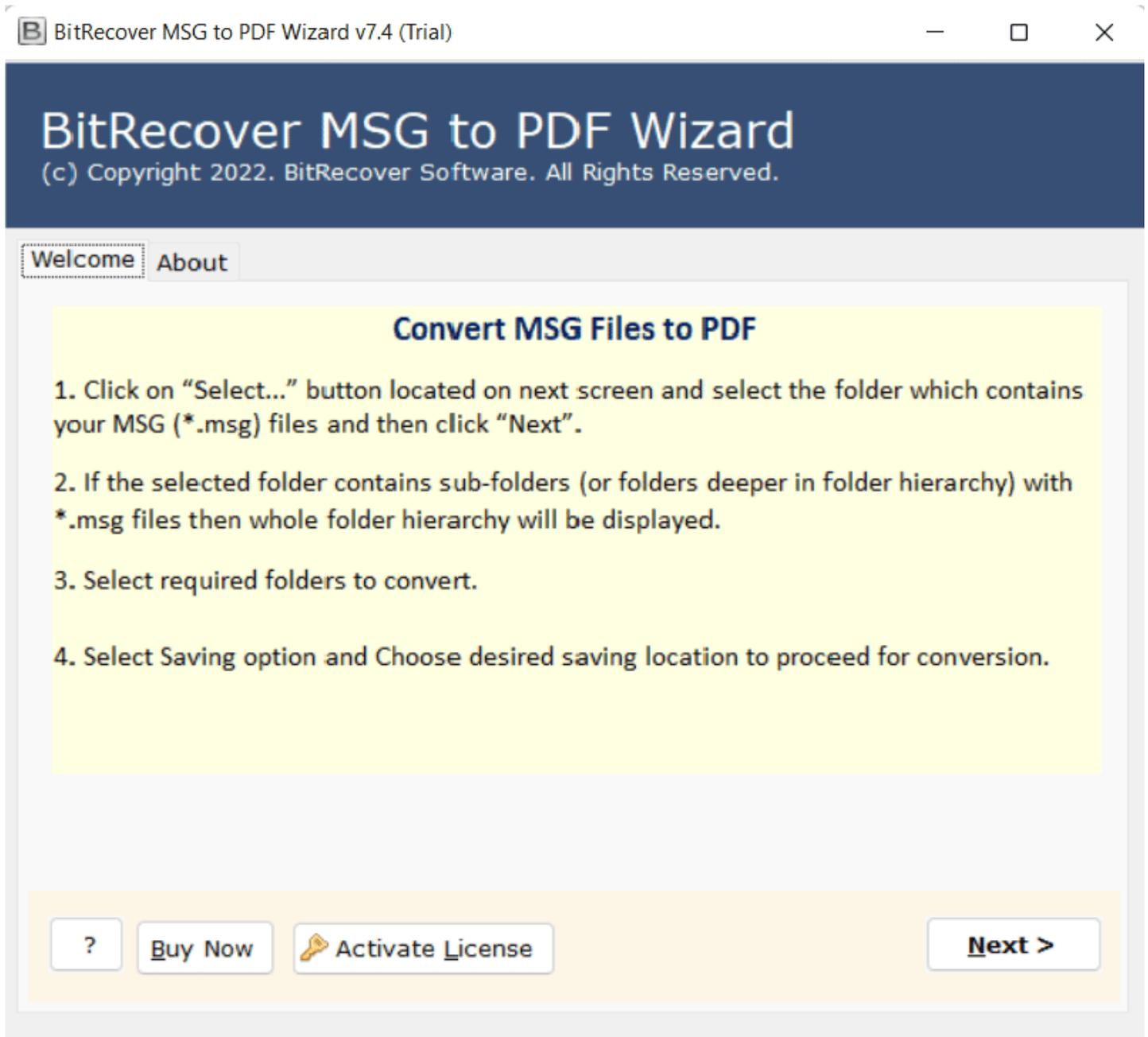
BitRecover for MSG to PDF Tool

Convert MSG to PDF with all embedded items and components

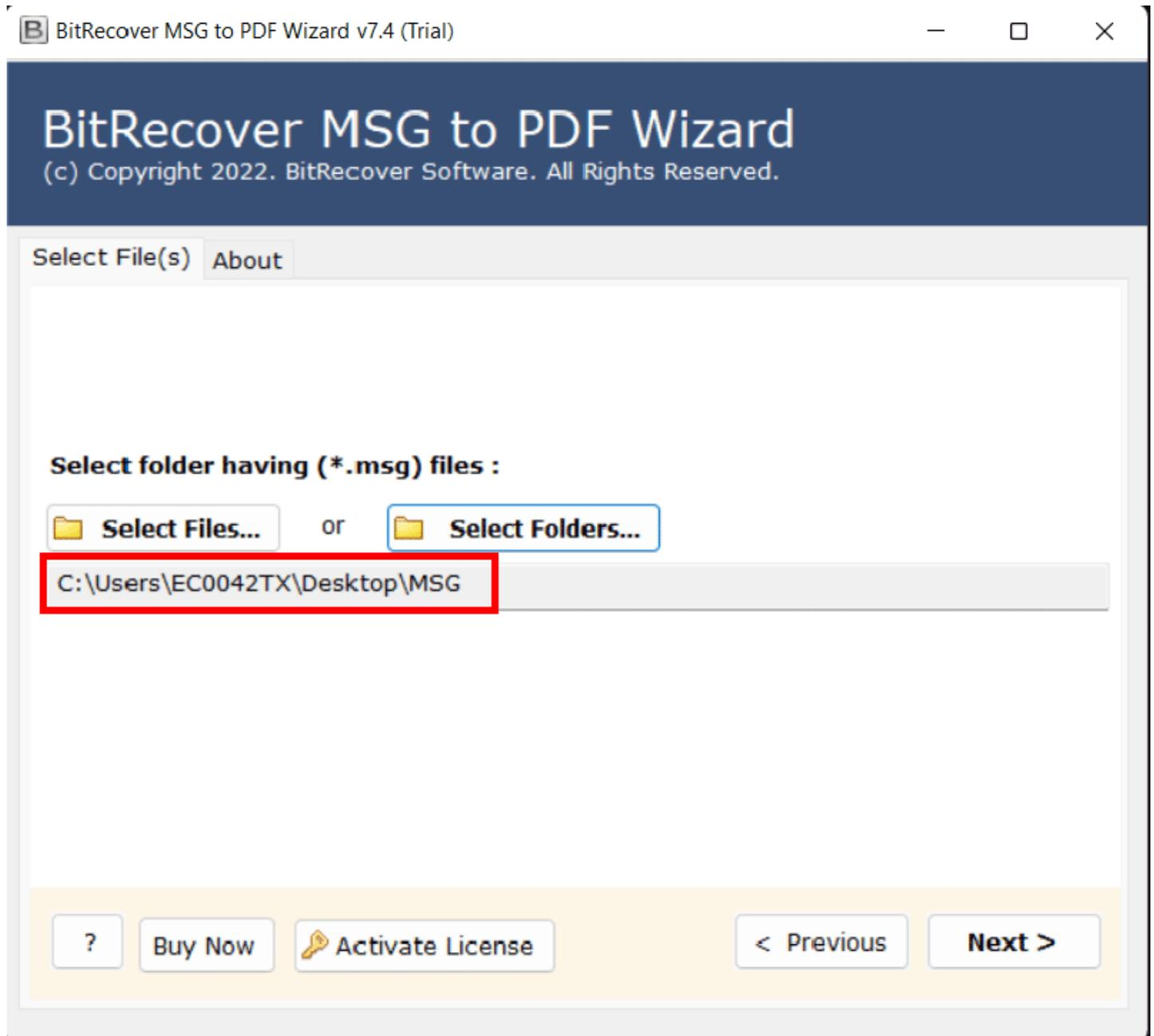
Managing MSG files can be challenging, especially when there's a need to share or archive emails in a universally accessible format. This is where the MSG to PDF tool comes into play which is a professional tool designed to convert MSG files into PDF format, including attachments and all components. This ensures that your emails are preserved in a secure and widely accepted format, facilitating easy sharing and archiving.

Visit the official page: [BitRecover for MSG to PDF Wizard](#)

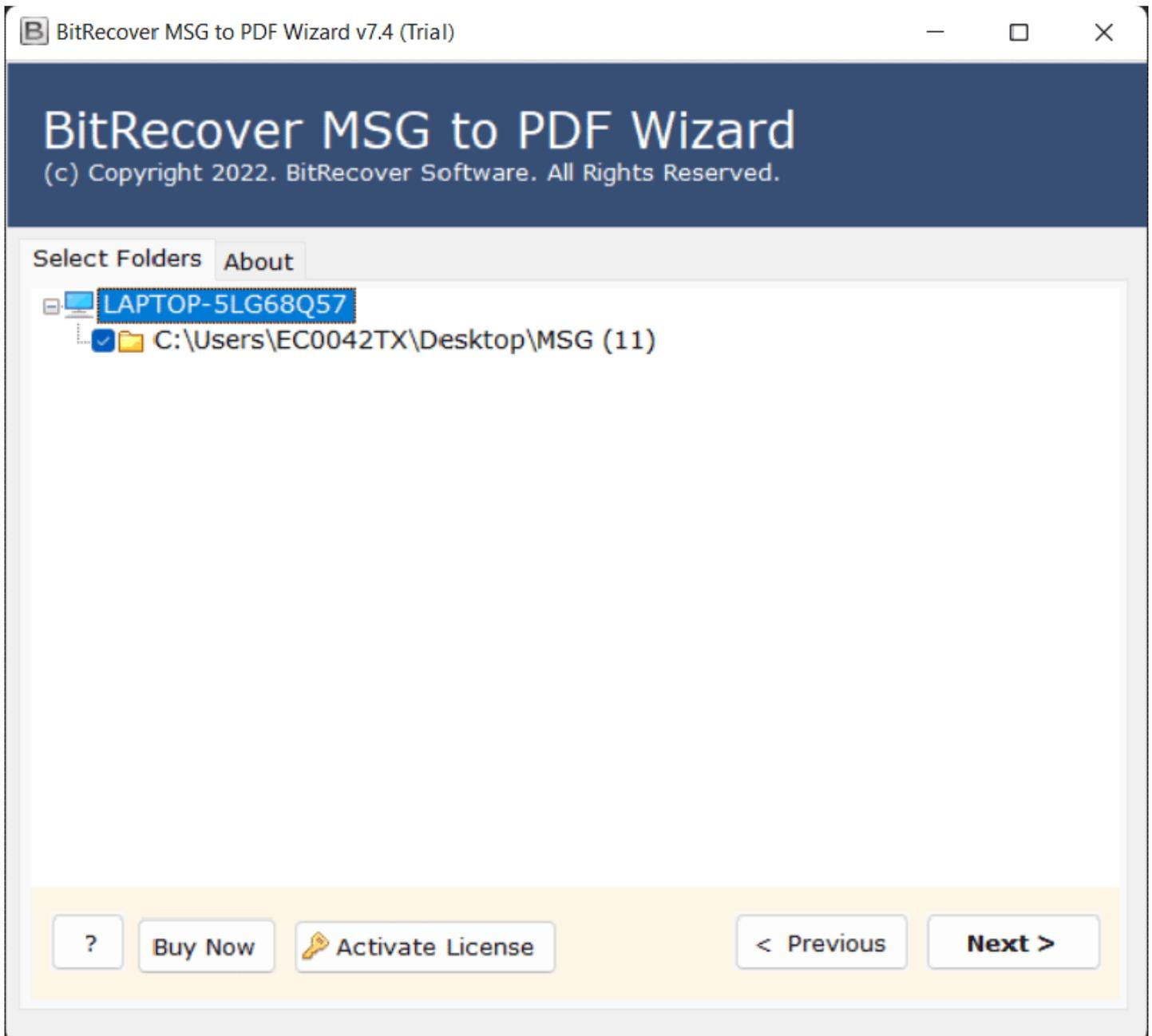
Step 1: Download the MSG to PDF Tool and after opening it, go through the instructions displayed in the software panel.



Step 2: If you wish to upload individual files, click on the **Select Files** option or if you wish to upload folders, click on the **Select Folders** option.



Step 3: Tick the required files/folders and click on the **Next** button.



Step 4: Choose a destination path for saving the converted files. The software provides saving options as well. You can convert your attachments as PDF or create PDF in black and white mode.

BitRecover MSG to PDF Wizard

(c) Copyright 2022. BitRecover Software. All Rights Reserved.

Saving Options About

Convert Attachments as PDF *(Feature Only Available in Pro Edition)* [?]
(This option will allow you to convert all attachments as PDF document pages too)

Black & White Mode [?]
(This option will create non-searchable PDF file in Black & White mode)

Destination Path : C:\Users\EC0042TX\Desktop\BITRECOVER_06-10-2022 

Save Converted Messages in Same Source Folder

File Naming Option : **Original File Name** ▾

?

Buy Now

 Activate License

< Previous

Convert

Step 5: Choose a file naming option as per your requirement and click on **Convert** button to start the conversion process.

BitRecover MSG to PDF Wizard

(c) Copyright 2023. BitRecover Software. All Rights Reserved.

Saving Options About

Convert Attachments as PDF *(Feature Only Available in Pro Edition)* [?]
 (This option will allow you to convert all attachments as PDF document pages too)

Black & White Mode [?]
 (This option will create non-searchable PDF file in Black & White mode)

Exclude Meta headers
 From To CC BCC Subject Date

Destination Path : C:\Users\Admin\Desktop\BITRECOVER_20-03-2023 12-13

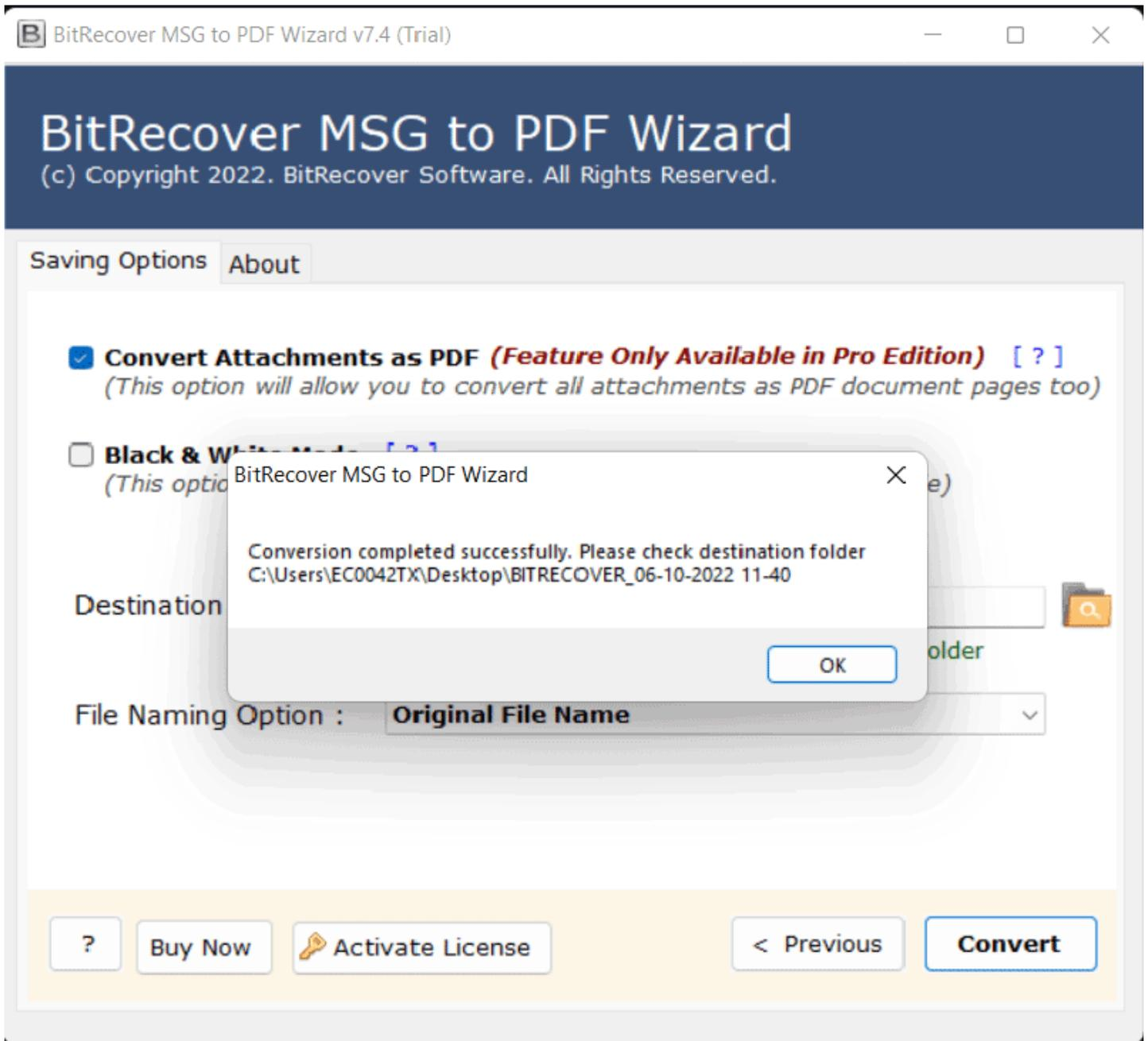
Save Converted Messages in Same Source Folder

File Naming Option :

Advance Mode

- Original File Name
- Original File Name
- Subject + Date (dd-mm-yyyy)
- From + Subject + Date (yyyy-mm-dd)
- From + Subject + Date (dd-mm-yyyy)
- Date (dd-mm-yyyy) + From + Subject
- Date (yyyy-mm-dd hh:mm:ss) + From + Subject
- Date (yyyy-mm-dd-hhmm)
- From + Date(yyyy-mm-dd-hhmm)
- Date (mm-dd-yyyy) + Subject + From
- Date (yyyy-mm-dd) + From + Subject
- Auto Increment

Step 6: Once the conversion has been completed successfully, you will get a prompt message informing you about the successful conversion as well as the destination path where the converted files have been saved.



By following the above 6 steps, you can seamlessly convert your MSG files into PDF format using this MSG to PDF tool. The software's intuitive interface ensures that even users with limited technical expertise can navigate the conversion process with ease. Its compatibility with various output formats makes it a versatile choice for users seeking to manage their MSG files across different platforms.

Conclusion

Thus, whether you are preparing emails for legal purpose, archiving or sharing, this tool offers a reliable and user-friendly solution. A notable feature of this software is its ability to maintain the original formatting and structure during the conversion process, ensuring data integrity. Additionally, the tool supports batch conversion, allowing you to process multiple MSG files simultaneously, thereby saving time and effort.