

Who We Are and What We Do

The Cora platform delivers Strategic Portfolio and Project
Management software that gives enterprise organizations real time
visibility and complete control and governance over their projects,
programs and portfolio.

With offices in the US, UK and Ireland, we work with customers in more than 50 different countries to help them manage projects worth over \$100 Billion.

Operating in every sector of manufacturing and throughout the services industry, our customers include: Honeywell, Automated Logic, Boston Scientific and AbbVie.

Our customers use the Cora platform to consolidate their data, streamline processes and maximize their margins and revenue.





















Honeywell



NEW LOOK





Teleflex*







Vanguard



The Value Cora Delivers

Cora provides enterprises with the power of predictability by consolidating project and program data, standardizing processes and connecting costs, resources and budgets. This gives you visibility and control over your financial performance.

A dedicated customer success team works with you to drive best practice and to ensure you get the maximum value from the platform and its solutions.



Enterprise-wide Visibility and Consistency

Digitize your portfolio, programs and projects and streamline your processes to create a standardized work process that delivers operational efficiencies across the enterprise.



Controlled Governance and Compliance

Get complete control and governance across your programs and safeguard your enterprise with secure document management, logical workflows and automatically generated audit trails.



Better Margins and Profitable Growth

Ensure projects and programs are delivered on time and on budget by optimizing your resources and deploying your workforce more effectively, to increase growth, boost profits and maximize margins.



Control Tower

Actionable Insights Across Your Enterprise

Cora connects complex ecosystems, streamlines processes and centralizes data providing the complete control, governance and insight required to track performance and protect margins, effortlessly, from quote to cash.



4

Cora Delivers Measurable Results

\$200m

Reduction in cost overruns

2%

Net-recovered margin

55%

Reduction in forecast volatility

\$250m

Change order revenue

30,000 foot

The bird's-eye view

10hrs to seconds

Time saved on reporting



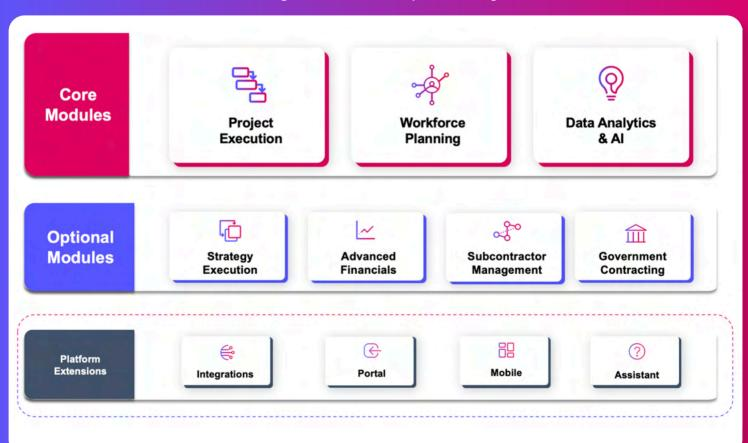
One Integrated Platform

Our versatile software platform meets your every need. The core modules provide the PPM essentials to automate your project management office, giving you the ability to plan, execute and evaluate your projects and programs.

A suite of optional modules provide you with an SPM solution to optimize strategic capabilities and track progress. While giving you the tools to improve project selection and prioritization, and measure benefits against your business plans.

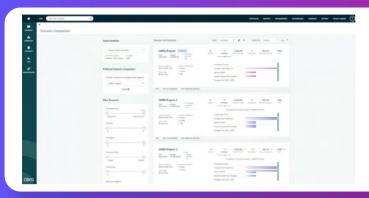
Your data is consolidated, your processes are streamlined and all your business units are connected, ensuring your data is reliably consistent.

Everything is seamlessly integrated into one system, giving key stakeholders that bird's-eye view of the portfolio and providing you with actionable insights to protect margins and increase profitability.



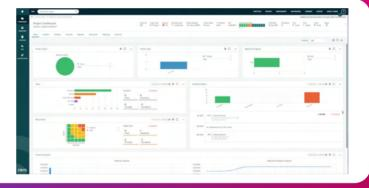
ć

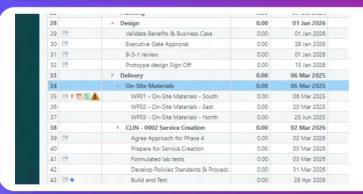
Platform Capabilities Include:



The **Strategy Execution** module provides you with scenario comparison tools to explore any number of what-if scenarios, allowing you to visualize potential changes to resource allocation and improve decisions around project selection and prioritization.

The **Project Execution** module gives you a suite of tools that enable you to precisely track and control every stage of your project's lifecycle, and includes Work Breakdown Structures, risks/opportunities management and timesheet and expenses functionality.





Supply Chain Sync eliminates project overspend by highlighting delivery issues early and provides you with tools to link delivery dates for parts and materials to tasks. All data gets updated in real time and is visible across the integrated schedule.

The **Workforce Planning** module provides you with the tools to match resource demand with capacity planning more effectively, helping you to generate the maximum ROI from your assets and resources.

# 1 - Nyt Royal Repairing Repairing This Stational										halting-Speculional	Dealess brough Dy	of Carolina
Resource Allocation *Outs Warrhouse		100	to August type • Austrapase (hagan 🐞 15	Confidential 1	logari Manager See Daviso MBCS	Figure States S-1s • Green 25.61		in our house	1.1	to the bear	to:
Home Days Dates Annium Schedule	Transitis Registers	Governor A	porting Diserti									
AND ADDRESS OF THE PARTY NAMED IN	NAME OF THE OWNER OWNER OWNER OF THE OWNER OWNE											
Calculat Man 2-10-1	stated or Debute	10							Sepret RIS	Reported At Att	total AT Approach	this flapected
1000	99,0273479	500,1400	6007230	5100.7500	25307430	407/5/8	55,007,000	9077485	6.0011000	689/100	6307130	V16/81/
200	DEMAND ALLOCATION	h=304	16.207	No 2024	Apr 2504	No 208	Arr 2004	A/2534	Aug 2004	Say 2534	04250	No.3
3 Nette Mogett	100,430	≠ 100/100	V100/100	2001100	10/10	100/100	100/100	170,7450				
3. Promity/secti	5007100						589/180					
V. Project Controller(1)	2010/100	529/100	200/100	A001100	A2011/05	A007100	A001/100	2907130				
→ Pojectivitele 1	200/100	179,7136	281188	4307100	480/100	430/130	4007100	2507130				
A No. Principality		86. 1.00	AA 130	AA. 1,50	AL 100	AR 100	M 100	AL 130				
v Aspertigion III	9500/940	W2001200	2867939	430/100	19961108	50,7170.00	36361-236	59171.10				
V hjetsjer		P28108	2867108	430/100	871/100	A30/230	4007330	0.80,71.10				
A fetherigtor, the shellengted			AL 0.00	AA. 130	AL 100	AL 188	ML 100	AL 1.10				
							400 1.00					
Major Project Squares No. Country UK.					A301'030	6717600	4007000	540,100				
Major Project Signatures No. Country Stri.					671/1000	400/000	4007000	046/100				
Major Project Sources of the Country Strice	517/600				0017000	400/600	4007000	545/500				

