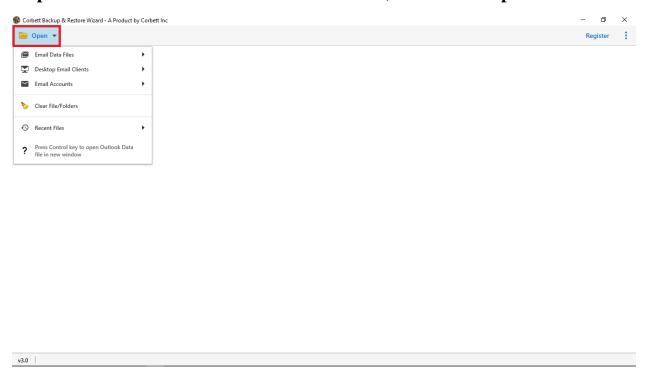
## **Corbett Email Conversion Tool**

Professional Software to convert any emails into different file formats

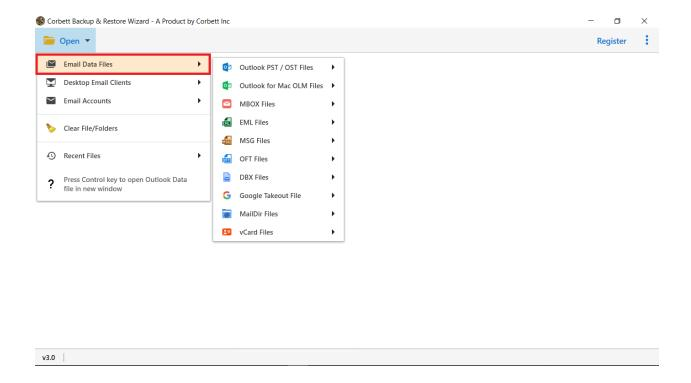
This advance software allow you to convert your emails from any sources to your account easily. It provides you many export options where you can save your data from any formats including email files and document files. The process is very simple as you can upload your emails from the files or directly sync your email account.

Visit the Official Page: Corbett Email Conversion Tool

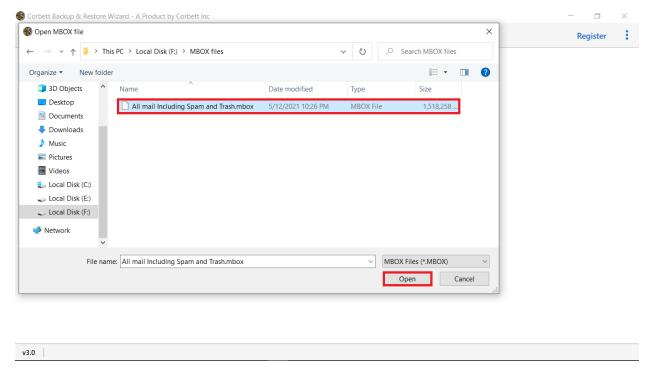
Step 1: Download and install the software. Then, click on the Open button.



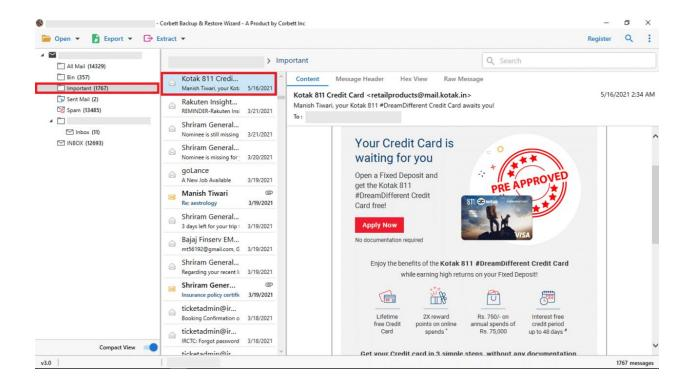
**Step 2:** If you have files that contain emails which you want to convert. Click on the **Email data Files** and **choose an option** from the list of the files.



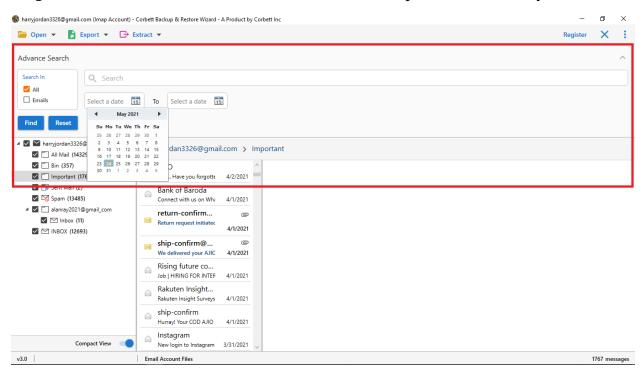
**Step 3:** Browse the location of the files and open them in the software.



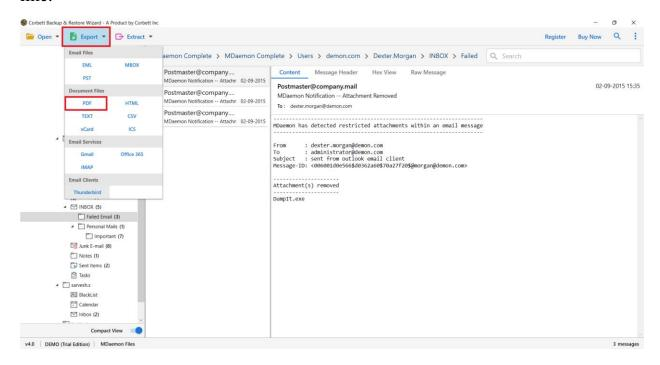
**Step 4:** After opening your emails, **preview** them.



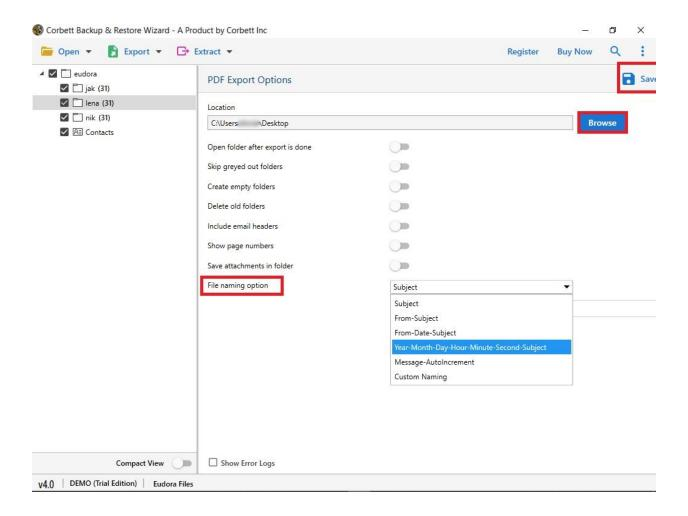
Step 5: Click on the Search icon and use the filter options to sort out your emails.



**Step 6:** Then, at the top, click on the **Export** option and **choose any option** you like.



**Step 7:** Provide the destination path by clicking the **Browse** button. Then, click the **Save** option.



## **Conclusion**

This software effortlessly convert your files without affecting original data of the emails. Many experts recommend this tool to export bulk emails securely and quickly.