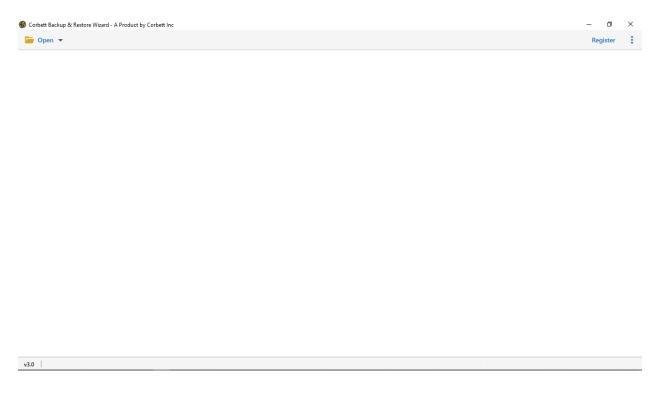
Corbett IMAP Migration Tool

An expert solution to directly migrate an IMAP account to another in an easy way

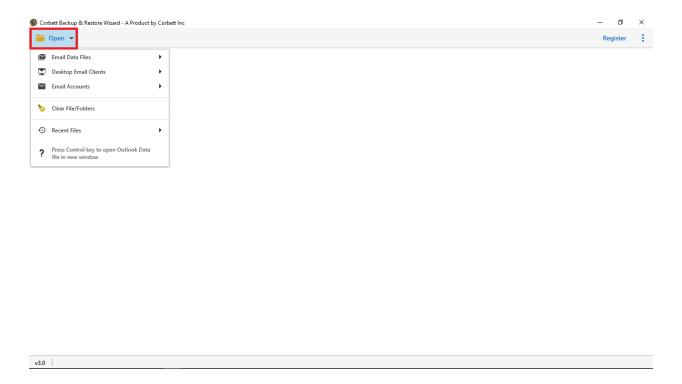
If you are having problems transferring your data from your email account? This software uses IMAP server to move your entire mailbox with attachments and email attributes. You can use this utility to do direct IMAP to IMAP account transition in just a few minutes. The IMAP email migration is available on all the versions of the Windows OS. So, download it and enjoy its features.

Visit the official page: Corbett IMAP Migration Tool

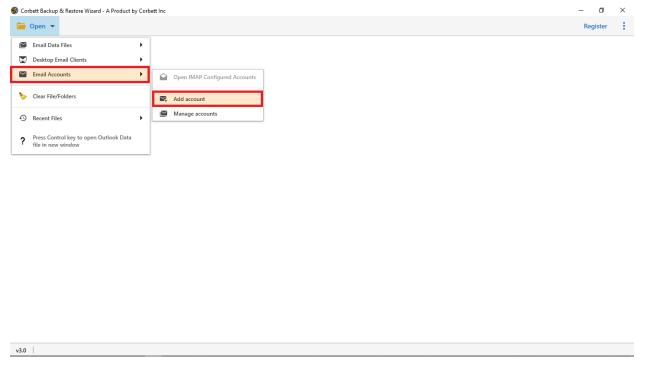
Step 1: Download and Install the tool on your desktop.



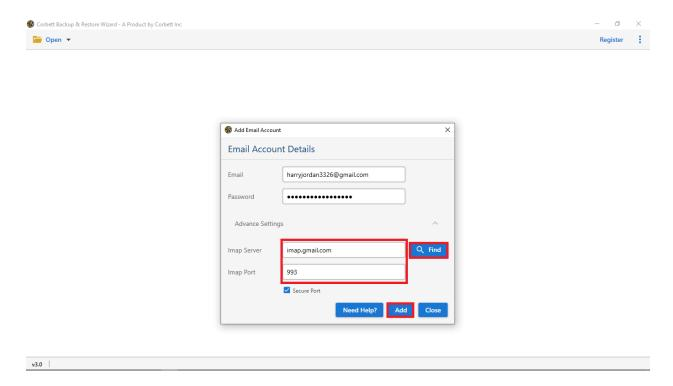
Step 2: Click on the **Open** button to start the process.



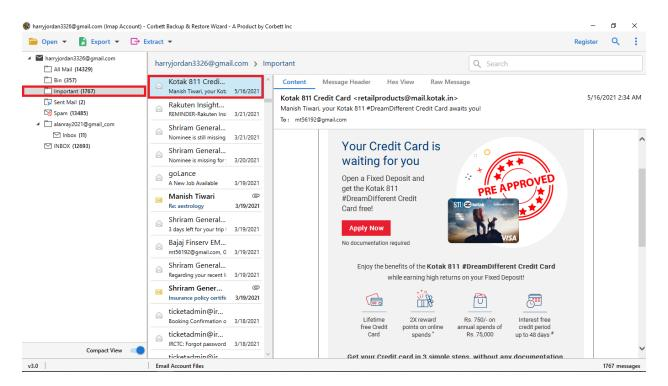
Step 3: Select the **Email Accounts** option, then **Add Account** to configure your account.



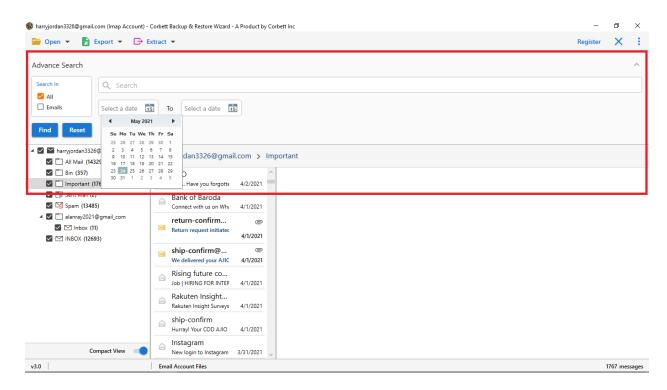
Step 4: Enter your **email address** and **password**. Then, click **Advance settings** to provide your IMAP settings. After that, click the **Add** button.



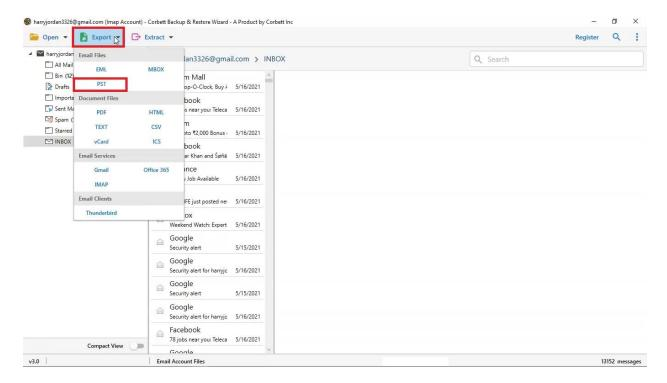
Step 5: The software automatically fetches your data and presents it to you. You can now **preview** the data in different view modes.



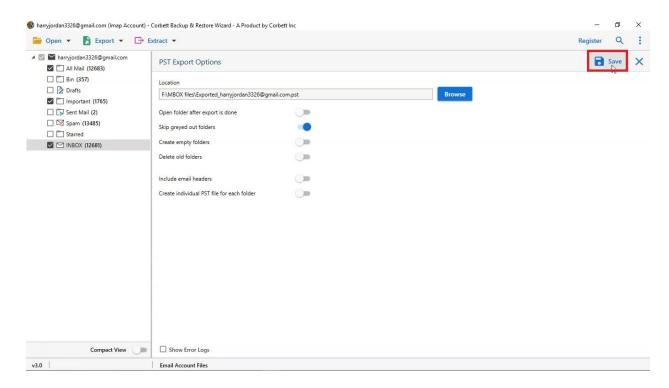
Step 6: You can sort out your data using the **Date Filter** options. Click on the **Search bar** to apply the filters.



Step 7: Now, select the **Export** option at the top and click on the **option** which you need.



Step 8: Choose a location by clicking the **Browse** button and apply the options given below. Lastly, click the **Save** button.



From these steps, you can effortlessly migrate your emails with complete attachments and attributes. This way, you can also transfer multiple mailboxes without any issues.

Conclusion

This utility will make your migration process easier, as it directly moves your emails to your account. Whichever account you use, if it is IMAP-enabled, then the program easily configure and auto fetches your data. So, it is a great tool for IMAP to IMAP migration without any issues.