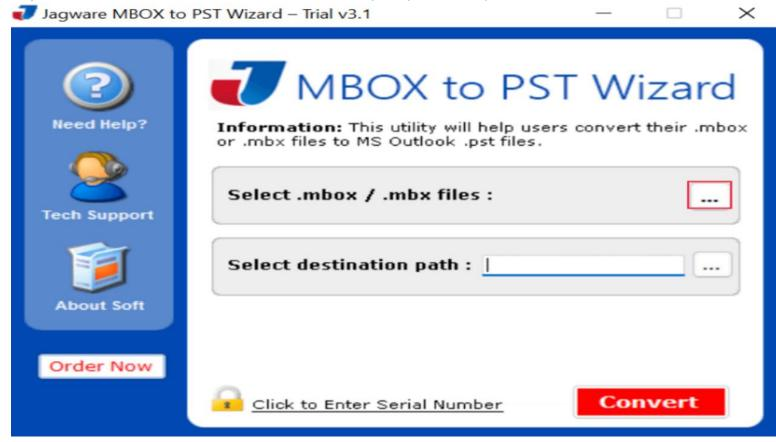
Jagware MBOX File to PST Converter

Amazing Utility to Batch Convert MBOX file to PST format

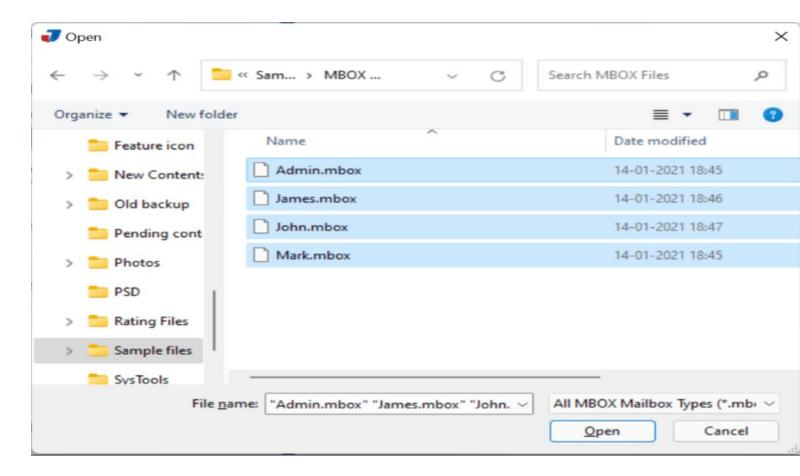
Jagware MBOX to PST File Converter allows the conversion of multiple MBOX files in batch while maintaining all email metadata as found in the MBOX files. It creates a single PST file that contains all the MBOX files.

Visit the official page: <u>Jagware MBOX file to PST Converter</u>

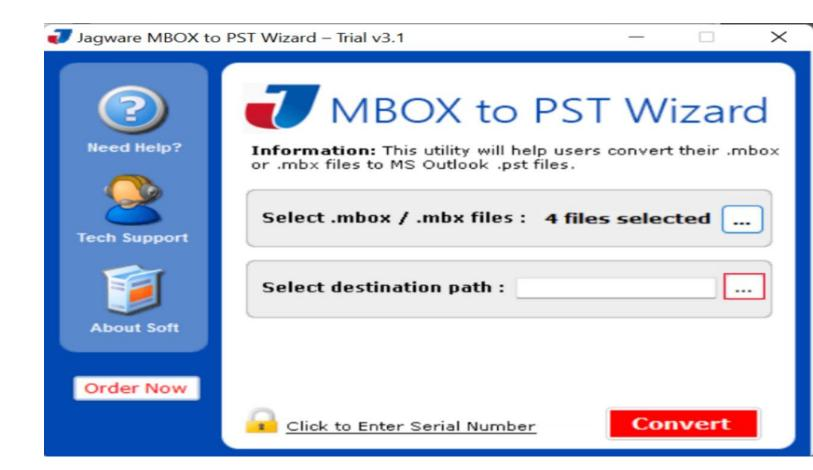
Step 1: Download and install MBOX file to PST Converter on your system then open it.



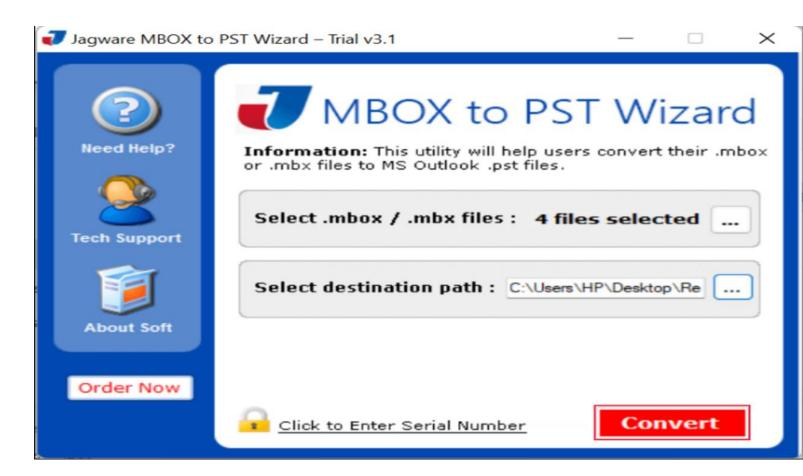
Step 2: Click on select MBOX/MBX Files to browse MBOX file.



Step 3: After clicking on open, click on destination path to choose output PST file location.



Step 4: Click on Convert button to start Convert MBOX file to PST format.



Step 5. Software shows you live conversion with mailbox folder name.





By following this procedure, you can easily convert any number or size of MBOX files into PST format using Jagware MBOX to PST Converter. This software offers a single-panel interface, making it suitable for users of all levels. It maintains all attributes and does not affect the source MBOX file.

Conclusion

If you want to access your MBOX file in Outlook, share it with Outlook users, or keep a backup copy, Jagware MBOX to PST Converter helps you convert all MBOX files. It creates a single PST file containing all MBOX files, allowing you to organize and manage them easily without complications.