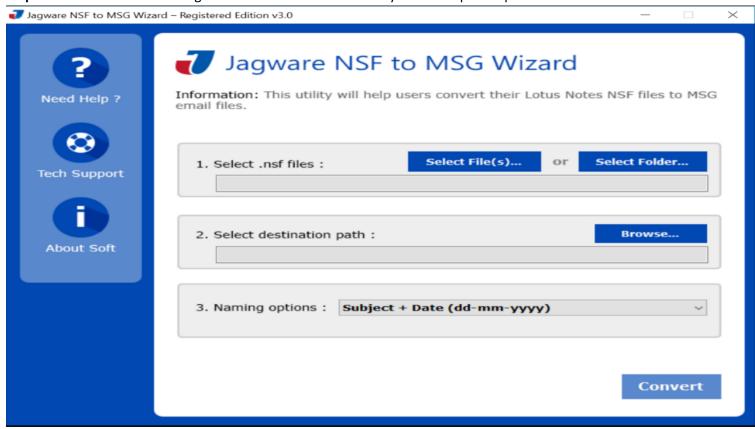
Jagware NSF to MSG Converter

Amazing Applications to Convert NSF to MSG

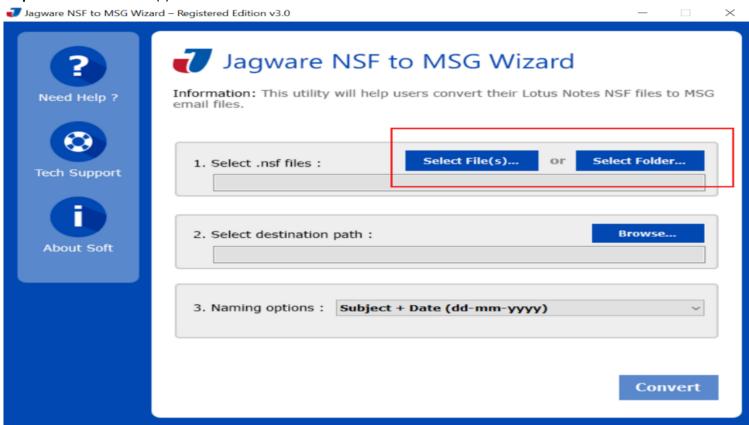
Managing and converting NSF files to MSG with all components such as emails, contacts, calendars, tasks, and all other data available in the NSF file. This software can convert any individual or batch numbers of NSF file and software will create separate MSG file for each NSF email.

Visit the official page: <u>Jagware NSF to MSG Converter</u>

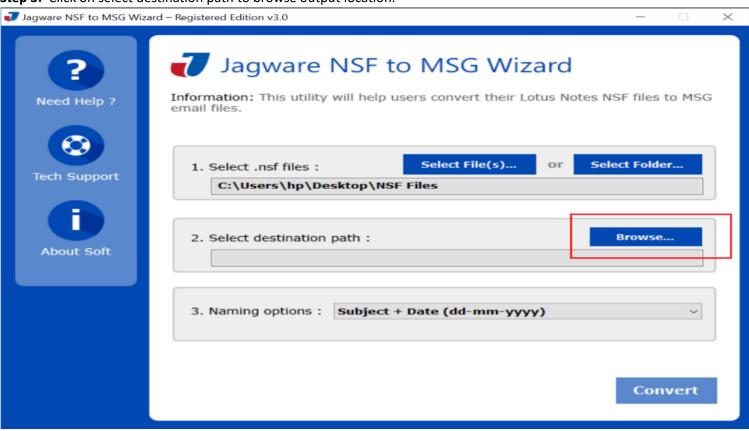
Step 1: Download and install Jagware NSF to MSG Converter on your desktop and open it.



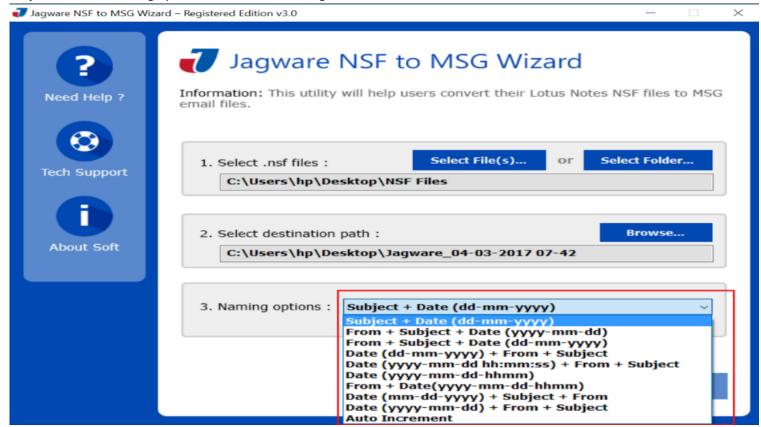
Step 2: Click on Select file(s) or select folder as user needs to convert NSF file.



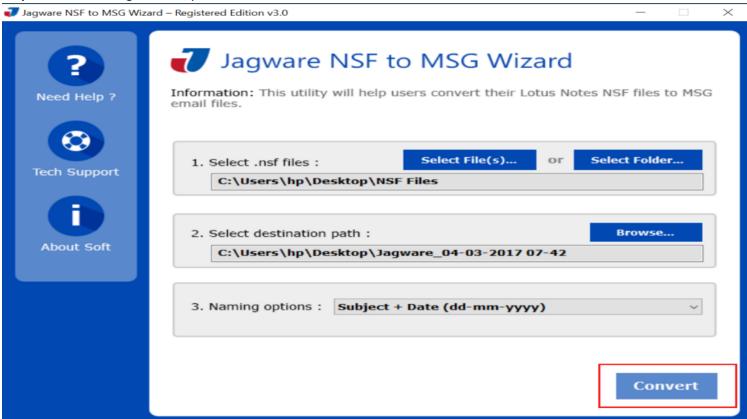
Step 3: Click on select destination path to browse output location.



Step 4: Press on Naming options and select to manage resultant MSG file.



Step 5. After selecting location, press Convert button to start Convert NSF files to MSG format.



By performing simple 5 steps you can easily convert your batch numbers of NSF files to MSG format using Jagware for NSF to MSG Converter. This tool has been specially created with easy to perform interface and creates separate MSG file for each NSF email. It doesn't make any changes with the NSF file and offers fully maintained resultant file with maintained data as appears in the source file.

Summary

If you want to access your NSF file in Outlook, convert it into a MSG file for backup purposes, or share it with another user who is using Outlook, then Jagware NSF to MSG Converter comes into role. It ensures fully maintained results, keeps the NSF file unaffected, and creates a separate MSG file without altering the original NSF file.