


# 



# Enterprise Data Marketplace

# Lingaro is an Agile Data and Analytics Disruptive Innovator

We help companies gain competitive advantage

through **faster**, **better** and **smarter** decisions enabled by Data and Analytics solutions





Data Warehousing



Cloud Solutions



Big Data & IoT



Intelligent Automation



Data
Science &
Machine
Learning



Visual Analytics & Data Discovery



**Enterprise** Reporting



Custom Apps



Adoption-Driving User Experience



eCommerce



Mobile Responsive Design




Lingaro's agile approach [..] in combination with the delivery of disruptive innovations has transformed the way we build Enterprise Business Analytics Solutions [..] and translated into an increased speed of delivery while improving quality and cost at the same time.

Director of BI & Analytics, Fortune 500 company


# Data Driven decision-making

#### Business challenges



#### Unlinked data silos

Large amounts of data distributed among different groups and stored in various systems results in long time-to-insight.



#### Disparate analytical systems

Lack of data centrally accessible to all employees. Data stored on individual desktops is not available to teams.



#### **Data volatility**

Slow management infrastructure integration of new data sources results in low data usage efficiency.



#### Poor awareness of available data

Users often fail to leverage the data at their disposal completely or efficiently.



#### Lack of governance

An unstandardized, unautomated, repetitive, and largely manual approach to dataset management results in missing or inconsistent data.



#### IT bottleneck

Data efforts driven largely by the IT department do not account for business users' needs and typically result in lags or inefficiencies.



### Road to Data Democratization

Access to data for decision-makers



Marketers, analysts, and executives needed data to make business decisions, but they had to obtain that data via the IT department.

With an Enterprise Data Marketplace, individuals with all levels of ownership and responsibility have access to data to support their decision-making.

By 2020, organizations that offer users access to a curated catalog of internal and external data will realize twice the business value from analytics investments than those that do not.

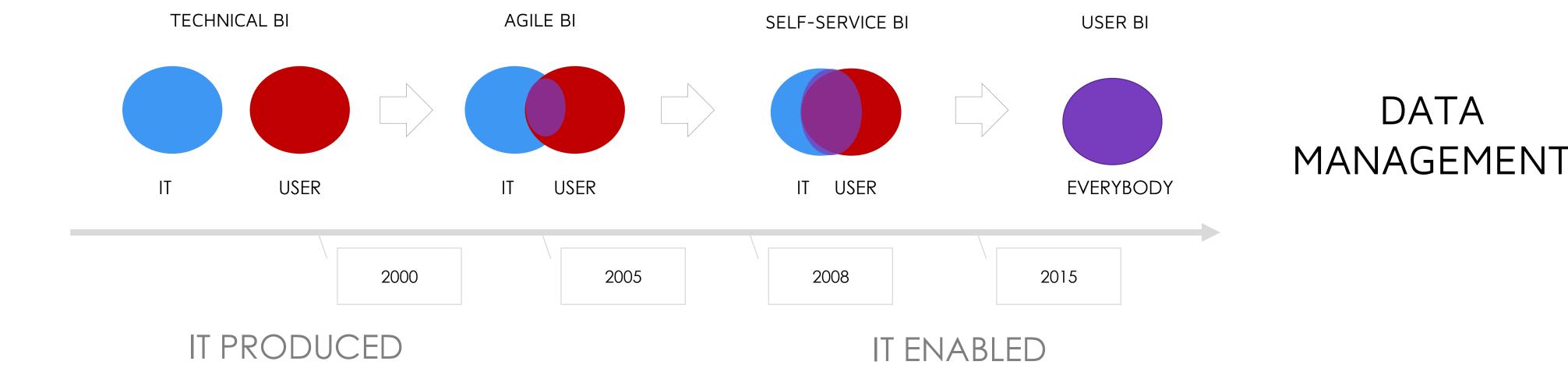
Gartner

Key executives globally spend 70% of their time finding data and only 30% analyzing it.

**IBM** 

DATA

BUSINESS INTELLIGENCE



### Holistic approach to Data Democratization

Empowering business users with consumer-like data management, data discovery and actionable insights

#### **UNLEASH THE DATA**

Ensure that data is available to all employees

#### **CONSUMER-LIKE CONSUMPTION**

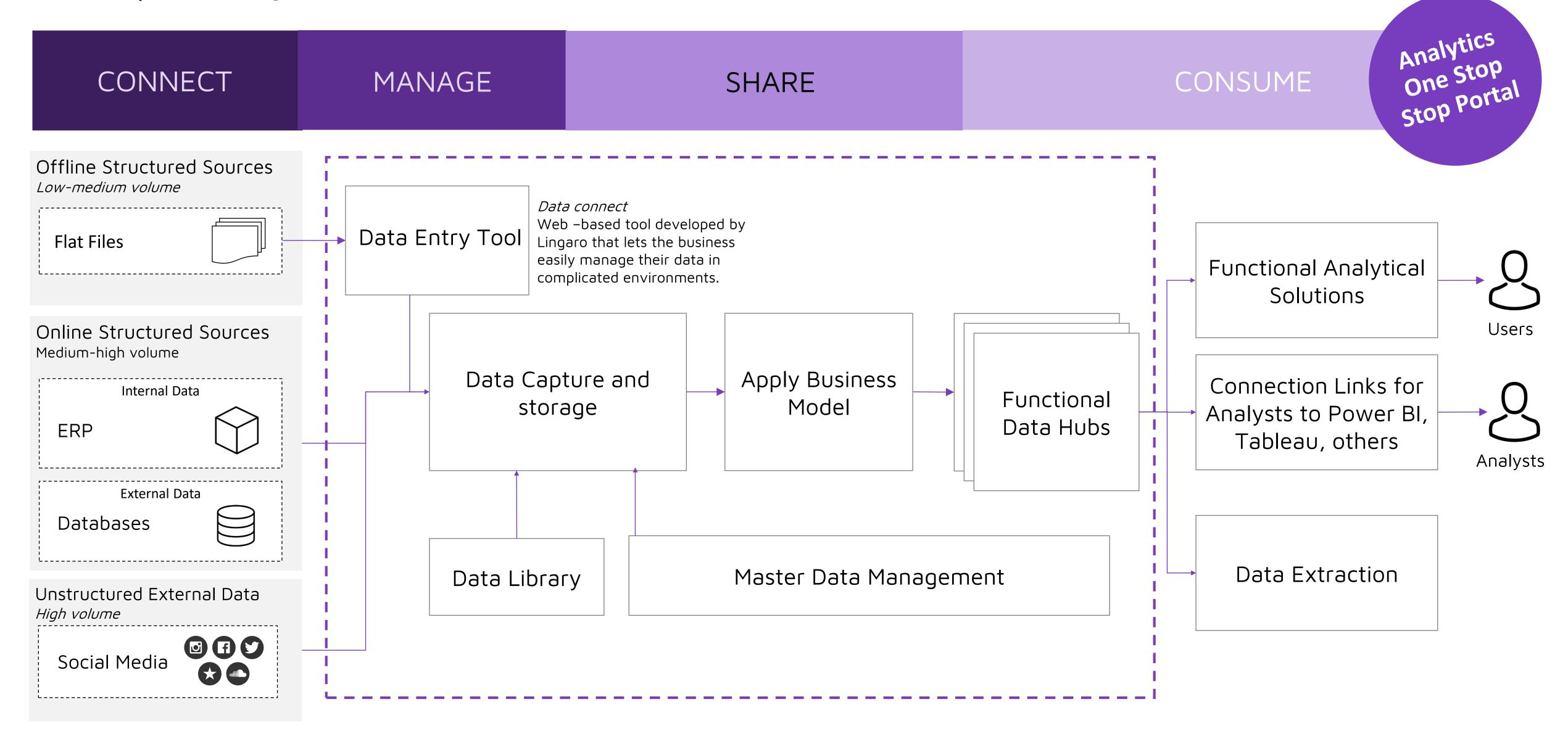
Empower everyone to understand and analyze their data

The Empowered Employee



				OBJECTIVE	SOLUTION
	Data connect			Connect the data (both online and offline) so it can be made available to everyone	User Data Entry Tool
		e data		Make the data trustworthy and secure	<b>Intelligent Data Mgt</b> Enterprise Metadata Mgt
		Manage data		Ensure data is accessible to every employee in the organization	Data Catalog Unified Semantic Layer Enterprise Marketplace
Solid data four	ndations		Consume data Self-service	Deliver solutions which make data consumable by everyone in the organization	One Stop Portal  Data Extractor

Conceptual design



Foundations to arm teams with data









# Scalable

The architecture will support the delivery of implementations in different modes from quick Proof of Concepts to solutions which can scale in data complexity and functionality. The architecture should also allow quick transitions from one mode to another.

### **Fast**

The target platform will support the quick ingestion, processing, storage, and consumption of data as well as short development cycles to deliver quick insights. Fast iteration leverages quick feedback to help design and build the right solutions.

## **Flexible**

The platform supports the possibility to make quick changes in response to user feedback. Changes should be made in a matter of days.

#### Business benefits






#### Cohesion

There are no data silos. Free flow of data and information.



#### **Visibility**

Full visibility on data and data owners across the company thanks to a Data Catalog



#### Integration

Business users can access the tools they need to find and work with data with an intuitive one-stop portal. Everyone in the company can become dataliterate.



#### Governance

Data governance and security help keep data fresh and consistent.



#### Stability

Easy connection to new data sources allowing quick usage of newly added data.



#### **Democracy**

Everyone is responsible for data and decisions around it.

Placing self-service business analytics platforms in the hands of every business user empowers them to make better decisions and add more value.

Success story – CPG industry

# O

#### Challenge

Data stored in various systems and separately distributed across business silos.

Lack of centralized access to data.

Repetitive, manual data extraction.

#### **Objective**

Define and deliver an approach to onboard datasets to the EDM in a way that will allow for **fast, flexible and scalable** implementations, from data ingestion to **analytical consumption in Power BI** or another analytical solution of choice.

#### **Solution**

Fast, agile development with changes delivered in 2 to 3 days
Fast data processing supporting quick availability for reporting
Scalable architecture that supports the ingestion, processing, storage and reporting of all data types:

- Flat files: csv and excel files
- Data from enterprise sources: ERP
- Data from other database sources
- Small, medium and high-volume data
- Structure and Unstructured

**Highly performing frontend solutions** in Power BI or other data visualization solution. Interaction with reports can be done in a maximum of 5 seconds.

Success Story – CPG industry

#### **Benefits**

All data stored and accessible in one place.

Easy way to find business data owner.

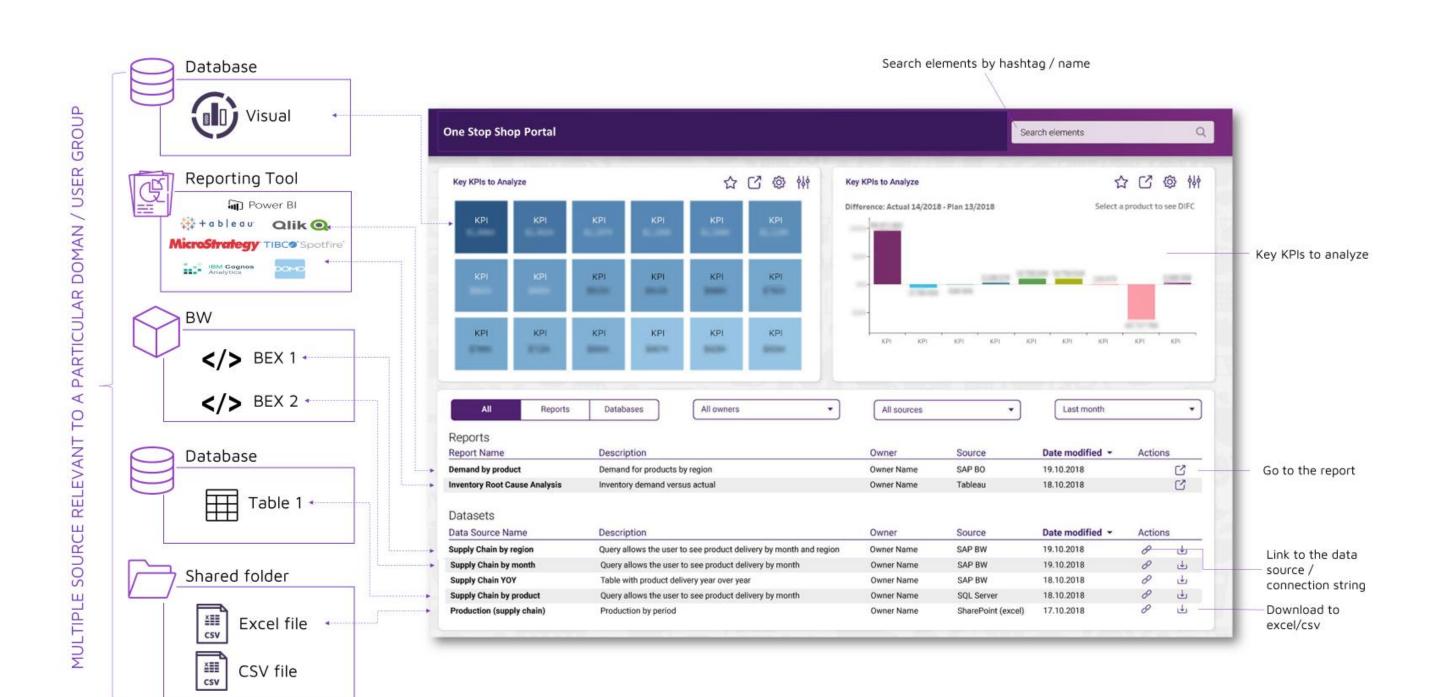
Fast way to add new excel data sources via Data Connect.

User-friendly analytics platform allowing fast access to necessary insights.


Built-in Q&A module using Natural Language Processing to asses and answer basic questions like "What were my sales for the past quarter?" faster.







Conceptual design



# Inoaro

# Digitize. Disrupt. Lead.

carlos.navarro@lingarogroup.com

#### Lingaro Sp. z o.o. HQ

ul. Domaniewska 28, 02-672 Warsaw +48 22 825 30 25

#### Lingaro Philippines Inc.,

41F Philamlife Tower, 8767 Paseo de Roxas, Makati City, 1226 +63 2753 8865

#### Lingaro US Inc.,

201 E Fifth St Suite 1900, Cincinnati, OH 45202 +1 513 766 9444

lingarogroup.com