## **MailsWare Yahoo Mail Migration Toolkit**

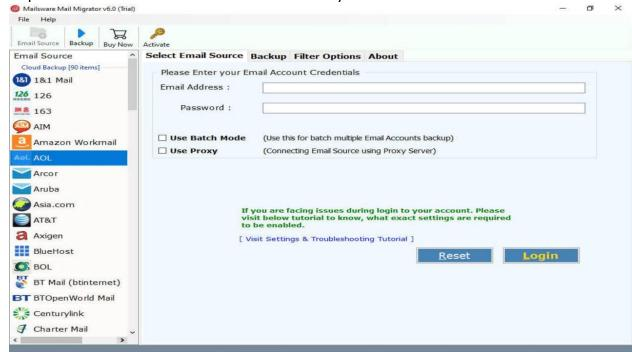
Migrate Yahoo email files to over 25 supported formats without any complications.

MailsWare Yahoo Mail Migration Toolkit is designed for seamless email migration. It supports over 90 cloud and web-based email services and allows businesses to migrate data efficiently while maintaining formatting. With batch migration, file naming options and no file size limits, it's the perfect solution for large-scale email transfers.

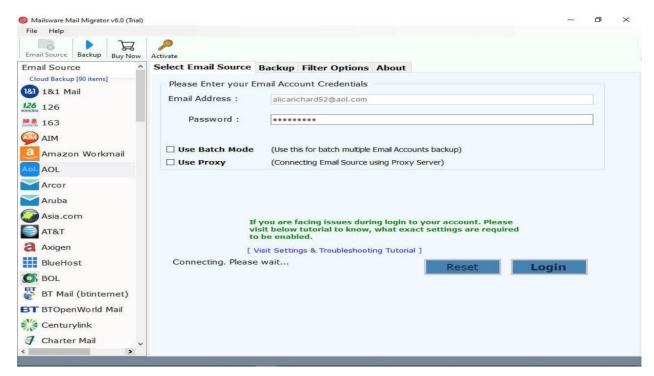
## Visit the official page: MailsWare Yahoo Mail Migration Toolkit

## A Simple Step-by-Step Process for Email File Migration

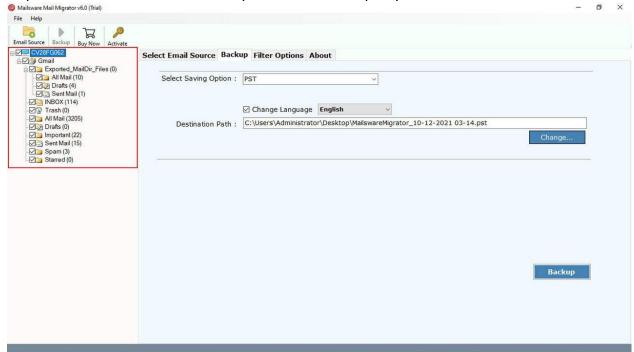
Step 1: **Download** and **run** the software on your P.C.



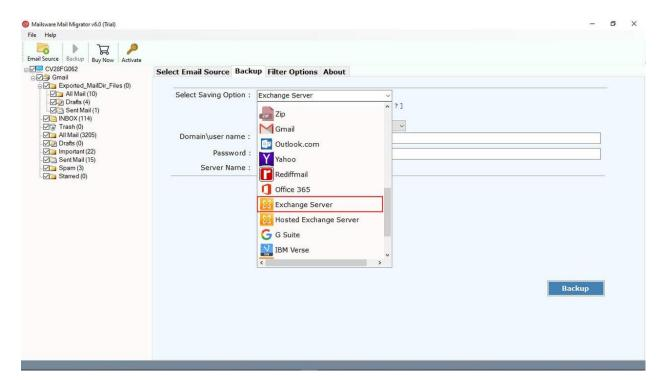
Step 2: Now, **select Email source** and **enter login credentials** in the software panel.



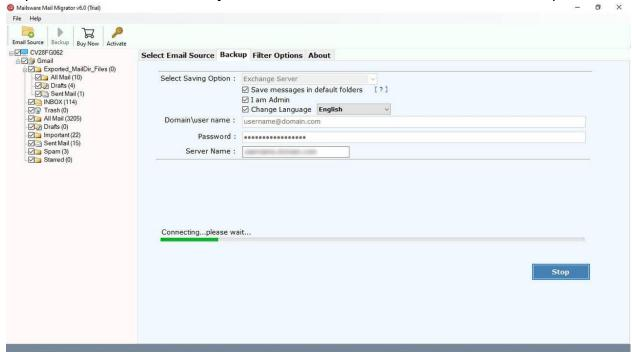
Step 3: Check and uncheck required folders as per your need.



Step 4: Select the saving option required from the list of options.



Step 5: Choose destination path and Click Next to start the conversion process.



After you finish the steps, moving your email files to any format you like is super easy.

## Conclusion

Overall, MailsWare Yahoo Mail Migration Toolkit is hands-down the best option for secure email migration. It handles large batches, gives you filtering tools, and moves emails to other platforms safely.