# **Predisys Analytical Suite**

**Enterprise Quality Control** 



#### **Global Visibility**

- Monitor and improve manufacturing quality of your global supply chain
- Get real-time visibility



#### One Truth

- Multiple suppliers, factories, processes, products & characteristics,
- But only one shared truth



#### Analyze

- Enable users to easily analyze data across products, processes, parts and production sites
- Analyze big data volumes

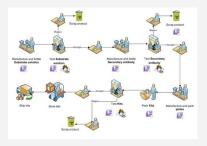


#### Learn

- Explore and learn from historical data
- Find nuances and trends
- Uncover hidden problems



#### Collaborate



- Bridge Product Engineering and Manufacturing with live product inteligence
- Improve NPI process

#### Democratize



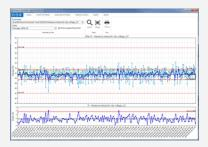
- Democratize the use of Quality Statictics!
- Give all employees access to the information they need

#### **Improve**



- Identify and remove causes of defects
- Miminize variability
- Lower manufacturing costs

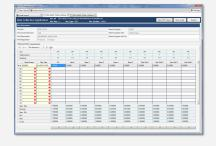
#### Harmonize



- Standardize processes across multiple facilities
- Achieve stable, repeatable and predictable process results

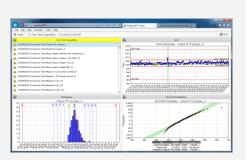
#### **Data Collection**

- Multiple sources and formats
- Manual data entry
- Semi-automatic data entry
- · Fully-automated



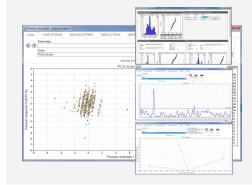
#### Real-Time SPC

- Easy and intuitive interface
- Graphical UI
- Visual and audio alerts
- Monitor & control processes



#### Statistics & Six Sigma

- Univariate SPC
- Multivariate SPC
- Measurement Systems Analysis (Gage R&R)



#### Analysis & Exploration

- Explore and learn from historical data
- Limits Management




# Quality Data Warehouse



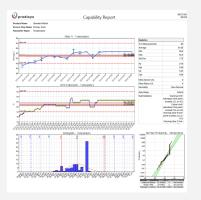
- Data Warehouse for test, inspection and quality data
- High Performance
- Highly Scalable

# Quality Data Analytics



- OLAP Cube for BI
- Contains key aggregated production, quality and statistical metrics

# Quality Data Reporting



Standard and custom reporting functionality

# **Learn More!**

www.predisys.com

# **Predisys Analytical Suite**

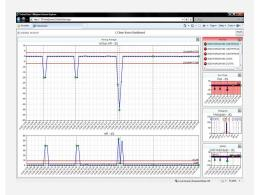
# Comprehensive

# Flexible

## Scalable

#### Standard

- Uni- and Multivariate SPC
- 40+ base charts; infinite combinations
- 100+ statictical indices
- Annotations, SPC rules
- Powerful SPC Engine



- Configurable UI
- Auto-configuration
- Automated
- On-premise or Cloud deployment
- Comprehensive data collection
- Robust integration options with external test systems and applications

- Supports 10 000's of processes, parts, characteristics
- From megabytes to terabytes of test and inspection results
- Load-sharing and high availability-availability configurations
- Multi-site support
- Extends to the Cloud

- Web based interface HTML5
- Microsoft Office
- Microsoft SharePoint
- Microsoft SQL Server
  - Analysis Services
  - Reporting Services
- Microsoft SharePoint



**On-Premise** 

Cloud