

RapidCanvas: Trusted Al solutions that deliver measurable business impact fast

Powered by an Al platform combining Al Agent-led automation with human expertise for reliable business outcomes.

10x

faster time-to-value

80%

lower costs

84%

organizations on track to adopt Generative AI by end of 2025

RapidCanvas results when compared with traditional services-led engagement



27x ROI

MTE-THOMSON improved inventory management and increased operational efficiency by 35%



20x ROI

SFR3 saw a 50% reduction in operation costs and 16% reduction in vendor payment inconsistencies

Choose RapidCanvas Capabilities



Purpose-Built Al Agents

Create tailored Al Solutions assisted by Al agents



Intuitive Canvas

Create Al Solutions with a visual conversational canvas



Reliable Generative Al

Ensure your generative AI is explainable, safe and trustworthy



Integrated Data Hub

Simplify how you access, explore, transform, and act on data



Scalable Enterprise Infrastructure

Comply with Fortune 50 enterprise IT requirements



Continuous Operational Assurance

Ensure optimal performance and continuous alignment with business goals



Arthur Strommer

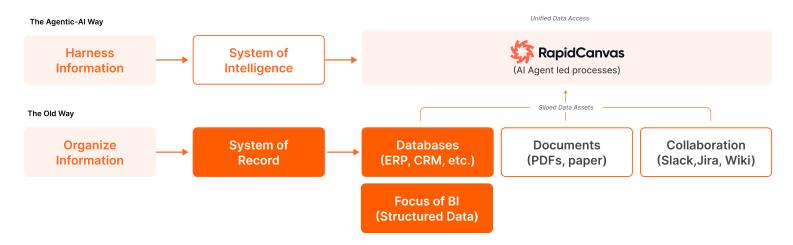
Vice President, MTE-THOMSON



Our vision was to integrate AI into our demand prediction and inventory management processes, anticipating significant gains in these areas. RapidCanvas has been instrumental in turning this vision into reality. The transition from spreadsheet-based models to RapidCanvas's sophisticated AI model has been a game-changer.

Key RapidCanvas Differentiators

Get Intelligence At Your Fingertips - Any Data, Any Source, Any Format

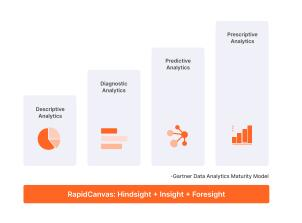


90% of organizational information resides in unstructured data sources, such as Excel files, PDFs, Word documents, Slack messages, and internal wikis—data that isn't stored in traditional data warehouses or databases. Traditional BI tools like Power BI are limited in their ability to incorporate this unstructured information into analysis, insights, and decision-making.

RapidCanvas is designed to bridge this gap by enabling access to both structured and unstructured data, providing a holistic view of your organization's information.

Gain Full Coverage Of The Analytics Maturity Spectrum

Gartner outlines four stages of analytics evolution for organizations: Descriptive Analytics focuses on what happened (hindsight), Diagnostic Analytics explores why it happened (insight), and Predictive and Prescriptive Analytics focus on forecasting future outcomes and influencing them (foresight). While traditional business intelligence tools primarily deliver hindsight, RapidCanvas empowers organizations by offering a complete spectrum— hindsight, insight, and foresight.



Manage the End-To-End Data Journey



RapidCanvas enables comprehensive, enterprise-grade solutions that cover the entire data lifecycle, enabling seamless data orchestration, workflow automation, predictive modeling, and data visualization.

Rated highly by independent research and reviews

Ranking Amongst

Top 200

Data Science and Machine Learning Companies Worldwide

#1 in Key Categories

Partnership excellence

Application versatility

Scalability

Ease of use

#3 in Overall Customer Satisfaction





Gartner






From Fortune 500 companies to mid-market leaders, Al visionaries trust RapidCanvas





















Partners in Our Success









Backed by Leading Investors









Meet the team behind RapidCanvas

The RapidCanvas team brings together subject matter experts, researchers, engineers and operational leaders who have been part of the evolutionary journey of the Al landscape for the last 20 years.

The Leadership team brings together experience from across successful startups and technology market leaders and has been part of 5 IPOs.





