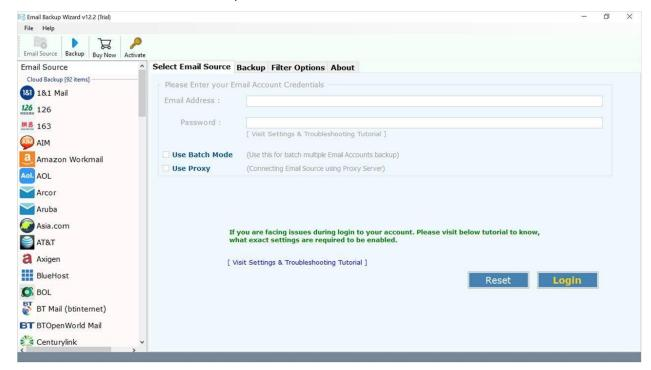
RecoveryTools Email to Image Converter

Convert emails to Image formats from various cloud-based email accounts

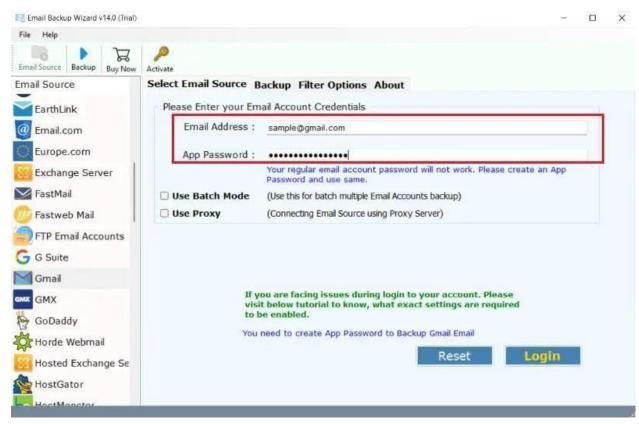
Many users look to convert their complete email data to different saving formats for various reasons. The Email to Image Converter is an ideal solution to convert all your emails along with the attachments, email metadata and email properties like Subject, Date, Sender and Receiver details and more. The advanced tool provides 35+ saving formats and email services options to convert your emails into. It is also capable to save emails from all folders like Inbox, Sent Items, Drafts etc.

Visit the official page: Email to Image Converter

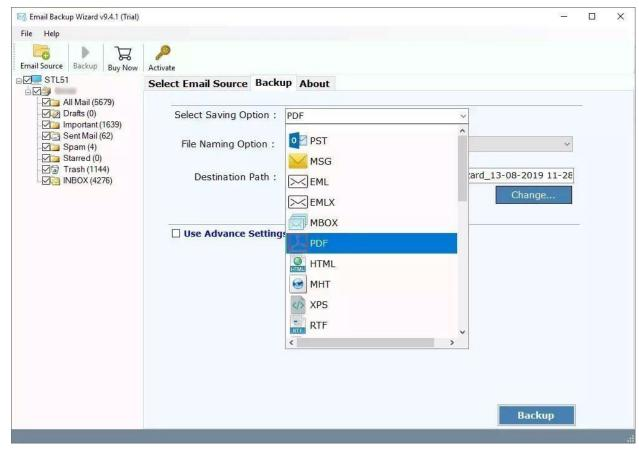
1: Download and run the software on your P.C.



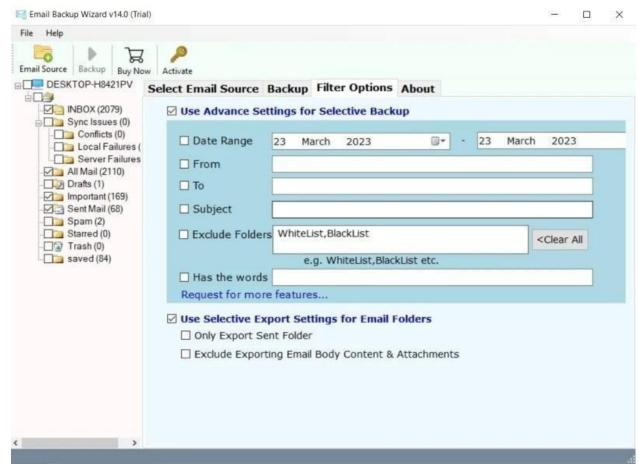
Step 2: Step 2: Choose the desired source and provide the login credentials and click the login button.



Step 3: Select **JPG or PNG** as **saving format** from the list of options.



Step 4: Apply the **advanced filters** and click the **Backup** button to convert email to image formats.



By following the above steps, you can effortlessly convert email to image in bulk. The quick and efficient software allows users to save emails from multiple accounts at one time to save time and effort. The tool also offers selective backup based on a specific criteria like date range, subject, sender & receiver details etc.

Conclusion

The Email to Image converter is a highly efficient tool to save emails from 200+ we based email clients to multiple file formats, web and desktop-based email services. Download the highly efficient software to experience the advanced features of the tool to backup complete email data effortlessly.