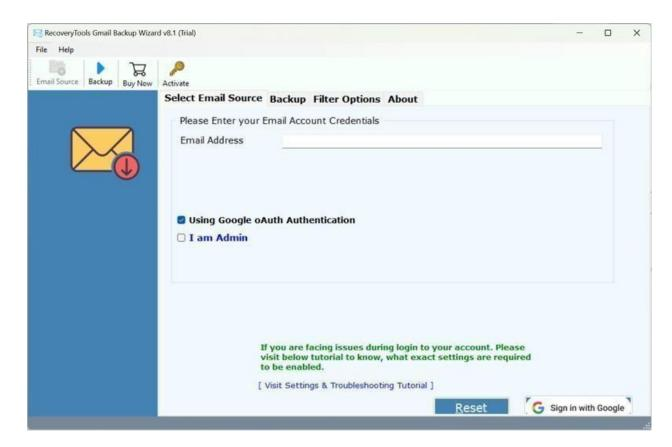
RecoveryTools Gmail to EML Converter Tool

Convert Gmail Email to EML file directly using the expert's recommended software

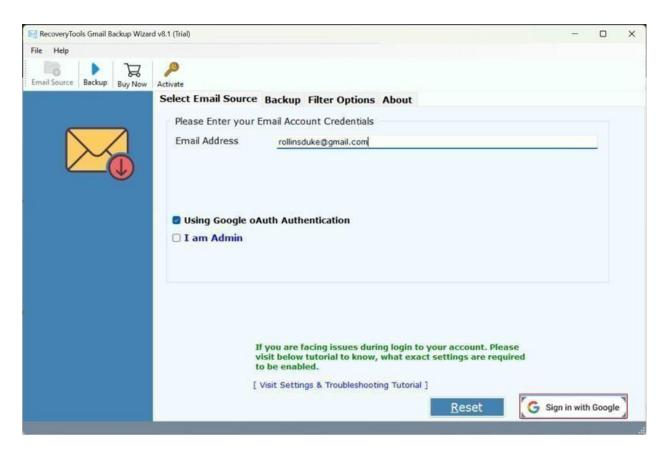
Are you in search of a simple yet effective solution to easily convert Gmail emails, attachments, contacts, and other elements to EML file? We are happy to introduce you to the most effective software. Gmail to EML converter is the one-stop solution for all professional and personal Gmail users who want to export multiple Gmail account data to EML format simultaneously. Users can migrate the bulk of Google emails effectively in one do. Download powerful software to enjoy all its powerful features and simple interface.

Visit the official page: RecoveryTools Gmail to EML Converter Tool

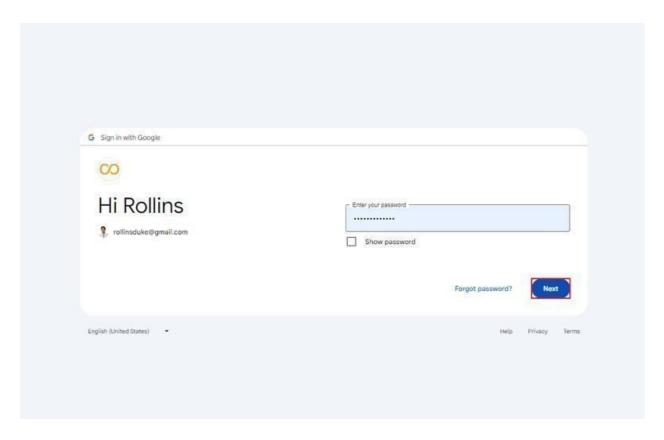
Step 1: Download and Install the software on your machine.



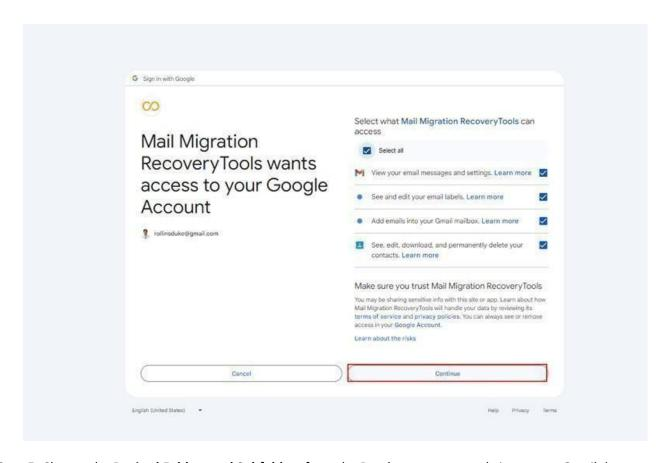
Step 2: Enter your Gmail Email Address and click on the Sign In with Google button.



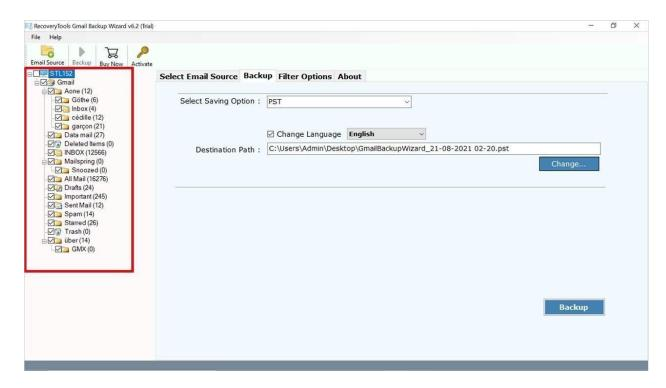
Step 3: Type your **Gmail Login Password** wisely and hit the **Next** button.



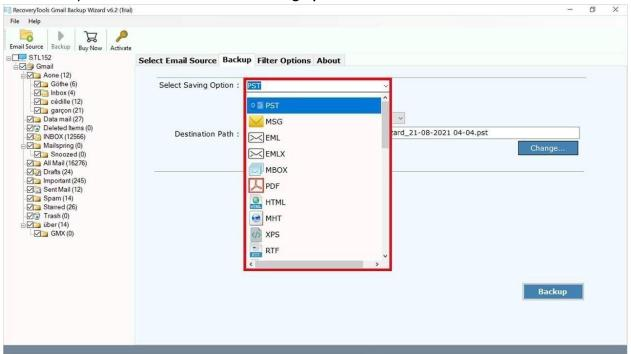
Step 4: Click on **Select All to grant necessary permissions** and tap on Continue.



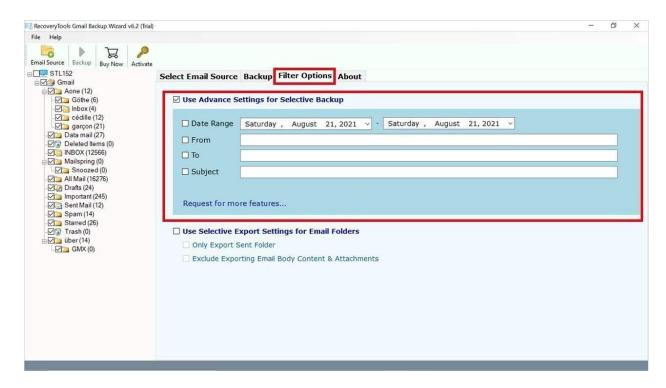
Step 5: Choose the **Desired Folders and Subfolders** from the **Preview** to export only important Gmail data.



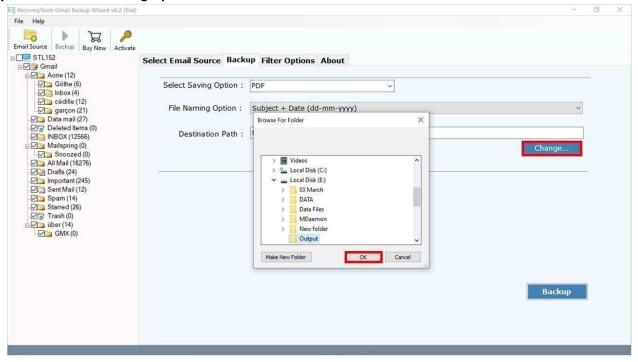
Step 6: Select any file format like EML from the Saving Options.



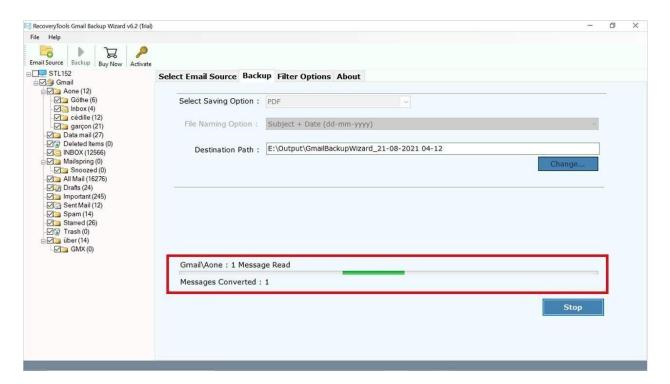
Step 7: Use **Filter options** such as **Date range, From, To, etc** to sort and categorize data based on your need.



Step 8: Select a File Naming Option and choose a Destination Path.



Step 9: Lastly click on the Backup button to convert Gmail email to EML format and wait for the result.



That's all you have to do convert all Gmail emails to EML file including attachments, contacts, and calendars instantly without making an effort. Navigate to the chosen destination path to see your backedup Gmail emails.

Conclusion

The software provides a straightforward process for an easy and effective Gmail to EML conversion. Users need to follow a few simple and quick steps to get the desired backup. The powerful tool keeps the user's data 100% safe and maintains the original folder hierarchy. It is trusted by professionals who use it to make their Gmail data accessible across various platforms even without having internet connection.