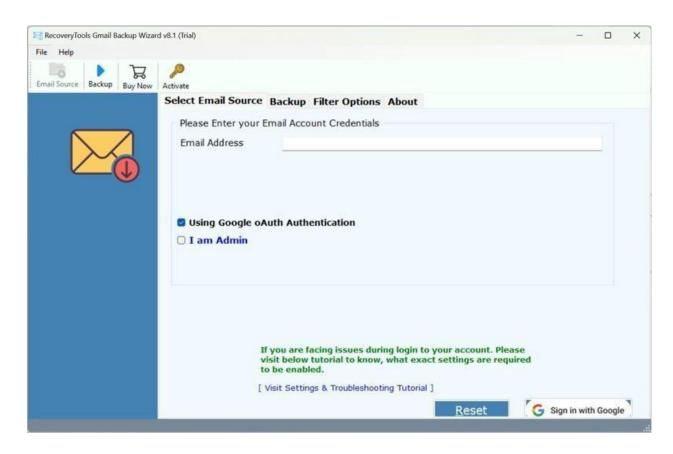
RecoveryTools Gmail to Office 365 Migration Tool

Migrate Gmail to Office 365 directly using the expert's recommended software

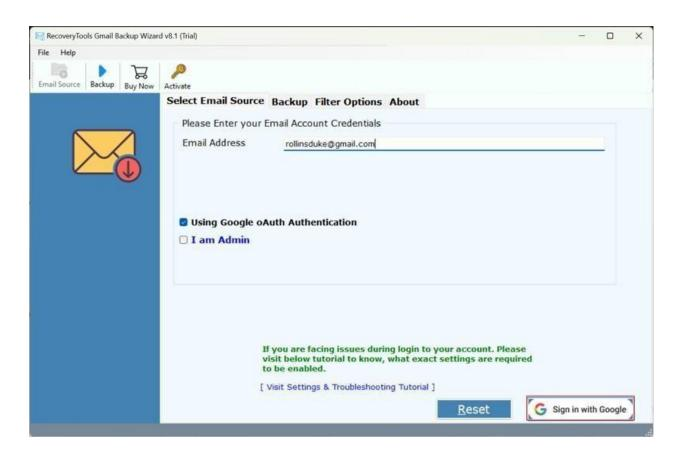
Are you in search of a simple yet effective solution to easily migrate Gmail emails, attachments, contacts, and other elements to Office 365 account? We are happy to introduce you to the most effective software. Gmail to Office 365 migration tool is the one-stop solution for all professional and personal Gmail users who want to migrate multiple Gmail account data to Office 365 simultaneously. Users can migrate the bulk of Google emails effectively in one do. Download powerful software to enjoy all its powerful features and simple interface.

Visit the Official Page: RecoveryTools Gmail to Office 365 Migration

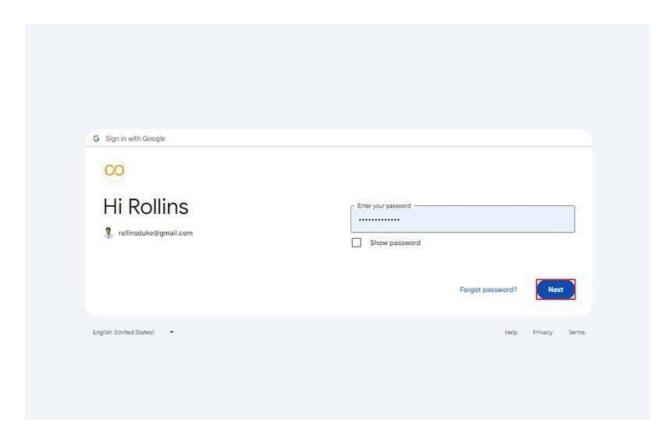
Step 1: Download and Install the software on your machine.



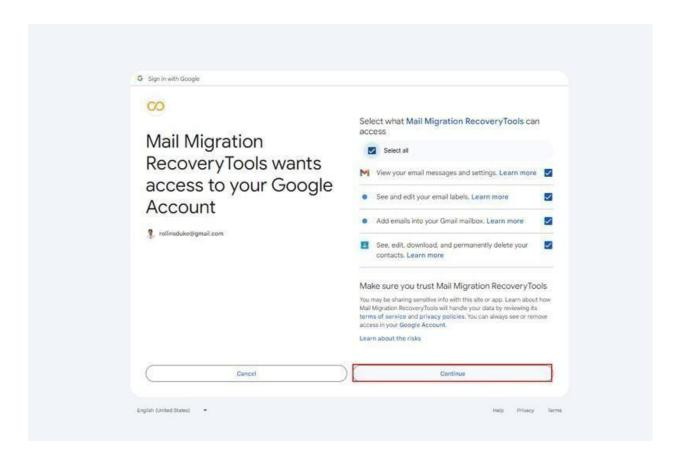
Step 2: Enter your Gmail Email Address and click on the Sign In with Google button.



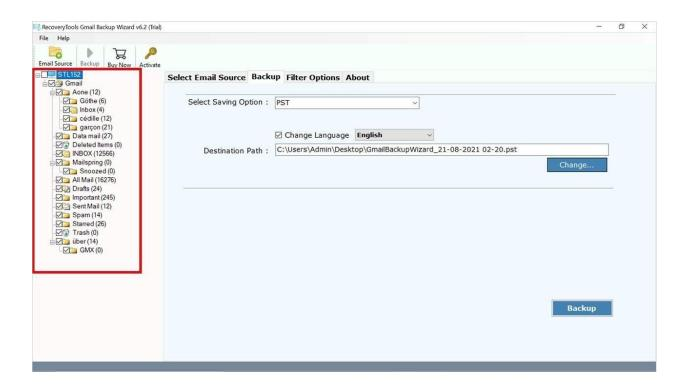
Step 3: Type your Gmail Login Password wisely and hit the Next button.



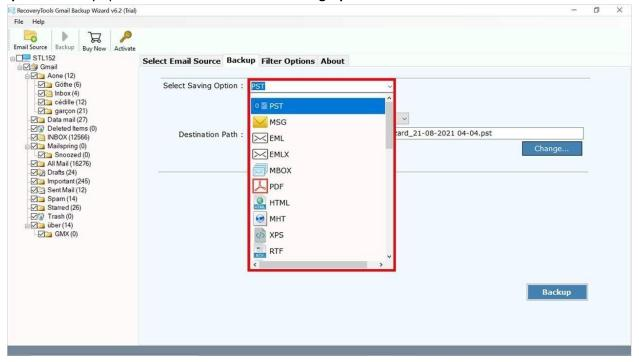
Step 4: Click on **Select All to grant necessary permissions** and tap on Continue.



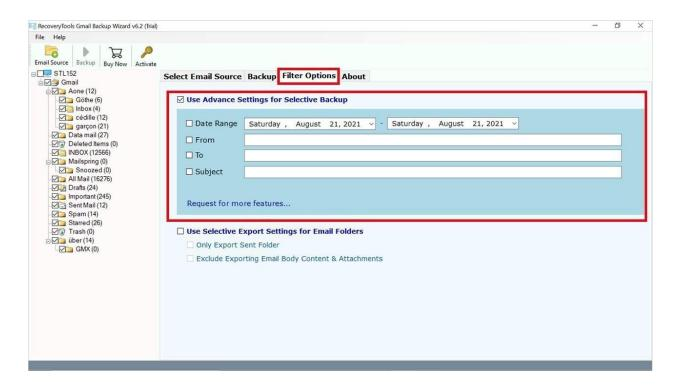
Step 5: Choose the **Desired Folders and Subfolders** from the **Preview** to export only important Gmail data.



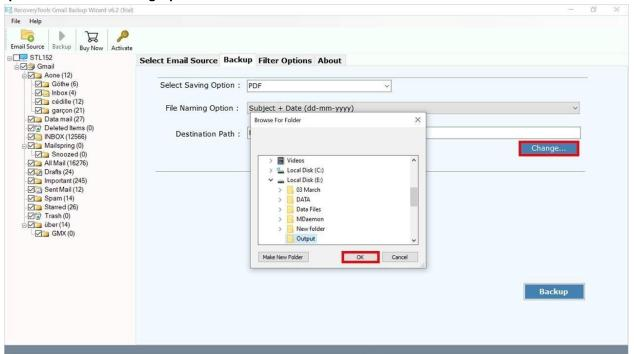
Step 6: Select any option like Office 365 from the Saving Options.



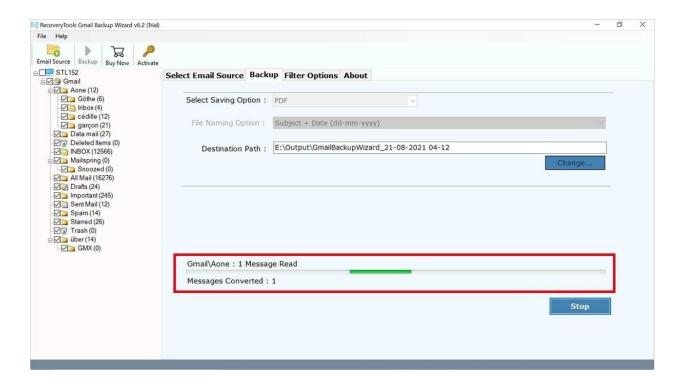
Step 7: Use **Filter options** such as **Date range**, **From**, **To**, **etc** to sort and categorize data based on your need.



Step 8: Select a File Naming Option and choose a Destination Path.



Step 9: Lastly click on the Backup button to migrate Gmail to Office 365 and wait for the result.



That's all you have to do migrate all Gmail emails to Office 365 including attachments, contacts, and calendars instantly without making an effort. Navigate to the chosen destination path to see your backed-up Gmail emails.

Conclusion

The software provides a straightforward process for an easy and effective Gmail to Office 365 conversion. Users need to follow a few simple and quick steps to get the desired backup. The powerful tool keeps the user's data 100% safe and maintains the original folder hierarchy. It is trusted by professionals who use it to make their Gmail data accessible across various platforms even without having internet connection.