Google Workspace to Outlook Migration Tool

Migrate Google Workspace to Outlook easily using the expert's recommended software

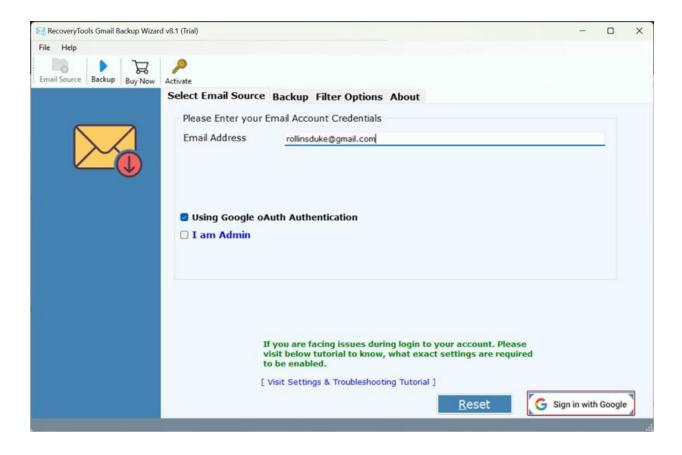
Are you in search of a simple yet effective solution to easily migrate Google Workspace to Outlook with emails, attachments, contacts, and other elements? We are happy to introduce you to the most effective software. Google Workspace to Outlook migrator is the one-stop solution for all professional and personal Google Workspace users who want to backup multiple Google Workspace accounts simultaneously. Users can migrate Google Workspace to Outlook effectively in one do. Download powerful software to enjoy all its powerful features and simple interface.

Visit the official page: Google Workspace to Outlook Migration Tool

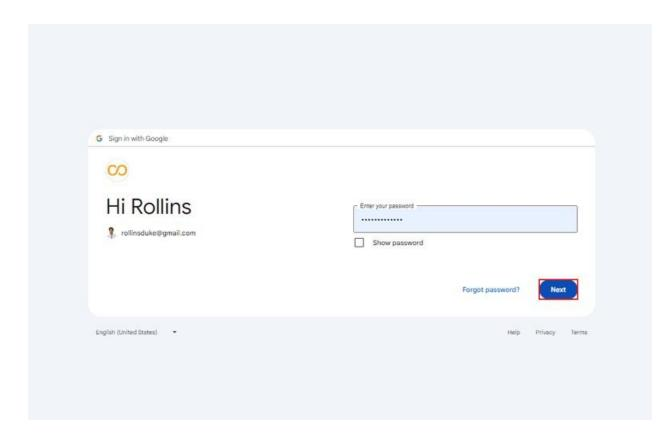
RecoveryTools Gmail Backup Wizar	d v8.1 (Trial) — 🗆	×
File Help	Activate	
	Select Email Source Backup Filter Options About Please Enter your Email Account Credentials Email Address Email Address	
	 Using Google oAuth Authentication I am Admin 	
	If you are facing issues during login to your account. Please visit below tutorial to know, what exact settings are required to be enabled. [Visit Settings & Troubleshooting Tutorial] Reset	ogle

Step 1: Download and Install the software on your machine.

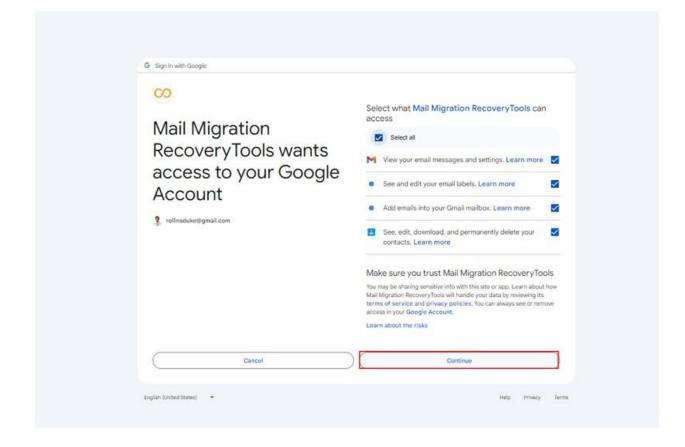
Step 2: Enter your Google Workspace Email Address and click on the Sign In with Google button.



Step 3: Type your Google Workspace Login Password wisely and hit the Next button.



Step 4: Click on Select All to grant necessary permissions and tap on Continue.



Step 5: Choose the **Desired Folders and Subfolders** from the **Preview** to backup only important Google Workspace data.

🔄 RecoveryTools Gmail Backup Wizard v6.2 (Trial)	-	٥	×
File Help			
Email Source Backup Buy Now Activate			
Select Email Source Backup Fil	ilter Options About		
Image: Window (6) Select Saving Option : PST Indox (4) Image: Window (4)	v		
	nange Language English v		
Deleted Items (0) INBOX (12566) Destination Path : C:\Us	sers\Admin\Desktop\GmailBackupWizard_21-08-2021 02-20.pst]	
☐ // Mailspring (0)	Change		
- 2 Drafts (24)			
- Important (245) - Important (245) - Important (245)			
- 🖓 🔄 Spam (14) - 🖓 🔄 Starred (26)			
-⊠ Trash (0) ⊖⊠ über (14)			
	Backup		

Step 6: Select any file format like PST, PDF, MBOX, EML, etc from the Saving Options.

RecoveryTools Gmail Backup Wizard v6.2 (Trial	0	- 0 ×
File Help	e	
■ STL152 ■ Mone (12) ■ Göthe (6) ■ Jack State (26) ■ Jack State (26) ■ Jack (0) ■ Jack State (26) ■ Jack (0) ■ Jack (0) ■ Jack (0) ■ Jack State (26) ■ Jack (0) ■ Jack (0) ■ Jack State (26) ■ Jack (0) ■ Jack (0)	Select Email Source Backup Filter Options About Select Saving Option : Destination Path : PDF HTML MHT XPS RTF T	2021 04-04.pst Change Backup

Step 7: Use **Filter options** such as **Date range, From, To, etc** to sort and categorize data based on your need.

Step 8: Select a File Naming Option and choose a Destination Path.

😪 RecoveryTools Gmail Backup Wizard v6.2 (Irial) =	-	Ø	×
File Help			
Email Source Backup Buy New Activate			
STL152 Select Email Source Backup Filter Options About			
Aone (12) Select Saving Option : PDF ~			
Image: Constraint of the state of the s	~		
Image: Constraint of the second se	_		
Destination Path : Mailspring (0) All Mail (16276) Sent Mail (12) Sent Mail (12) Satared (26) GMX (0) Destination Path : Videos Data (12) Data Files New folder Output Make New Folder Output Make New Folder Output Make New Folder Make New Folde			

Step 9: Lastly click on the **Backup button** to initiate the Google Workspace to Outlook migration process and wait for the result.

RecoveryTools Gmail Backup Wizard v6.2 (Trial)		-	٥	×
File Help				
Email Source Backup Buy Now Activate				
⊜ STL152 ⊨ 2 ∰ Gmail	Select Email Source Backu	P Filter Options About		
i ☑ Aone (12) □ ☑ Göthe (6) □ ☑ Inbox (4)	Select Saving Option :	PDF V		
- 2 cédille (12) - 2 garçon (21) - 2 garçon (27)	File Naming Option :	Subject + Date (dd-mm-yyyy)		
- 23 Deleted Items (0) - 23 INBOX (12566)	Destination Path :	E:\Output\GmailBackupWizard_21-08-2021 04-12]	
Ailspring (0) Snoozed (0) All Mail (16276)		Change		
- 2 Drafts (24) - 2 mportant (245)				
- 🖉 🔄 Sent Mail (12) - 🖉 🔄 Spam (14) - 🦉 🔄 Starred (26)				
- 🖓 🗟 Trash (0) - 🖓 🔄 über (14)				
- 🖂 🚞 GMX (0)	Gmail\Aone : 1 Message	e Read		
	Messages Converted : 1		1	
		Stop		
		Stop		
			_	

That's all you have to do Google Workspace to Outlook migration including attachments, contacts, and calendars instantly without making an effort. Navigate to the chosen destination path to see your backed-up Google Workspace emails.

Conclusion

The software provides a straightforward process for an easy and effective Google Workspace to Outlook migration. Users need to follow a few simple and quick steps to get the desired backup. The powerful tool keeps the user's data 100% safe and maintains the original folder hierarchy. It is trusted by professionals who use it to make their Google Workspace data accessible across various platforms even without having internet connection.