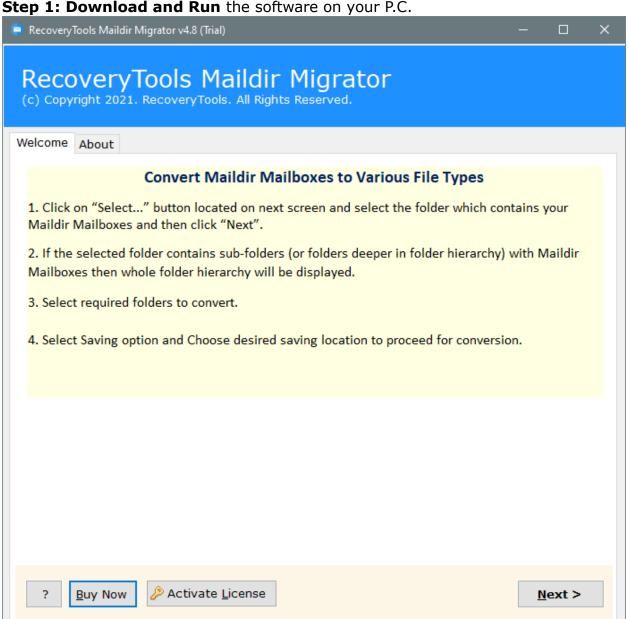
RecoveryTools Maildir Migrator

Easiest Solution to Convert Maildir Emails to Any Format

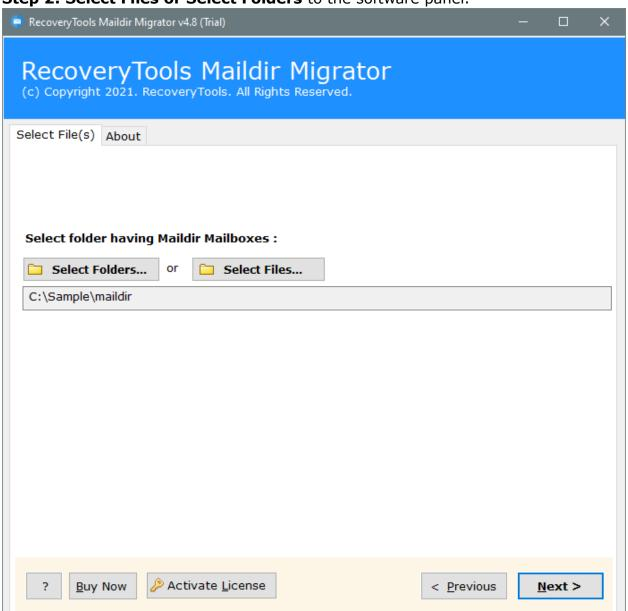
Easily convert Mailbird emails to 25+ formats with the RecoveryTools Mailbird Migrator. The tool preserves email data and folder. You can migrate emails selectively or in bulk to save time. Its straightforward interface makes it simple for anyone to use.

Visit the official page: RecoveryTools Maildir Migrator

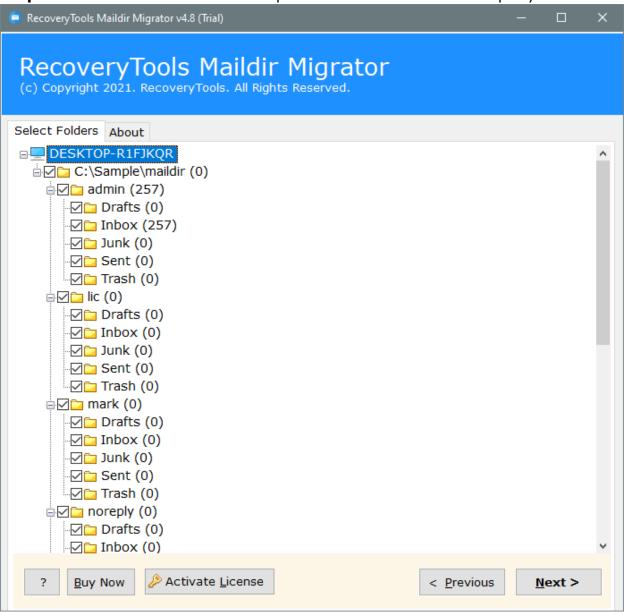
Learn to Migrate Maildir Emails Step-by-Step Step 1: Download and Run the software on your P.C.



Step 2: Select Files or Select Folders to the software panel.



Step 3: Check and uncheck the required Maildir emails folder as per your need.



Step 4: Select the **saving format** from the list of options.



RecoveryTools Maildir Migrator v4.8 (Trial) RecoveryTools Maildir Migrator (c) Copyright 2021. RecoveryTools. All Rights Reserved. Saving Options Filter Options About Select Saving Option: ✓ Separate PST per user Destination Path: C:\Users\Fred\Desktop\Migrated_28-06-2021 09-57.pst C:\Sample\maildir\admin\Inbox: 17 Messages Converted Activate License Buy Now < Previous Stop

Step 5: Choose the location and **Click Next** to start the conversion process.

After following these steps the software will quickly migrate your Maildir emails into your preferred format that you selected. You can easily find your migrated emails in location you chose earlier in choose destination path. This will make it easy to access and manage your files after migration.

Conclusion

Overall, RecoveryTools Maildir Migrator is a simple tool that helps to move your Maildir emails to multiple file formats. It keeps your emails safe and you can choose which emails to move whether in bulk or one by one. The tool is easy to use even if you don't have much technical skills.