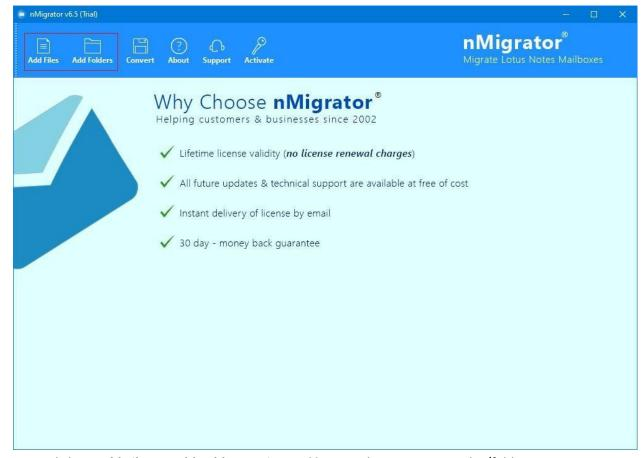
RecoveryTools NSF to PST Converter Software

The Best Conversion Tool to Convert NSF File to PST Format and Other Saving Formats

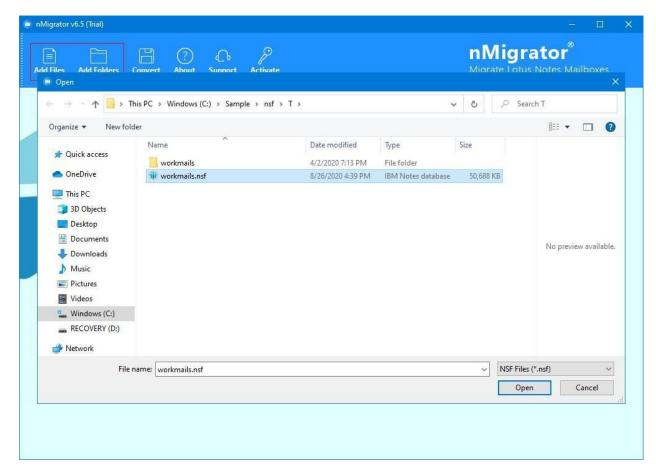
Many people have large volumes of Lotus notes saved with them which they look to convert to another format to access them on another platform or for sharing purposes. We have an ideal solution for users who need to convert NSF to PST or their desired format. NSF to PST converter tool can batch convert NSF file to PST format at once with 30+ saving formats including MSG, EML, PST, MBOX, CSV, Gmail, Thunderbird, Outlook.com and more. The tool is capable to export data from all folders such as Inbox, Drafts, Sent, Junk, Trash etc.

Visit the official page: RecoveryTools NSF to PST Converter Software

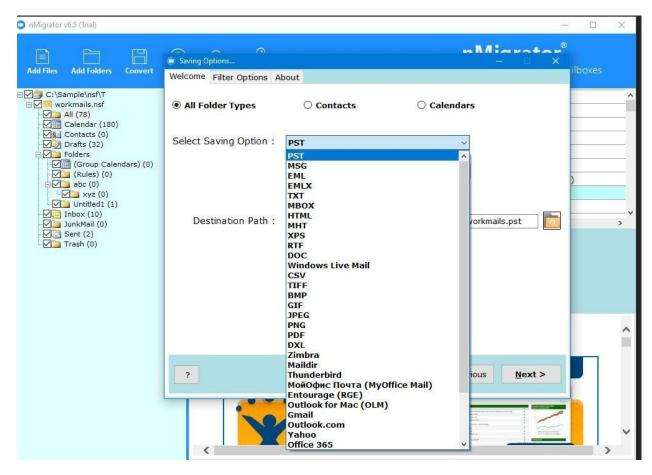
Step 1: Download and Run the software on your P.C



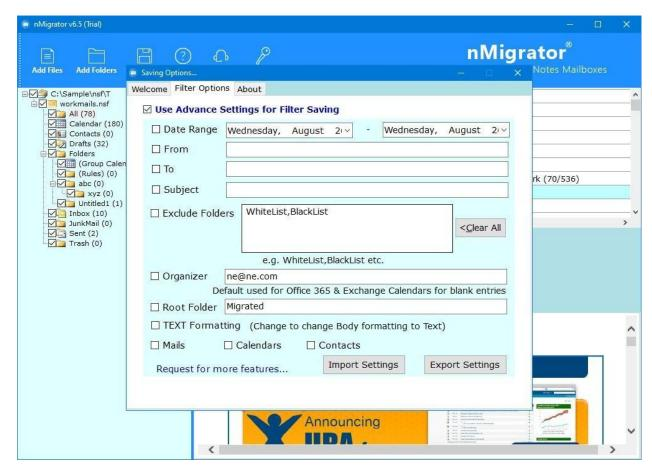
Step 2: Click on Add Files or Add Folders option and browse the Lotus Notes Files/folders.



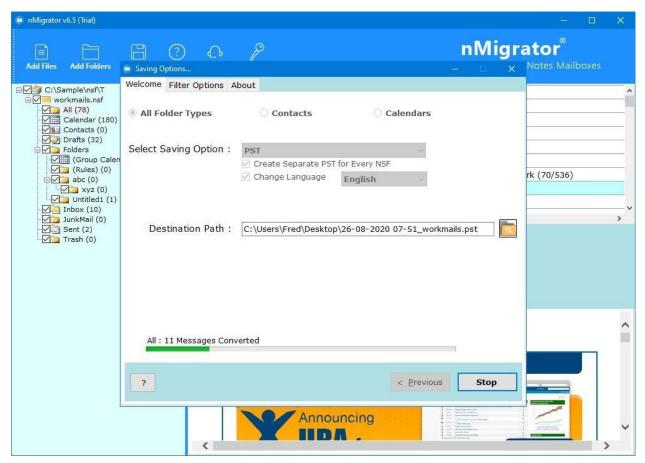
Step 3: Choose the **desired saving option** from the list.



Step 4: Apply **Advanced Filter setting** for selective conversion.



Step 5: Choose the location and click Next to convert NSF files.



Following the above steps, you can easily convert all NSF files to PST format along with the attachments to your desired format seamlessly. You can also check and uncheck the needed data boxes as per your requirement.

Conclusion

The NSF to PST converter tool is the top-rated software as per experts to convert large volumes of files to your desired format with high speed and accuracy. The safe and secured tool migrates data keeping user's privacy in mind and process it on the local server. The tool guarantees to maintain the folder structure and hierarchy without changing it during the conversion process.