RecoveryTools Yandex Email Backup Wizard

Backup your Yandex email mailboxes locally and online accounts with Yandex Email Backup Wizard

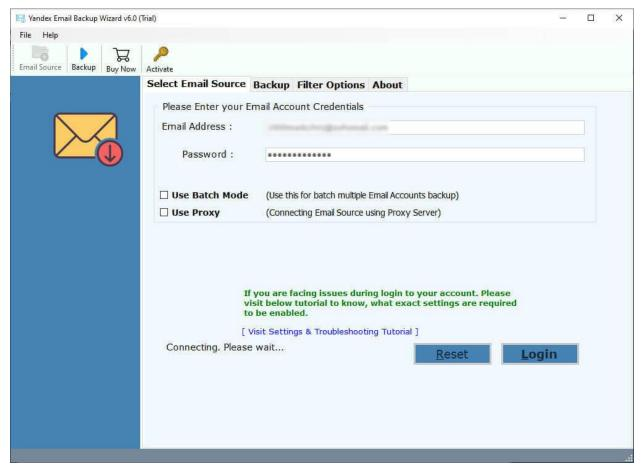
Many Yandex email users face issues to backup their large amount of data to their local system or another platform, especially if they belong to non-technical background. Our developers have designed a user-friendly software for users to easily backup their Yandex emails to their format or platform in no time. The Yandex Email Backup Wizard is capable of exporting multiple emails in batch at once and also provides selective backup option for users to backup certain files as per specific criteria.

Visit the official page: RecoveryTools Yandex Email Backup Wizard

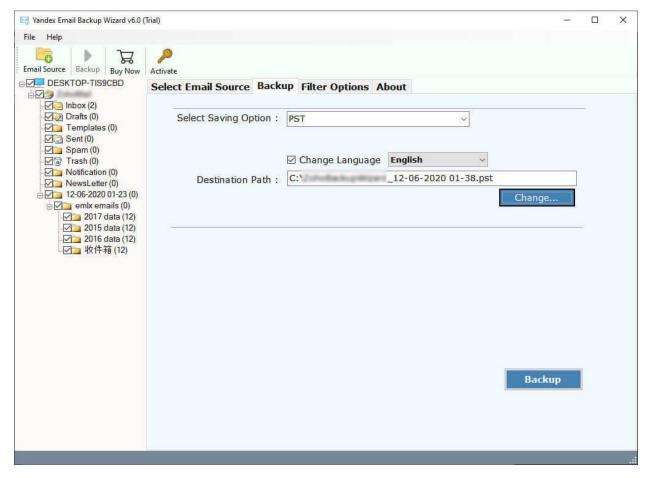
Trial)	_		×
Activate			
Select Email Source B	ackup Filter Options About		
- Please Enter your Em Email Address :	ail Account Credentials		
App Password :			
	Your regular email account password will not work. Please create an App Password and use same.		
Use Batch Mode	(Use this for batch multiple Email Accounts backup)		
Use Proxy	(Connecting Email Source using Proxy Server)		
visi to b	t below tutorial to know, what exact settings are required e enabled.		
	Select Email Source B Please Enter your Em Email Address : App Password : Use Batch Mode Use Proxy	Select Email Source Backup Filter Options About Please Enter your Email Account Credentials Email Address : App Password : Your regular email account password will not work. Please create an App Password and use same. Use Batch Mode (Use this for batch multiple Email Accounts backup) Use Proxy (Connecting Email Source using Proxy Server) If you are facing issues during login to your account. Please visit below tutorial to know, what exact settings are required to be enabled. You need to create App Password to Backup Yandex Email	Select Email Source Backup Filter Options About Please Enter your Email Account Credentials Email Address :

Step 1: Download and Run the software on your P.C.

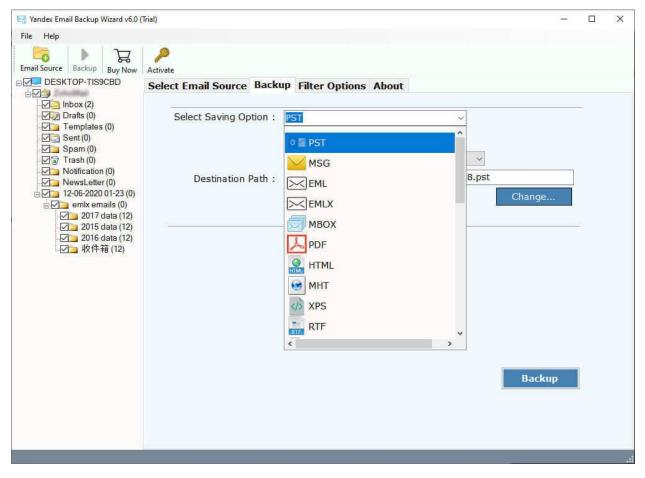
Step 2: Enter the Yandex Mail account credentials and click the Connect button.



Step 3: Choose the required email folders you need to backup.



Step 4: Select the saving option from the list.



Step 5: Select the location and click the Backup button to backup your files.

Nandex Email Backup Wizard v6.0	(Trial) —	×
File Help		
	Activate Select Email Source Backup Filter Options About Select Saving Option : Est Change Language English Destination Path :	
	Conversion completed successfully. Please check destination folder Cv12-06-2020 01-39.pst OK	

Following the above steps, even users with no technical expertise can also easily backup all their Yandex mail files in batch at once. To make it more convenient for users, the tool also provides an option to directly transfer Yandex emails to another email account like Gmail, Outllok.com, Office 365 and more.

Conclusion

The Yandex Email Backup Wizard is the best rated software as per expertise for backing up numerous Yandex email files with attachments to multiple formats and platforms in a single process. The tool is 100% safe and secure as it keeps the user data confidential and preserves on-disk system folder hierarchy during the backup process. The tool also offers multiple file naming options before starting the backup process do users can manage and organize their backup files as per their convenience.