Synechron

Revolutionizing Data Engineering and Analytics with Agentic Al

Agentic AI empowers organizations with end-to-end data solutions, including database interfacing, intelligent query execution, big data processing, and advanced analytics for informed decision-making.









Managing a complex Enterprise Data Estate seamlessly

Common Data challenges include Fragmentation, Scaling Big Data, Virtualization, Entity Resolution, Visualization, Business Intelligence & Predictive Analytics.

Agentic AI for Data handles all these challenges seamlessly.



Primary Challenges



The need for well-informed, quick and accurate decisions is undermined by fragmented data, data quality issues and complex/specialist data management tooling



Ideal Solution




Clients seek democratized data access, faster data processing, enhanced data accuracy, and advanced descriptive and predictive analytics capabilities, all of which support quicker and more informed decisionmaking.



Desired Outcomes



Our solution uses Agentic Al to access a unified data management system, facilitating seamless data integration, predictive analytics & big data orchestration, ensuring rapid, quality-driven insights.



Agentic Al for Data powered by Azure OpenAl

Empower your data strategy with AI-driven insights, seamless data integration, and scalable analytics. Agentic AI transforms complex data challenges into actionable intelligence.

1. Seamless Data Integration

Unify data across databases to democratize access for all and unlocking value.

2. Data Virtualization

All fragmented data can be brought to a single pane of control at Enterprise scale

3. Big Data Orchestration

Seamlessly perform Big Data ETL using a conversational AI

Agentic Al for Data powered by Azure OpenAl

Empower your data strategy with AI-driven insights, seamless data integration, and scalable analytics. Agentic AI transforms complex data challenges into actionable intelligence.

4. Predictive Analytics & Explainable AI

Invoke Predictive Analytics capabilities like Forecasting & Anomaly Detection with the benefit of Explainable AI

5. Visualization & Business Intelligence

Identify, Suggest and Generate suitable visualizations for your data and discover insights using Business Intelligence

6. Data Quality & Privacy

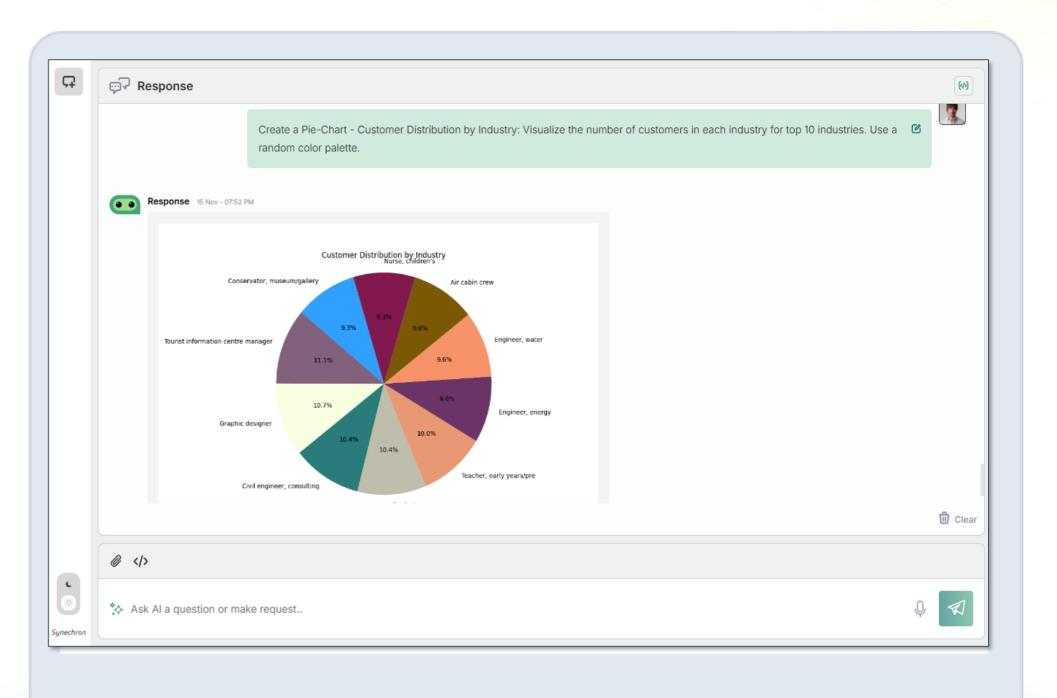
Entity Resolution for improved Data Quality & Datamasking for Personally Identifiable Information

PROMPT

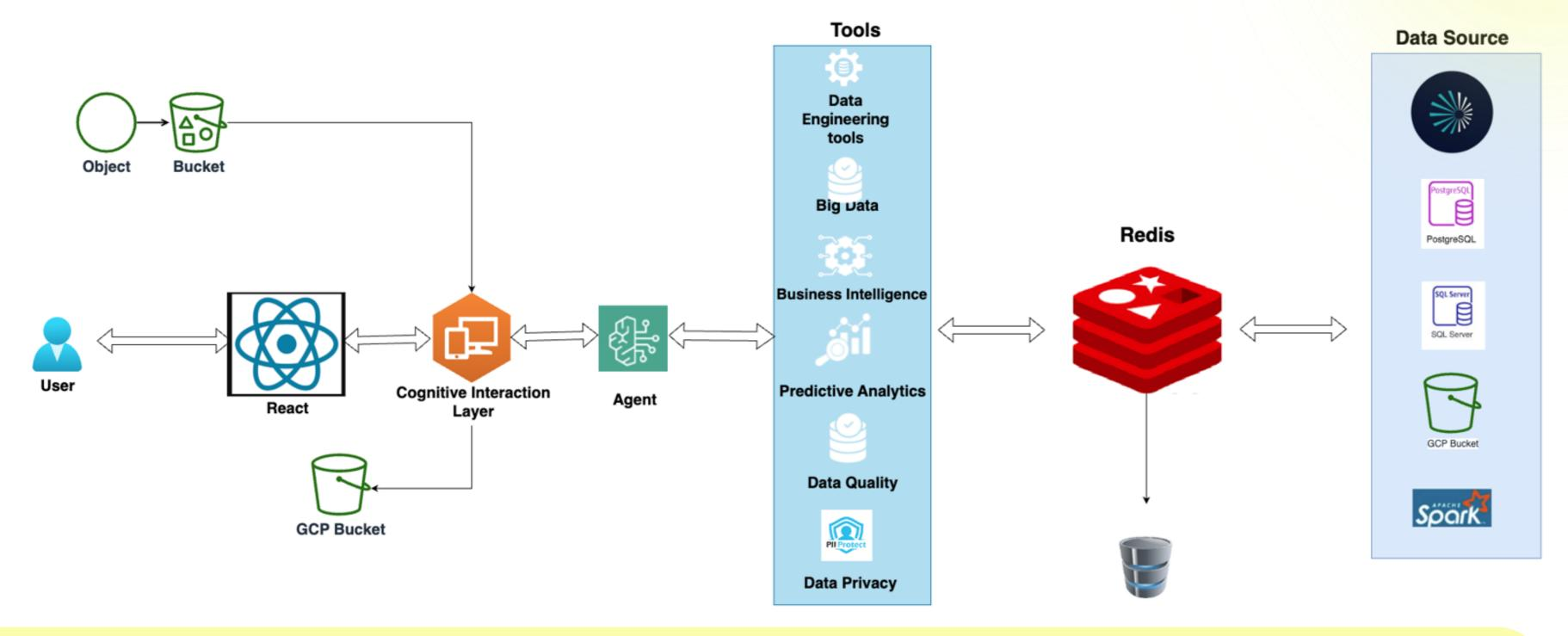
Create a Pie-Chart Customer Distribution by
Industry: Visualize the
number of customers in
each industry for top 10
industries. Use a random
color palette

Agentic AI for Data In Action

Screenshot showcasing our solution in action



Agentic Al for Data – Architecture Diagram

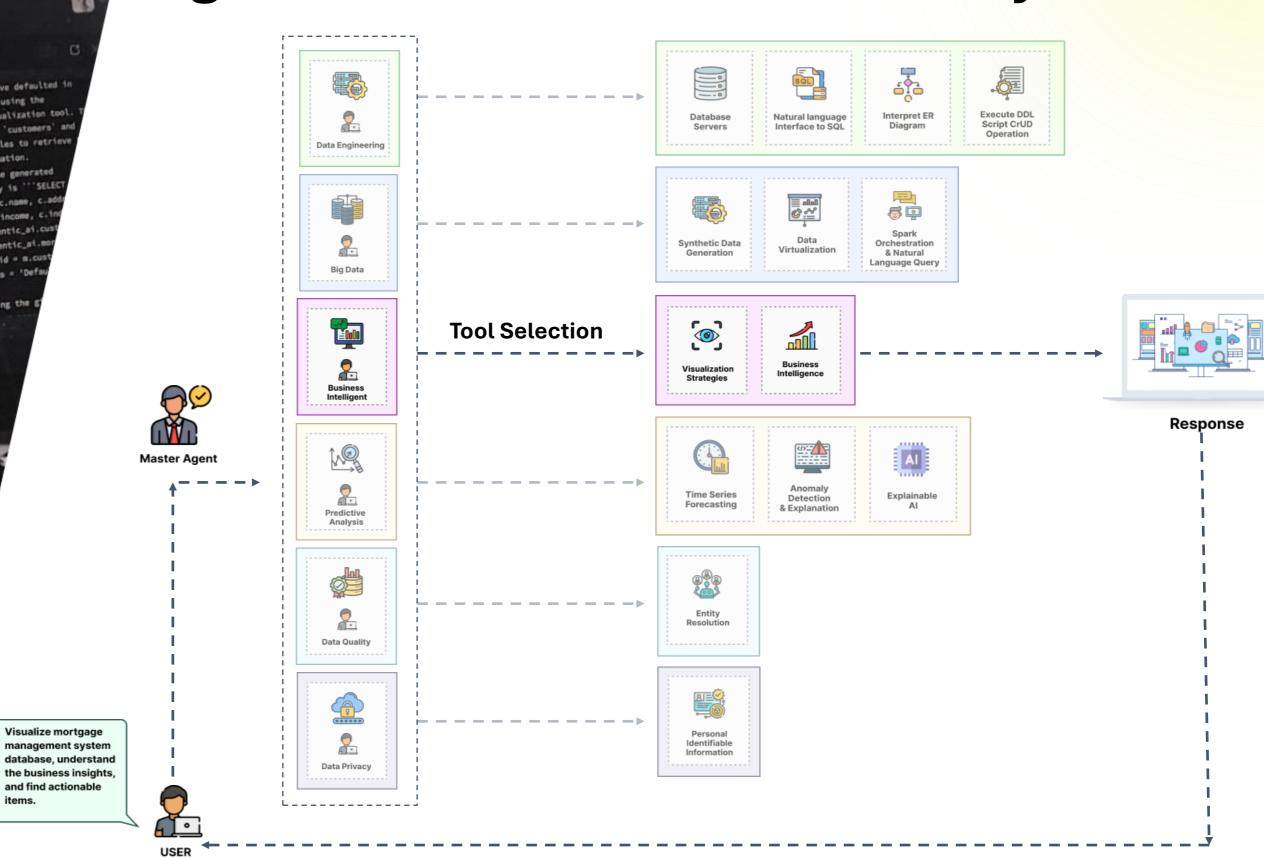


Tech Stack

Tech Domain	Micro / Front End	Core Programming Lang	Auth & Authorization	Cloud Platform	NoSQL DB Engine	OLTP Storage	Data Processing Engine	Data Science/ML	Microservices	Data warehouse/Lake	DevOps
Framework	ReactJS	Python	OAuth 2.0	Azure	Mongo DB	MySQL, Postgres	Spark	Python, Azure OpenAl	FastAPI	DataBricks/Fabric	Jenkins, GitLab

Agentic Al for Data – User Journey

rino_Data_Virtualization tool, to answer How many customers are available? 区



Synechron

Thank you

Business Inquiries

partnerships@synechron.com

Media Queries

media@synechron.com

See our offer on the

Microsoft Commercial Marketplace



Infrastructure Azure



Digital & App Innovation Azure



Data & Al Azure

