

And House of the second second



Artificial Intelligence, Data Organization and Integration


'Am I doing it right?' is a common question one might ask when unsure about correctly performing a complex task, particularly when the task can significantly impact an organization's performance. The complexity escalates when a combination of intricate technologies and artificial intelligence is utilized to solve the task. From a technology perspective, there's no definitive right or wrong. Hence, the most relevant question becomes

AMI DOING?

Challenges in Your Business: From Data Quality to Legacy System Integration




No matter the challenges you may or may not be facing in these critical areas, we have got you covered! With our expertise and tailored solutions, we're here to help your business navigate these complexities with ease.



At ThoughtsWin Systems, we believe that data is the most powerful asset of any organization. We harness the power of data to deliver value where it matters most.

We strive to do this in the most efficient way possible, utilizing minimum resources and maximizing the output that you desire.





INTEGRITY

Our Value System

Building Lasting Relationships

We not only meet the immediate needs of customers or partners, but also foster a long-term connection based on trust and collaboration.

'Beyond Duty' Attitude

Our team goes above and beyond the call of duty, providing service and solutions that exceed expectations.

Benchmark Quality

The level of quality we aim to achieve is not just satisfactory, but is a standard that others in the industry should aspire to reach.

Customer Centricity

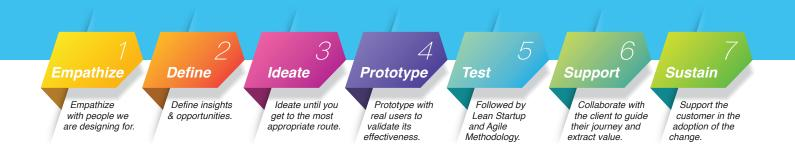
This emphasizes our focus on the customer in all aspects of the business, ensuring that the customer's needs and experiences are at the heart of decision-making.

Integrity

All business practices are conducted ethically and honestly, fostering trust with both customers and the broader community.

Our Design Approach

User Empathy Based Phased Approach. Evolution Not Revolution.



PHASE 1: Assessment & Planning

Mock Ups

Set up

& Environment



Performance Metrics, System Integrations, Data Entry, Tool Usage, Training

Development

i i i i

Planning &

Testing

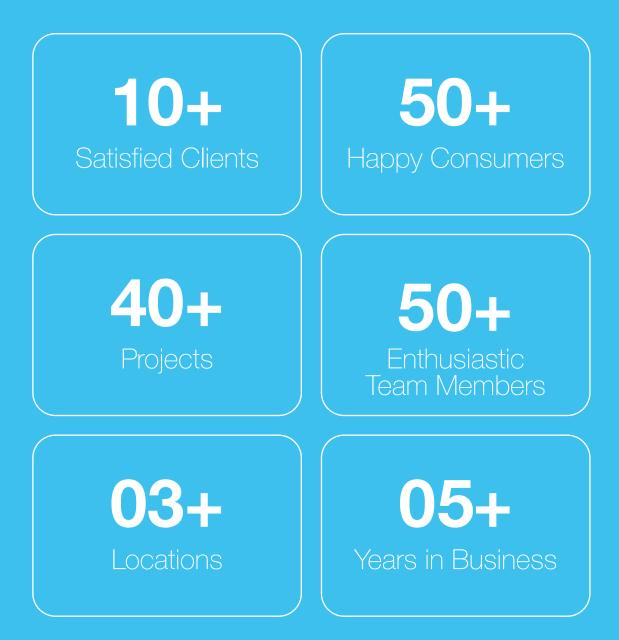
Deployment

00

<u>ل لا يا</u>

& Training

Serving Public & Private Clients



Sectors

Finance Energy Infrastructure Healthcare Retail




Global Footprint





Our Offerings





Our Partners













Areas where these services can be employed.

The proper organization and integration of data is crucial for businesses to make informed decisions, improve operations, and maintain a competitive edge. Here are some areas where artificial intelligence, data organization and integration services can be employed:

- Business Intelligence and Analytics
- Customer Relationship Management (CRM)
- Supply Chain Management (SCM)
- Financial Management
- Human Resources (HR)
- Sales and Marketing
- Regulatory & Compliance Management
- Workforce Scheduling
- Risk Management
- Traffic Management

- Product Development
- Operational Efficiency
- Predictive Maintenance
- Fraud Detection
- E-commerce Recommendations
- Natural Language Processing (NLP) &
- Energy Management
- Reading & Digitlizing Engineering Drawings
- Personalizing Customer Experience
- Fleet Management

When do organisations need Artificial Intelligence, Data Organization and Integration

Organizations often need to initiate data organization and analysis in response to certain events or situations, including, but not limited to:

- 1. Business Growth or Expansion
- 2. New Regulations or Compliance Requirements
- 3. Mergers and Acquisitions
- 4. New Business Models or Strategies
- 5. Data Breaches or Security Incidents
- 6. Technological Advances
- 7. The need for Advanced Analytics &
- 8. Being competitive



Community Al Projects

We assisted our clients in AI projects aimed at making a positive difference in various communities which secured funding from SCALE AI

Scale AI is a co-investment and innovation hub with government funding matched by contributions from the private sector.

Scale AI helps companies enhance their AI-based product and service offerings, as well as assists with AI go-to-market strategies to boost revenues.

The projects we secured funding for:

- 1. **Supply-Chain:** We are building an AI Demand Forecasting Model that will incorporate data such as historical sales, inventory levels, seasonality, and promotions to better estimate expected demand for centre-of-store SKUs to provide insights to the supply-chain team.
- 2. Labor Scheduling: We are also productionizing and improving an optimization algorithm to automate labor scheduling that will result in significant labor savings coupled with improved productivity, customer service, and job satisfaction.

ThoughtsWin joins the partner consortium for the supply chain Al-based demand forecasting initiative at Save-On-Foods

SCALE AI announces a major financing round in artificial intelligence: \$50 million to support 12 new projects

Montréal, Québec - August 22, 2022

With an additional 12 projects representing more than \$50 million in investments announced today by SCALE AI, artificial intelligence (AI) is continuing on its path of rapid adoption by Canadian industry leaders.

VALUE PROPOSITION

Improving retail clients' supply chain through AI-based demand forecasting



https://www.scaleai.ca/scale-ai-announces-a-major-financing-round-in-artificial-intelligence-50-million-to-support-12-new-projects/

We are Sector-Focused

In the realm of service provision, it's easy to get caught up in the details of what we, as providers, have to offer. Yet, the true barometer of success is not just the diversity or quality of our services, but rather the extent to which they fulfill the wants and needs of our clients. Each client brings unique expectations and goals, which demand an equally unique and tailored approach. It's important to recognize that clients across various sectors have different requirements. Hence, we have created a variety of sector-specific offerings. Whether you operate in finance, healthcare, technology, or any other industry, we have solutions specifically designed to tackle your unique challenges. Even if these services don't directly meet a current need, they can provide insight into potential areas of improvement or innovation within your sector. This sector-focused approach not only underscores our commitment to understanding and serving our clients but also our dedication to helping them solve problems and grow in their respective industries.



Energy



In today's data-driven world, capitalizing on opportunities for operational excellence is paramount. Our custom solutions, infused with AI & Analytics, do more than just streamline operations. They enhance efficiency, boost reliability, drive significant cost savings, and further your sustainability goals. Moreover, our expertise in seamless content management, data migration, organization, and modernization ensures that vital information is always at your fingertips, bolstering operational efficiency and facilitating informed decision-making.

Elevate your operations with our bespoke solutions, meticulously crafted to cater to the unique demands of the Energy industry. Embrace the future now, propelling your business towards enhanced cost-effectiveness, sustainability, and reliability.

Predictive Analytics Maintenance

Harness advanced data analytics for preemptive asset failure detection before a major breakdown. By enabling predictive maintenance and optimized operations, we pave the way for reduced costs, enhanced efficiency, and a forward-thinking industry.

Asset Management

With IIoT 4.0 rapidly evolving, ThoughtsWin offers an inventory management system that refines inventory and asset management lifecycles. A dependable system accelerates the turnaround cycle, leading to heightened profitability.

Process and Workflow Optimization

Utilize AI algorithms to pinpoint inefficiencies in regular business operations. Our platforms let clients discern, map, and fine-tune processes, with our alliances facilitating end-to-end IIoT 4.0 integrations.

Risk Management

Employ our risk management tools to work collaboratively and prioritize tasks within multi-disciplinary teams. Simplify complex workflows with our advanced analytic platform, supported by Subject Matter Experts (SME).

Supply Chain Management

Our Al-driven solutions optimize logistics, from demand prediction and route planning to delivery scheduling, ensuring reduced costs and boosted reliability.



Asset Performance Management

Leverage AI and IIoT 4.0 for predictive, condition-based maintenance. This innovation minimizes unplanned failures, manages maintenance costs, and prolongs asset lifecycles. The resultant insights lead to cost reductions and enhanced efficiency, signaling a future of sustainable and innovative industries.

Data Integration

Merge data from varied sources for a holistic analysis, driving informed decision-making.

Data Visualization

Empower business units with detailed visualizations that foster cohesive teamwork. These visual aids facilitate efficient communication, promoting prompt decision-making.

Decision Support

Navigate the IoT 4.0 era with accelerated, precise decisions. Al assists in discerning trends and patterns within vast data volumes.

Digitization

ThoughtsWin champions history preservation. Utilizing Machine Learning and Computer Vision algorithms, we recognize and categorize extant information. Our sophisticated extraction tool, Artemis, digitizes and contextualizes physical documents, integrating them into unified platforms like Digital Twins.

Management Services

Avail both technical and non-technical management services from our Subject Matter Experts, specializing in the energy sector. Our SMEs guide the transformation of existing platforms through advanced data analytics.

Turnaround Planning

Mitigate the complexities and costs of turnaround processes. By prioritizing a data-first approach, our tools aid schedulers in timely task completion and real-time reporting.

Operational Insight

Equip business units with live visualizations of production, maintenance, and ESG KPIs. Promote safety, reliability, efficiency, and energy conservation through integrated collaborations.



Enterprise Content Management Migrations

Specializing in Enterprise Content Management (ECM) migrations, ThoughtsWin expertly transitions to the new SharePoint ECM Platform. This centralizes content management, enhances collaboration, and strengthens compliance. The current focus is on refining existing content, with a preference to migrate only cleaned-up data into the ECM Platform, avoiding the transfer of raw content.

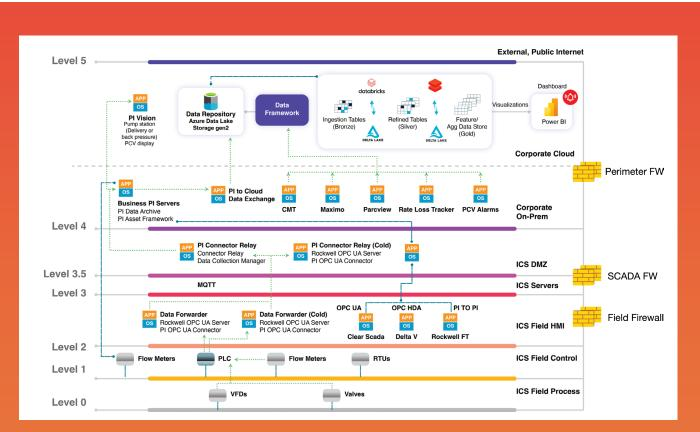
Case Study: Energy : APM

Activate: Smart Decision Support



KEY BENEFITS Asset Performance Management **Pressure Control** Valve (PCV) Monitoring monitoring of assets (L)**CHALLENGES** Dashboards for maintenance Management Operations ПП & Site engineers PowerBI dashboards for external regulatory. SOLUTION **Technologies** Nearing \$3 Million recurring preventive and annual savings Million

Case Study: Energy : APM



PCV - Monitoring Architecture

- 1. PCV Prioritization Score Tree Map
- 2. Revenue Impact Page and Map
- 3. PCV Health Score Tree map
- 4. PCV Health and Prioritization scores
- 5. Root Cause and Health Score Trends Analyses
- 6. Performance Thresholds Analysis
- 7. Actuator Diagnostics Dashboard
- 8. PCV/Actuator Performance and Capacity Analyses

Services Employed: Business Process Automation with AI, RPA, and Generative AI Techniques

End of Case Study

Case Study: Energy : CBM

Activate: Smart Decision Support Asset Health 100 80 Health Criticality Risk Unit ₆₀ -40 -50% 75% 73% 20 0 10 11 12 13 14 15 16 17 18 19 20 21 22 23 24 25 26 27 28 29 30 31 1 2 3 4 5 9 Time Health Open work orders Meter Health **KEY BENEFITS Condition Based** Maintenance **Pump Vibration** unplanned downtime due potential failures. CHALLENGES High Maintenance Costs: Increased costs associated with reactive maintenance and emergency repairs Lack of real-time visibility into equipment health, making it difficult to identify issues before they SOLUTION Enhanced visibility into Data Analytics: Use of **Real-time Monitoring:** equipment health, advanced data analytics to enabling better decision-making and more efficient maintenance planning.

Case Study: Energy : APM

Activate: Smart Decision Support

	station_id	-	prediction A	fileName	-	max	-	min 🔺	mean 🔺	sd 🔺	rms 🔺	skewn
1	MixingStep-Line1		BALL_FAULT_PREDICTED	vibration_reports_inference.csv		0.35986		-0.4189	0.017840462	0.12274639	0.124006465	-0.118
2	MixingStep-Line1		BALL_FAULT_PREDICTED	vibration_reports_inference.csv		0.46772		-0.36111	0.022254799	0.13248798	0.13431221	0.1746
3	MixingStep-Line1		BALL_FAULT_PREDICTED	vibration_reports_inference.csv		0.46855		-0.43809	0.020470295	0.14965051	0.15100786	0.0403
1	MixingStep-Line1		BALL_FAULT_PREDICTED	vibration_reports_inference.csv		0.58475		-0.54303	0.02095973	0.15706746	0.15842175	-0.023
5	MixingStep-Line1		BALL_FAULT_PREDICTED	vibration_reports_inference.csv		0.44685		-0.57891	0.022167344	0.1381888	0.13992216	-0.081
3	MixingStep-Line1		BALL_FAULT_PREDICTED	vibration_reports_inference.csv		0.43726		-0.44435	0.021119274	0.13876337	0.14032781	-0.131

			KEY BENEFITS				
Asset Pr Manager			More efficient maintenance scheduling based on actual equipment condition, reducing unnecessary				
CHALLENGES			maintenance activities.				
Maintenance activities based on fixed schedules, leading to unnecessary maintenance or missed issues.	High rate of equipment failures impacting production and operational efficiency.	Data Silos: Disparate data sources and lack of integration between IT and OT systems.		Higher equipment uptime due to timely interventions based on predictive insights.			
SOLUTION							
Implementation of predictive analytics models to forecast equipment failures based on historical and real-time data.	Integration of IT and OT data to provide a comprehensive view of asset health and performance.	Development of an automated alert system to notify maintenance teams of predicted failures and recommended actions.	Data-driven Decisions: Improved decision-making through integrated data analytics and actionable insights.				

Case Study: Energy : ADLM

Integrate Activate Data with Dynamic Framework **Smart Decision Support** (i) **Operational records** Engineering Records 7.5M 2.5M Number of docs Number of docs Content type Content type Governing Docs Controlled Maintenance Records Uncontrolled maintenance Records Controlled Engineering Records Vendor Records Project Records Team workspaces ~7 ~3 Size (TB) Size (TB) 15,000 12,000 Load Rate (docs/hr) Load Rate (docs/hr) (concurrent execution using multi-threading) (concurrent execution using multi-threading) 4,500 4,500 Enterprise users Enterprise users **KEY BENEFITS Asset Development Lifecycle Program CHALLENGES** Metadata Complexity Change Management Seamless User • High User Demand Operational Continuity We implemented a comprehensive and phased approach. SOLUTION and Permission Improved Information WorkshopsSource Analysis and Data Go-Live Support Warranty and Management • ETL Model Development Business Process Support • Long-term Value

Case Study: Energy

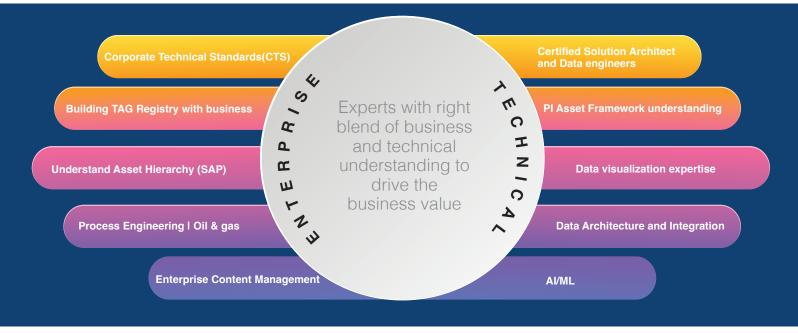
Asset Management Program

The Asset Management Program (AMP) is an implementation of updated systems that will change the way our Clients manages their asset and engineering information.

Enterprise Implementation seeks to complete the AMP program and ensure a standardized approach across all Client's facilities in how we manage Asset Data and enhance our Digitalization journey by ensuring a single source of truth with trusted reliable data to manage all assets.



Expertise Mapping





Key Accelerator:

DREX is an innovative Al-driven data extraction tool designed specifically for engineering drawings. It simplifies the process of extracting valuable data from complex, unstructured engineering documents, significantly reducing manual effort and improving accuracy.

- 1. Utility was developed to interpret digital images on a pixel-by-pixel basis to accurately identify and classify objects like human brain
- 2. Utility is written in Python, leverages OpenCV and Tesseract for computer vision
- 3. Utility has the capability of Object detection, text/handwriting recognition etc.
 - Scan and parse source documents per given rules
 - Save relevant metadata to underlying database

www.datadrex.com



Retail



Artificial Intelligence (AI), Data Organization, and Integration are at the forefront of transforming the modern retail landscape, offering innovative solutions that go beyond the conventional paradigms of customer service, inventory management, and sales strategy. The application of these technologies in the retail industry can act as a fulcrum for organizational success, addressing diverse challenges, and catalyzing growth.

In a constantly evolving market, filled with shifting consumer expectations and increasingly complex operational demands, AI and data-centric approaches offer a pathway to agility, efficiency, and customer-centricity. By leveraging predictive analytics, machine learning, sophisticated algorithms, and integrated data structures, retail chains can transcend traditional boundaries and deliver a personalized, responsive, and streamlined experience. The convergence of these technologies represents not just an incremental change but a fundamental transformation of retail, driving data-driven decisions, optimizing operations, and enhancing the overall customer experience.

Personalized Marketing and Customer Experience

We use the power of AI to analyze customer preferences and shopping behaviors to craft personalized marketing strategies, tailored product recommendations, and irresistible offers. Unlock the full potential of customer engagement and loyalty, making your retail business stand out in a competitive market.

Omnichannel Integration

Omnichannel Integration is a vita strategy for seamless customer experiences. By unifying data across online, in-store, and mobile channels, we enable retailers to deliver a seamless shopping experience. Your customers can effortlessly transition between channels, enjoying consistency and convenience throughout their retail journey.

Real-time Analytics and Insights

We leverage AI and operational data to gain immediate access to sales trends, customer behavior analysis, and market dynamics. Real-time insights empower retailers to make proactive, data-driven decisions, such as optimizing pricing strategies, stocking popular products, and enhancing the overall customer experience.

Reading and Digitization of Documents

We specialize in Al-driven document digitization for the Retail Sector. We transform purchase orders, invoices, receipts, inventory records, contracts, really any key documents, into digital formats, simplifying your document management, streamlining administrative tasks, enabling detailed analysis and processing to enhance operational efficiency.

Customer Service Automation

We use AI chatbots and virtual assistants to efficiently handle routine activities such as product inquiries, order status checks, returns, and refunds. This frees up your human staff to focus on personalized customer interactions, deepening relationships and enhancing retail experiences, streamlining your retail customer service for better efficiency.

Supply Chain Optimization

Our AI algorithms predict demand, optimize inventory, and automate reordering processes, reducing costs. Streamline inventory management, minimize overstock, and ensure timely replenishment with vendor collaboration. Partner with us for a more efficient retail supply chain, driving success in the dynamic retail landscape.

Store Operations and workforce Management

Our Al-driven tools optimize staff schedules for peak shopping times, offer real-time performance insights, streamline inventory management, and even help realize sustainability outcomes. Create a more efficient workforce, optimize store operations, improve customer service, and enhance the overall retail experience for your customers.



Case Study: Retail

Scan Margin

Sales by Dept

CY \$4,783,711K PY \$5,291.664K 4% -9.6% 45 -5508.0M

57K PY \$282,604K A% 16.8% A\$ \$47.5M tcomm

Morch Sa

eComm Sales \$

Integrate Data with Dynamic Framework

> Weekly Product and Merchandis 😂 Store

> > Sales by Store Unit Count

Private Brand Sales \$ \$30M

CY \$1,358 6K PY \$1,487

All

Activate **Smart Decision Support**





2 Div

\$1.38bn \$1.51bn

CY1.153.638K PY1.278.971K Δ% -9.8% Δ# -125.3M

36K A% -8.7% AS -\$129.7M CY Pen

Customer 360° view that explains buying behavior and churn across segments

KEY BENEFITS

General health of the customer base was identified.

Store & Market Performance was determined.

Determined customer Profile for Store & Region and Return on Customer Investment.

Data silos and redundancies that affected data accuracy and completeness.

CHALLENGES

governance framework also affected retail data management.

Integration of legacy systems and new technologies was a challenge.

support the old technologies.

Target Market was identified.

Identified customer churn and Customer Movement between segments: Recency, Frequency & Monetary.

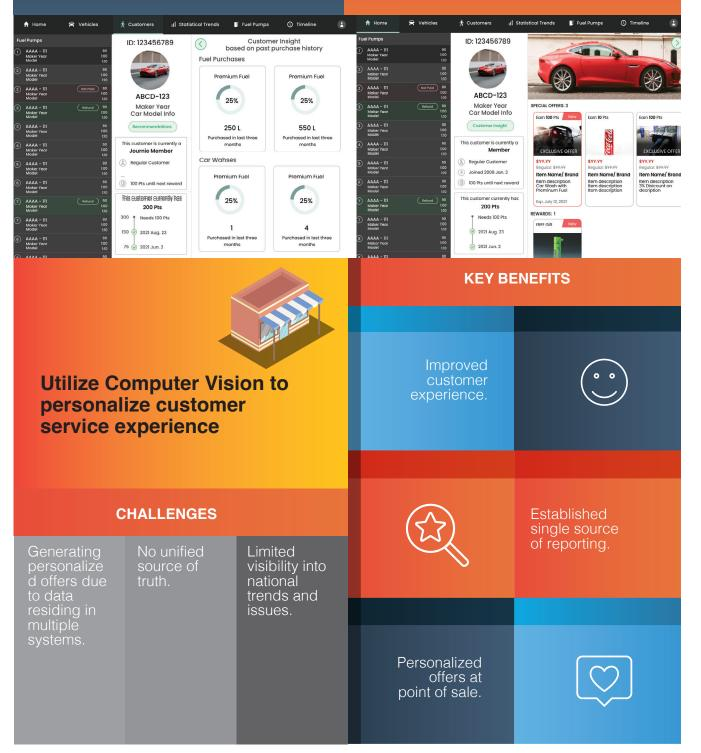


Services Employed: Data Engineering & Visualization

Case Study: Retail

Integrate Data with Dynamic Framework

Activate Smart Decision Support



Services Employed: IoT Data Integration & Computer Vision

Case Study: Retail

Integrate Data with Dynamic Framework

Activate Smart Decision Support

Page Number: 1 of 4, store number: 912, workgroup: SOF-OWT-All Dept + ecomm, schedule date: 2024-05-19, week: 21

tm_name	2024-05-19	2024-05-20	2024-05-21	2024-05-22	2024-05-23	2024-05-24	2024-05-25	total
David George	14:30-23:00*	14:30-23:00*	14:30-23:00*	14:30-23:00*			STAR-FT	32.0
A-12/10/1979 - RO	GR-CL	GR-CL	GR-CL	NAT-CL				40.0
BLK/FZ/GR/HE/MGT/NAT/PR	00:00-24:00	00:00-24:00	00:00-24:00	00:00-24:00	00:00-24:00	00:00-24:00	00:00-24:00	F
Janine Antonacci		STAT-FT	05:00-13:30*	09:30-16:00, 16:00-18:00*	12:30-21:00*	09:30-13:30, 13:30-18:00*		32.0
A-08/27/1987 - RO			FZ-CL	DY-CL, FZ-CL	FZ-CL	DY-CL, FZ-CL		40.0
BLK/DY/FL/FZ/GM/GR/NAT/ PC/PR	00:00-24:00	00:00-24:00	00:00-24:00	00:00-24:00	00:00-24:00	00:00-24:00	00:00-24:00	F
Luise Hegyi		STAT-FT	07:00-15:30^	07:00-15:30^	07:00-15:30^	RTO*		24.0
A-05/22/1985 - RO			DY-CL	DY-CL	DY-CL			40.0
DY/FZ/GR/NAT	N/A	00:00-24:00	00:00-24:00	00:00-24:00	00:00-24:00	00:00-24:00	00:00-24:00	F





Infrastructure



Artificial Intelligence (AI), Data Organization, and Integration are rapidly becoming foundational elements in the realm of infrastructure management. In an era marked by technological innovation and growing complexity of urban and industrial landscapes, the task of managing and maintaining infrastructure—be it roads, bridges, utility networks, or buildings—has taken on new dimensions. Today's infrastructure is no longer a static entity but a dynamic, interconnected system that requires continuous monitoring, intelligent analysis, and proactive intervention. AI, with its capacity for predictive analytics, automated decision-making, and real-time responsiveness, offers a new frontier in infrastructure management. When coupled with robust data organization and seamless integration, AI transcends the traditional limitations of infrastructure management, enabling greater efficiency, reliability, sustainability, and resilience. It allows managers to anticipate challenges, optimize resources, enhance safety, and ultimately, to realize a vision of infrastructure that is in tune with the evolving needs of society and the environment.

Predictive Maintenance

Al algorithms can predict wear and tear, detect anomalies, and schedule maintenance activities before problems escalate, thereby reducing downtime and costs.

Environmental Monitoring

Al can analyze environmental data to ensure compliance with regulations and minimize the environmental impact of infrastructure.

Energy Efficiency

By monitoring and analyzing energy consumption patterns, AI can help in optimizing energy usage and forecasting, leading to more sustainable and cost-effective operations.

Integration of Systems


By integrating data from various infrastructure elements like transportation, utilities, and public services, Al can enable more coordinated and efficient e-governance.

Asset Management

Using AI and Data Integration, managers can get a unified view of all assets, monitor their condition, and make informed decisions on repair, replacement, or enhancement.

Security and Safety

Al can monitor and analyze video feeds from security cameras, providing enhanced security and safety measures across various infrastructure elements.



Use Case



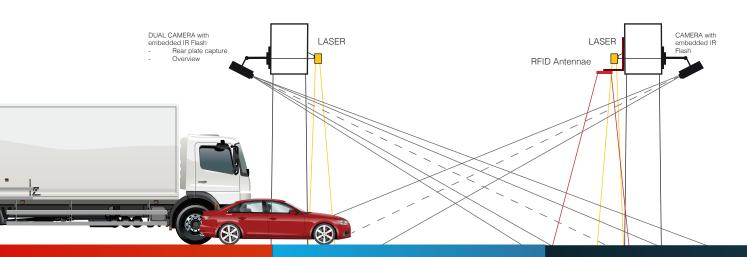
Integrate Data with Dynamic Framework

Activate Smart Decision Support

CHALLENGES

- An open road tolling system without barriers presents unique challenges in accurately capturing the identity of passing vehicles at high speeds. The system must be capable of processing large volumes of real-time data to ensure that toll transactions are captured and validated accurately. The lack of physical barriers in the tolling system increases the risk of toll evasion and fraud, necessitating robust security measures and redundancy

- Implementing an open road tolling system requires significant investment in equipment, software, and personnel, which can be a financial challenge. Technical glitches in the system such as malfunctioning equipment or network connectivity issues could result in delays or errors in toll transactions. Ensuring the security of the personal and financial data collected through the tolling system, as it is vulnerable to cyber-attacks and other security
- breaches. The high cost of implementing and maintaining the automated system, including the equipment, software, and personnel required to operate it.



HARDWARE SOLUTION **THIRD PARTY**

- system included a highway gantry spanning the highway across the toll
- plate to identify each passing vehicle.
- allowed for rapid and accurate vehicle
- physical barriers or toll booths.

SOFTWARE SOLUTION **ThoughtsWin Systems Capability**


- the roadside equipment, such as cameras, emitters, lasers, and loops on the highway
- The replicated toll transaction data was then processed and validated at the
- management system was used to access and validate the processed toll transaction
- This system allowed for the efficient processing and validation of toll transaction data, enabling accurate billing

(ThoughtsWin Systems is not claiming solution IP with this case study, wherein, only show casing our subject matter expertise and implementation experience with this case at the Program Management Level)

BENEFITS

- Improved traffic flow and reduced congestion, as vehicles, can pass through the tolling system without stopping or slowing down
- Improved customer service through faster, more convenient tolling and the ability to access transaction information through the customer relationship management system
- Reduced environmental impact as the system eliminates the need for tollbooths and reduces vehicle emissions associated with idling or slowing down at toll plazas.

Utilities



Artificial Intelligence (AI), Data Organization, and Integration are transforming the modern landscape of utility companies, reshaping the ways they generate, distribute, manage, and innovate within the energy sector. The utility industry, characterized by its extensive networks, vast data streams, intricate regulations, and fluctuating demands, stands at a pivotal point where technology is not merely an enabler but a critical factor in achieving operational excellence and sustainability. Al, with its machine learning, predictive analytics, and automation capabilities, heralds a new era of efficiency, resilience, and customer-centricity. It moves beyond conventional methodologies, opening up possibilities for personalized service, real-time response, dynamic pricing, and predictive maintenance. Complementing this, Data Organization and Integration ensure that the diverse, often siloed data within utility operations is unified, structured, and ready for insightful analysis. This convergence of AI, Data Organization, and Integration fosters a holistic approach to utility management, blurring the lines between traditional compartments of operation, customer service, compliance, and innovation. It signals a shift towards a more interconnected, intelligent, and insightful utility paradigm.

Predictive Maintenance

Through AI, utility companies can predict failures and undertake preventive measures, thereby minimizing downtime and reducing maintenance costs.

Demand Forecasting

Al can analyze consumption patterns to accurately forecast demand, enabling better capacity planning and energy distribution.

Energy Efficiency and Optimization

Al algorithms can optimize energy generation and distribution, ensuring energy is used most efficiently.



Smart Grid Management

With AI, utility companies can manage smart grids dynamically, adjusting to changes in demand and supply, and integrating renewable energy sources.

Customer Service Automation

Al-driven chatbots and virtual assistants can provide quick customer service, handling routine inquiries and even assisting with technical issues.

Fraud Detection and Security

Al can help detect fraudulent activities and security breaches, enhancing the integrity and reliability of utility services.

Personalized Customer Engagement

Al enables personalized communication with customers, offering tailored solutions, dynamic pricing, and engagement strategies that resonate with individual needs and preferences.

Compliance and Reporting

Automated data organization and reporting tools ensure compliance with regulatory requirements and facilitate transparent reporting.

Real-time Analytics and Insights

Through data integration and Al-driven analytics, utility companies can gain real-time insights into operations, markets, and customer behavior.

Use Case

Our Client is a significant consumer of electricity for its operations and is required to submit precise energy usage forecasts to its suppliers on a daily basis. It is crucial that these projections accurately reflect the anticipated consumption as penalties may apply if there's substantial variance between the forecast and actual consumption. Our Client was looking to invest into advance machine learning models as the monitoring solutions to do more accurate forecasting, reduce any manual intervention and most importantly avoid an increase in operational costs incurred due to penalties or higher purchasing costs. Furthermore, The introduction of advanced forecasting tools will allow our client to mitigate any future increase in excess operating cost as the electric locomotive's footprint increases gradually. Our Client is promoting more electric equipments adoption and thus advanced technology investments are very much aligned with overall objectives and goals.

CURRENT SOLUTION: Weighted Average Method

The current solution leverages a statistical approach using the weighted average method to determine the energy consumption forecast. The limitations around the accurate forecast method is resulting in substantial main absolute deviation and thus leading to higher operating cost aka penalties from energy supplier sources.

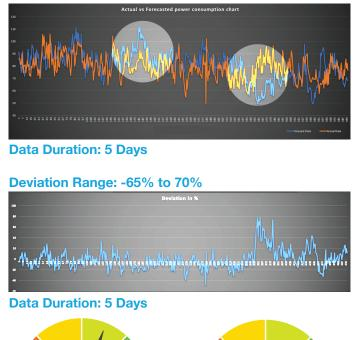
Key observations:

- **1. Subjectivity:** The weights assigned to each data point can sometimes be subjective.
- 2. Increased deviation: They can be less stable over time and more sensitive to changes in individual data points.
- **3.** Needs Manual Intervention: If there is a lot of variance, the new demand is manually adjusted based on energy consumption of the latest slots.
- 4. Dynamic factors are not considered: In the current weighted average solution there is no dynamic variables considered that would influence the energy consumption in near real-time manner.

Challenge

The current energy forecasting solution deployed at our client's place is based on a statistical method that leverages historical energy consumption static data and requires too frequent manual intervention to adjust & override the system-generated forecasts in order to minimize the absolute deviation and minimize operations costs that are incurred through penalties or higher purchase costs. The higher deviation in the forecast on a daily basis is limiting our client to provide more accurate energy demand to its suppliers. It is expected the demand for energy due to the increased adoption of electric equipments in future will further aggravate this problem and hence looking into advanced machine learning-based methods are needed for more accurate forecasting.

Large Deviation in Actual vs Forecasted Power Consumption







Key Attributing Factors

Energy demand not determined by measured use

Large deviation the calculation of precise demand

Dynamic factors Influencing energy demand are not con<u>sidered</u> Paying for more energy than used Paying higher for the additional usage

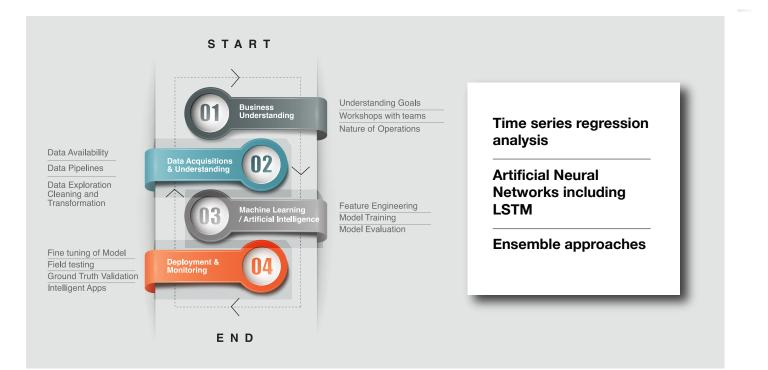
Higher Penalties Higher Operation Cost

THE SOLUTION: Intelligent Power Demand Forecast

ThoughtsWin Systems recommends developing machine learning-based solutions that would factor in all the historic consumption data to train AI/ML models and incorporate key dynamic factors that have direct impacts towards energy consumption. The new solution will have the ability to update forecasts based on previous blocks' data/metrics (Machine Learning will be triggered for each contiguous block and forecasts can be regenerated).

Some key dynamic factors for model development consideration in addition to historical energy consumption data: • Dynamic nature of equipment operations/schedules

- Composition of equipments
- Location and elevation of equiments
- Local weather
- · Variation in power consumption of electric equipments



VALUE **PROPOSITION**

- 1. Higher Accuracy using AI/ML based Forecasting
- 2. Better Demand Forecasting
- 3. Lower Cost of Operations
- 4. Cost Avoidance No Penalties
- 5. Increased Employee Satisfaction (Due to less manual intervention)





Healthcare



Al, Data Organization, and Integration are revolutionizing healthcare, reshaping medical practice, patient care, and research. This shift signifies a new era in healthcare, aligning with precision, personalization, and efficiency. With the ability to analyze vast data sources, ensure accessibility, and provide a holistic view, these technologies pave the way for transformative advancements in healthcare delivery.

Transform your healthcare ecosystem with our comprehensive solutions tailored to optimize every facet of medical practice. From our robust Hospital Information System (HIS) ensuring seamless patient data management, visit tracking, and operational efficiency, to our Radiology Information System (RIS) facilitating efficient imaging study handling and workflow optimization, and our advanced AI-powered enterprise imaging platform with a sophisticated DICOM Router ensuring secure image management, retrieval, and transmission with compliance to FHIR/HL7 and HIPAA standards. Complementing these systems, our DICOM viewer empowers clinicians with intuitive tools for image analysis, AI result visualization, and seamless integration with PACS. Moreover, our AI-driven medical imaging solutions enable precise diagnosis, personalized treatment plans, and enhanced patient engagement, while optimizing resource allocation and expanding healthcare access through telemedicine. Additionally, our capabilities extend to accelerating clinical research, supporting public health initiatives, and ensuring surveillance readiness for timely outbreak detection and pandemic response.

HIS (Hospital Information System)

Comprehensive management of hospital operations and patient data. Manage Patient Data: Centralized storage and management of patient information using FHIR/HL7 standards. Electronic Health Records (EHR) Management:Streamline the handling of EHRs, ensuring all relevant patient information is readily accessible for healthcare providers. Track Patient Visits,Store Medical History and Generate Operational Reports Handle Billing process and Payment management, ensuring HIPAA compliance.

RIS (Radiology Information System)

Optimize radiology department workflow and data management. Manage Requisitions, Schedule Radiology Exams, Track Imaging Orders and Monitor Patient Workflow Seamlessly integrate with PACS for comprehensive imaging management, using DICOM standards. Our interface with PACS is FHIR/HL7 compliant for streamlined data exchange and interoperability.

DICOM Viewer

Our advanced DICOM viewer offers robust features for image analysis and AI integration Seamlessly interface with PACS for efficient workflow. Provides interactive tools for measurements, annotations, and more.

Al Results Visualization, Display segmentation and arkup of Al results directly in the viewer Seamlessly interface with PACS for efficient workflow.

DICOM Router

Advanced image management and diagnostic support. Store and Retrieve medical Images, Share DICOM Image and Provide tools for highquality image viewing and analysis. Ensure Secure Image Transmission leveraging edge computing, TLS encryption, and site-to-site VPN to protect image data during transmission.

Ensure FHIR/HL7 and HIPAA compliance for secure data handling and interoperability Our DICOM router seamlessly generates MWL lists from diverse sources like HIS, RIS, and databases, optimizing study assignment. It also supports both traditional DICOM protocol and the newer DICOM web standard, ensuring versatile connectivity in medical imaging.

AI-Driven Medical Imaging Solutions

Enhance diagnostic accuracy and speed with Al-driven medical imaging. Al Radiology Study Assignment, Leverage Al to assign radiology studies efficiently. Al Radiology Report Generation, Use advanced Al to generate comprehensive radiology reports. Disease Prediction, Employ Al to analyze medical images and predict diseases early.

Clinical Research and Trials

Al can streamline the process of clinical trials, from patient recruitment to data analysis, speeding up research, and innovation.

Personalized Treatment and Patient Engagement

Deliver customized healthcare solutions and improve patient involvement. Analyze genetic, clinical, and lifestyle data for treatment plans. Recommend therapies based on patient profiles. Use Al-powered tools to monitor patient health and adjust treatments. Provide patients with personalized health insights and Send reminders for medications and appointments. Offer customized health education materials

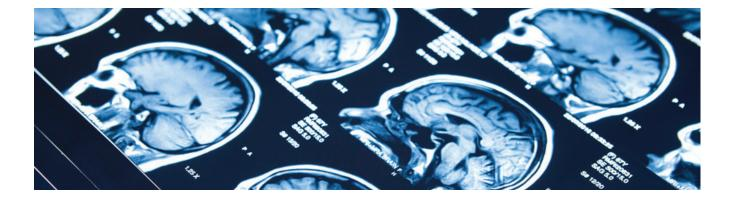
Public Health Surveillance

Al can monitor and analyze public health data to detect outbreaks and support pandemic response.

Optimized Resource Allocation and Telemedicine

Streamline hospital operations and expand healthcare access through telemedicine.

- Optimize staff schedules.
- Manage hospital bed allocation efficiently.
- Optimize medical equipment use.
- Provide consultations via telemedicine platforms.
- Monitor chronic conditions remotely.
- Support patients with Al-driven virtual health assistants.



Case Study: Healthcare

Activate: Smart Decision Support





Enhance Radiology Screening Processes leveraging deep learning technology

CHALLENGES

Significantly improves interpretation times of scans. i.e Improves Patient Healthcare.



KEY BENEFITS

One product to manage and maintain patient scans (intake, billing, scanning & reporting).

of medical terms used by specialists in the reports and making them machine readable to interpret and predict future scans. Training Using and Machine accuracy of Learning t interpret Learning medical models to imaging match findings to human help reduc accuracy to physicians read diologists Radiology interpretat and CT times and Scans of the human accuracy.

Using Machine Learning to interpret medical imaging findings to help reduce physicians/ra diologists interpretation times and accuracy. Het for the product environment for processing and modeling. (i.e Getting the OEM/Medical imaging hardware systems to integrate with the cloud based Digital product).



Accuracy and predictions closer to a medical SME.

Accelerates and supports decision making of medical scans.



Services Employed: Data Engineering and Data Quality, Data Visualization, Data Science/Machine learning



Finance



In the highly intricate and competitive world of finance, the integration of Artificial Intelligence (Al), Data Organization, and Integration stands as a beacon of innovation and efficiency. Financial organizations, whether they operate in banking, investment, insurance, or any other facet of the financial ecosystem, are confronted with an ever-expanding array of challenges and opportunities.

These include an increasingly globalized market, fluctuating economic conditions, multifaceted regulatory landscapes, customer demands for personalized services, and the ever-present need to maintain trust, security, and integrity. It enables financial organizations to parse through vast quantities of data, extract meaningful insights, make real-time decisions, and create tailored offerings. This synergy of technology heralds a new era in financial services, marked by personalization, optimization, resilience, and growth. Here's an exploration of what AI, Data Organization, and Integration can specifically achieve within financial organizations:

Risk Management

Al can analyze market trends and various risk factors to assist in investment decisions and risk mitigation.

Fraud Detection and Prevention

Al algorithms can detect unusual patterns and flag potentially fraudulent activities, enhancing security.

Customer Service Automation

Al-powered chatbots and virtual assistants can provide 24/7 customer support, answering queries and handling basic transactions.

Personalized Marketing and Sales

Al can help in creating personalized marketing strategies and product recommendations based on individual customer behaviors and preferences.



Regulatory Compliance and Reporting

Automated systems can ensure that all transactions and operations comply with relevant laws and regulations, and facilitate streamlined reporting.

Case Study: Finance

Elevate Modernization & Digital Enablement



Services Employed: Business Process Automation

Case Study: Finance

Elevate Modernization & Digital Enablement



Services Employed: Business Process Automation

Appendix 1

Data/BI Strategy

Aligning data management and analytics to business goals; utilizing Business Intelligence to drive informed decision-making.

Data Quality & Governance

Ensuring accuracy and reliability in data; establishing policies for consistent data handling and compliance.

Data Warehousing

Storing extensive collections of structured data in a centralized repository, utilizing advanced querying and analysis tools for efficient data retrieval and examination.

Data Engineering

Designing and constructing data architectures; transforming and preparing data for analytical or operational uses.

IoT Data Integration

Collecting and analyzing data from Internet of Things devices; enabling real-time insights and automation.

Enterprise Information Management

Managing an organization's data and content across its lifecycle; ensuring accessibility, consistency, and security.

Data Science/Machine Learning

Utilizing algorithms to analyze data and make predictions or decisions; employing machine learning to uncover insights.

Computer Vision

Enabling computers to interpret and make decisions based on visual information; used in image recognition, processing, and automation.

Data Visualization

Representing data in graphical form; using visual elements to help people understand trends, outliers, and patterns.

Business Intelligence

Leveraging software and services to transform data into actionable insights; informing business strategy and decision-making.

Deep Learning

Utilizing neural networks to mimic human brain function; applied in areas like speech recognition and image analysis.

Natural Language Processing

Enabling computers to understand, interpret, and generate human language; powering chatbots, translation, and sentiment analysis.

Digital Strategy through AI

Implementing artificial intelligence to enhance digital capabilities; driving innovation, efficiency, and customer experience.

Product Development Leveraging Generative AI

Using AI to create new product designs and solutions; enabling rapid innovation and customization.

Data Integrators & Accelerators

Streamlining data ingestion, transformation, and integration; enhancing data flow and accessibility.

Data Platform Migration to Cloud

Transitioning data platforms to cloud environments; enhancing scalability, flexibility, and cost-effectiveness.

Business Process Automation with AI, RPA, and Generative Techniques

Automating routine business processes using AI, Robotic Process Automation, and generative methods; increasing efficiency and accuracy.

Support Services

Rapid and precise technical support to ensure uninterrupted system functionality, addressing challenges with minimal downtime.

Maintenance

Strategic maintenance protocols to optimize system performance, applying regular updates and patches to preempt potential disruptions.

Monitoring

Advanced monitoring solutions offering real-time surveillance of IT infrastructure, detecting and mitigating issues before they escalate.

Project Management

Comprehensive project management to ensure on-schedule, on-budget execution, fully aligned with organizational IT objectives.

Continuous Improvement

Systematic process enhancement and optimization to sustain operational efficiency and drive technological innovation.

Partner Affiliation

Strategic alliances with top-tier industry partners to extend technical capabilities and catalyze innovation-driven growth.

info@thoughtswinsystems.com

Canada, British Columbia: Unit 204, 9900 King George Blvd, Surrey, BC V3T 0K9 Canada, Alberta: Bankers Hall West, 888 3rd Street SW, Suite 3000, Calgary, Alberta T2P 5C5 USA, Texas: Suite 220, 8990 Kirby Drive, Houston 77054

India: Office Number 904, Mall of Jaipur, Gandhi Path, Vaishali Nagar, Jaipur, Rajasthan.